2023 – 2024 Annual Budget Forsyth County, North Carolina

BOARD OF COUNTY COMMISSIONERS



Don Martin, Chairman Tobaccoville, N.C.

Gloria Whisenhunt, Vice Chair Winston-Salem, N.C.

Dan Besse Winston-Salem, N.C.

Richard Linville Kernersville, N.C. Tonya D. McDaniel
Winston-Salem, N.C.

David Plyler Kernersville, N.C. Malishai Woodbury Winston-Salem, N.C.

COUNTY OFFICIALS:

J. Dudley Watts, Jr., County Manager Damon Sanders-Pratt, Deputy County Manager Shontell Robinson, Deputy County Manager Ashleigh B. Matthews, Clerk to Board Terri M. Goodman, Chief Financial Officer Bobby F. Kimbrough, Jr., Sheriff Lynne Johnson, Register of Deeds B. Gordon Watkins, III, County Attorney Kyle W. Wolf, Director
Christopher S. Ong, Senior Analyst
Casey A. Balser, Analyst
Kimberly A. Busse, Analyst
Will H. Fulbright, Analyst
Michala S. Westbrook, Analyst
leisha L. Carter, ARPA Administrator

G.F.O.A. DISTINGUISHED BUDGET PRESENTATION AWARD

The Government Finance Officers Association of the United States and Canada (GFOA) presented an Award for Distinguished Budget Presentation to Forsyth County for its annual budget for the fiscal year beginning July 1, 2022.

In order to receive this award, a governmental unit must publish a budget document that meets program criteria as a policy document, as an operating guide, as a financial plan, and as a communications device.

The award is valid for a period of one year only. We believe our current budget continues to conform to program requirements, and we are submitting it to GFOA to determine its eligibility for another award.

This award, along with the Certificate of Achievement for Excellence in Financial Reporting (CAFR), helps Forsyth County present a quality image to bond rating agencies and their outside organizations.



GOVERNMENT FINANCE OFFICERS ASSOCIATION

Distinguished Budget Presentation Award

PRESENTED TO

Forsyth County North Carolina

For the Fiscal Year Beginning

July 01, 2022

Executive Director

Christopher P. Morrill

Table of Contents

READER'S GUIDE

GLOSSARY

BUDGET PREPARATION CALENDAR

BUDGET PROCESS

MANAGER'S MESSAGE

POLICIES AND GOALS	<u>1</u>
MISSION STATEMENT	2
VISION STATEMENT	3
OPERATING POLICES & GOALS	4
FINANCIAL POLICIES AND GOALS	5
FUND BALANCE POLICY	5
REVENUE SPENDING POLICY	6
BASIS OF BUDGETING AND BUDGETARY AMENDMENTS	8
DEBT MANAGEMENT POLICY	9
BALANCED BUDGET POLICY	9
FINANCIAL	11
Overview of Changes in Revenues, Expenditures, & County Dollars	12
SUMMARY OF FY19-20 BUDGET CHANGES	
REVENUE CHANGES	
Expenditure Changes	
FUTURE BUDGET PROJECTIONS	40
ASSUMPTIONS FOR FUTURE BUDGET PROJECTIONS	43
SUMMARY OF ANNUALLY BUDGETED FUNDS	47
STATEMENT OF CHANGES – ALL FUNDS	48
STATEMENT OF CHANGES – GENERAL FUND	49
STATEMENT OF CHANGES – LAW ENFORCEMENT EQUITABLE DISTRIBUTION FUND	52
STATEMENT OF CHANGES – SPECIAL FIRE TAX DISTRICTS	53
STATEMENT OF CHANGES – MOSER BEQUEST FOR THE ELDERLY FUND	54
STATEMENT OF CHANGES – EMERGENCY TELEPHONE SYSTEM FUND	55
GENERAL FUND REVENUE SOURCES & EXPENDITURE USES	56
GENERAL FUND EXPENDITURE BY OBJECT LEVEL 1/DEPARTMENT	57
GENERAL FUND REVENUE BY OBJECT LEVEL 1/DEPARTMENT	64
GENERAL FUND	67
ORGANIZATIONAL CHART	68
PERSONNEL POSITIONS BY SERVICE AREA	69
Public Safety	73
Animal Shelter	74
EMERGENCY MANAGEMENT	76
Interagency Communications	78

Table of Contents

SHERIFF'S OFFICE	80		
EMERGENCY SERVICES	84		
FAMILY JUSTICE CENTER	90		
ENVIRONMENTAL MANAGEMENT	93		
Environmental Assistance & Protection	94		
Inspections	96		
HEALTH SERVICES	99		
BEHAVIORAL HEALTH SERVICES	100		
Public Health	102		
SOCIAL SERVICES	105		
Health and Human Services	106		
DEPARTMENT OF SOCIAL SERVICES	108		
AGING SERVICES	112		
Youth Services	114		
EDUCATION	116		
N.C. COOPERATIVE EXTENSION SERVICE	117		
FORSYTH TECHNICAL COMMUNITY COLLEGE	119		
WINSTON-SALEM/FORSYTH COUNTY SCHOOLS	121		
CULTURE & RECREATION	124		
FORSYTH COUNTY PUBLIC LIBRARIES	125		
PARKS	127		
COMMUNITY & ECONOMIC DEVELOPMENT	130		
COMMUNITY AND ECONOMIC DEVELOPMENT	134		
CITY/COUNTY PLANNING & DEVELOPMENT	135		
AIRPORT	136		
ADMINISTRATION & SUPPORT	139		
BUDGET & MANAGEMENT	140		
MIS	142		
FINANCE	144		
GENERAL SERVICES	146		
Human Resources	150		
Purchasing	152		
MapForsyth	154		
ATTORNEY COUNTY CONTROL OF A MANAGED	156		
COUNTY COMMISSIONERS & MANAGER	158		
COMMUNICATIONS CENTERAL COMPRISED.	160		
GENERAL GOVERNMENT BOARD OF ELECTIONS	161 162		
REGISTER OF DEEDS	164		
TAX ADMINISTRATION	166		
Non-Departmental	168		
SPECIAL APPROPRIATIONS	170		
DEBT SERVICE	172		
DEDI SERVICE	1/2		
COPPOINT DEVENUE FUNDS	476		
SPECIAL REVENUE FUNDS	<u>176</u>		
Carana Barana Franco Orania	176		
SPECIAL REVENUE FUNDS OVERVIEW			
PANDEMIC RESPONSE SPECIAL REVENUE FUND			
EMERGENCY TELEPHONE SYSTEM SPECIAL REVENUE FUND			
LAW ENFORCEMENT EQUITABLE DISTRIBUTION FUND			
MOSER BEQUEST FOR CARE OF THE ELDERLY FUND			
NC OPIOID SETTLEMENT FUND	185 187		
STATE PUBLIC SCHOOL BUILDING CAPITAL FUND SPECIAL FIRE TAX DISTRICT FUND			
SPECIAL FIRE TAX DISTRICT FUND	188		

Table of Contents

CAPITAL PROJECT ORDINANCES	190
CAPITAL PROJECTS ORDINANCES OVERVIEW	190
2011 LIBRARY BOND CPO	191
2016 KALEIDEUM MUSEUM CPO	192
2016 SCHOOLS CPO	193
2016 FTCC CPO	194
2016 PARKS FACILITIES CPO	195
2017 COURT FACILITIES BONDS CPO	196
2017 TANGLEWOOD BUSINESS PARK CPO	197
2018 WS/FC Schools Capital Maintenance 2/3rds Bonds CPO	198
2018 FTCC CAPITAL MAINTENANCE 2/3RDS BONDS CPO	199
2018 SMITH REYNOLDS AIRPORT CPO	200
2019 PAY-Go CPO	201
2020 2/3RDS BONDS CPO	202
2020 WS/FC Schools Capital Maintenance 2/3rds Bonds CPO	203
2020 FTCC CAPITAL MAINTENANCE 2/3RDS BONDS CPO	204
2020 RADIO SYSTEM UPGRADE	205
2020 PAY-GO CPO	206
2020 MOTIVE EQUIPMENT REPLACEMENT CPO	207
2021 PAY-GO CPO	208
2022 BELEWS LAKE PARK CPO	209
2022 PAY-GO CPO	210
CARITAL IMPROVEMENT DIANI TO READDED	
CAPITAL IMPROVEMENT PLAN – TO BE ADDED	
POLICIES & FINANCIAL STRATEGIES	
FINANCING OPTIONS	
PROPOSED PLAN	
SUMMARY OF ALL PROJECTS CONSIDERED	
SUMMARY OF PROJECTS CONSIDERED BUT NOT INCLUDED	
PROPOSED FUTURE PROJECTS	
NET ANNUAL COUNTY DOLLAR REQUIREMENTS	
Individual Project Analysis	
APPENDICES	<u> 221</u>
A Brief History of Forsyth County	222
COUNTY OWNED/LEASED FACILITIES	223
PRINCIPAL TAXPAYERS	225
PRINCIPAL EMPLOYERS	226
RATIOS OF OUTSTANDING DEBT BY TYPE	227
DIRECT & OVERLAPPING GOVERNMENTAL ACTIVITIES DEBT	228
PRIVILEGE LICENSES	229
ALTERNATE SERVICE LEVEL OVERVIEW	231
ALTERNATE SERVICE LEVEL OVERVIEW ALTERNATE SERVICE LEVEL REQUESTS	264
FEE SCHEDULE	304
MAP OF FORSYTH COUNTY, NC	322
The Constitution of the Co	JLL

READER'S GUIDE

The Annual Budget Document for Forsyth County is grouped into ten sections, each with a specific theme and purpose. Taken together they comprise a document designed to meet the information needs of all users - from the casual reader to those appraising the financial stability of the County. This Reader's Guide includes a glossary of terms and acronyms used throughout the document.

Manager's Message

The Manager's message describes the objectives for the County based on priorities previously agreed upon by the Board of Commissioners. It covers important issues such as tax rate, budget issues and objectives, changes to the budget, changes in services, fund balance, personnel, schools, and other operating improvements and capital improvements when they are incorporated into the annual budget. Also included are future considerations for issues to be addressed in subsequent budget years.

Policies and Goals

In this section the reader will find the following:

- Policies, Goals and Basis for Future General Fund Budget Projections
- Summary Sheet and Detailed Data for Future General Fund Budget Projections
- County's Mission Statement
- Information on County Government in North Carolina
- County's Vision Statement
- Overall County Goals
- Guiding Principles of WeCare
- Operating Policies and Goals
- Financial Policies and Goals
- Fund Balance Definition
- Basis of Budgeting and Budgetary Amendments
- Debt Management Policies
- Balanced Budget Definition

Financial Section

This section starts with an Overview of Changes in Revenues, Expenditures, and County Dollars for the new fiscal year that focuses primarily on the General Fund. After the overview of changes, readers will find a Summary of Annually Budgeted Funds, followed by a combined summary of all funds. In addition to the General Fund, the County has four annually budgeted special revenue funds.

The Summary of Annually Budgeted Funds provides summary totals for expenditures, revenues and fund balances appropriated for the upcoming budget year. The combined summary of all funds shows revenues by source, expenditures by service area and total commitments and fund balances. This summary sheet is followed by separate sheets for each fund in the same format as the summary.

The next section begins with a one-page summary of revenue sources and expenditure uses. It is followed by descriptions of revenue sources that show history, trends, and projections for the upcoming fiscal year. This is followed by descriptions and trends for expenditure uses.

In order to ensure a consistent format, and to provide a crosswalk between revenues and expenditures, the following reports are also included in this section:

- 1. General Fund expenditures and revenues by Service Area/Department
- 2. General Fund expenditures and revenues by Object Level 1/Department

READER'S GUIDE

General Fund

An organization chart shows the relationships between the Board of Commissioners, other related Boards, the County Manager and operating departments in the General Fund.

Data on personnel positions by service area follows trends in staffing from Prior Year Actual through the Adopted Budget for the new fiscal year.

Summary sheets are included at the beginning of each service area (for example, Public Safety) that show the relative costs for the function compared to the total budget. Overall goals and objectives for the service area are also shown. Service area organization charts and personnel position data are also shown in the summaries.

Sheets are then provided for each County department and joint City-County department. There are separate sheets for thirty-one County departments and four joint City-County departments administered by the City of Winston-Salem (Emergency Management, Inspections, Planning, and Purchasing). The sheets for each department include: a mission statement, budget highlights, performance and workload measures, a program summary, expenditure and revenue data and (with the exception of joint City-County departments) trends for budgeted positions from Prior Year Actual through Adopted.

Special Revenue Funds

The Emergency Telephone System Special Revenue Fund is used to account for the sixty-five cents per month E911 surcharge. The funds are to be used exclusively for costs associated with the Emergency Telephone System.

The **Law Enforcement Equitable Distribution Fund** is used to provide funds from drug seizure revenue for the eradication of drug trafficking in Forsyth County. These monies are to be used exclusively for equipment, personnel, and training as designated by the Sheriff in accordance with Federal law.

One of the County's multi-year special revenue funds is school-related. The sheets for these funds show the projected flow of state and county funds for these projects. The County's match for the **State Public School Building Capital Fund** comes from bond funds and ADM funds rather than the General Fund.

The **Housing GPOs** include transfers from the General Fund for local matching funds, plus expenditures and revenues from various grant-funded housing programs.

The **Special Fire Tax District Fund** is used to account for property tax collections and other revenue sources for distribution to the County's twenty-two fire tax districts and two service districts as well as the County Overlay District. Information is included for each district on the appropriation, fund balance, and tax rate for the current year; the requested and recommended tax rate; and the tax rate revenue, fund balance appropriation, and total appropriation for the new fiscal year.

The **O. Moser Special Revenue Fund** was provided from the estate of Odis Moser to provide assistance and special requests from the elderly population of Forsyth County.

Capital Project Ordinances

These are described in detail, showing all revenue sources, the original and current budgets and projected activity for the current year, upcoming year and further into the future. This section concludes the currently established funds in our document. The next section describes projects that are in the planning stages.

READER'S GUIDE

Capital Improvements Plan

This section describes projects that are in the <u>planning</u> stage. The Capital Improvements Plan is the result of an ongoing process by County officials to assess the need for major capital expenditures, assess the feasibility of funding these projects, and establish an orderly plan for implementation. Operating expenses for the General Fund are also shown by project and year on the Annual General Fund Requirements by project and Annual General Fund Requirements by Department sheets.

Projects are distributed through the multi-year plan based on need, and in keeping with the County's debt-ceiling policy. As mentioned above, this section describes projects that are in the **planning** stages while the previous sections describe **established** funds.

Appendices

Historic, financial, demographic and statistical information is included in this section to allow the reader to become more familiar with the assets of Forsyth County. Glossary and Acronyms are included at the end of the Reader's Guide.

Budget Ordinance

The adopted budget ordinance for the County includes revenue and expenditure information for the General Fund, and the four annually-budgeted special revenue funds. The ordinance also delineates the authority of the County Manager and Clerk to the Board to enter into certain agreements and perform other specific functions related to the annual budget.

The Ordinance establishes the ad valorem tax levy and license tax levies. Other provisions cover restrictions on contingency funds, compensation/allowances of the County Commissioners, and concerns/restrictions related to Contingency and grantee agencies.

BUDGET PREPARATION CALENDAR FY 23-24

November

- Budget and Management Department prepares budget guidelines and preparation package.
- Schedule for budget preparation process approved by Manager.

December

♦ Budget and Management Department distributes Budget Preparation Package to departments.

January

- New position requests and other requests for additional resources submitted from departments.
- ♦ Budget and Management and Finance Departments prepare County Mid-Year Report on the first six months of operation (expenditures, revenues and projects) and projections for year-end.
- ♦ Capital Improvements Program prepared for Winter Work Session with Board of County Commissioners.

February

- ♦ Current Year Estimates (thru 6/30) and Budget Requests (Continuation and Alternate Service Level) submitted from departments.
- Winter Work Session for County Commissioners, County Manager, and Management staff.

March-April

- Staff reviews budget estimates and requests from departments and prepares work papers.
- Current year estimates and preliminary request totals to County Manager from Budget and Management Department.
- County Manager's meetings with Budget staff and departments regarding budget requests.

April/May

- ♦ Winston-Salem/Forsyth County Schools and Forsyth Technical Community College's presentations of budget requests to Board of County Commissioners.
- County Manager and Budget staff finalize preliminary budget document.

May

Preliminary budget document presented to Board of Commissioners by County Manager.

<u>June</u>

- Public Hearing on proposed budget.
- Board of Commissioners holds work sessions on budget proposals.
- ♦ Budget Ordinance adopted by Board of County Commissioners.
- ♦ Adopted Budget Ordinance finalized, printed and distributed.

<u>July</u>

- New fiscal year begins.
- Budget implementation.

THE BUDGET PROCESS

November/December

The Budget and Management Department prepares budget guidelines and the preparation package that is sent to the departments. The packages are sent to the departments in December and include:

- 1. Cover letter describing the fiscal climate, priorities, major funding issues and budget guidelines for the coming year;
- 2. Percentage changes for utility and telephone costs;
- 3. Longevity and Fringe Benefit information;
- 4. Vehicle mileage rates;
- 5. Schedule showing the dates by which the estimated and requested figures are to be entered into the budget system;
- 6. Space costs for Hall of Justice and Forsyth County Government Center.

<u>January</u>

Departments prepare their requests for new positions and other additional resources and submit these requests to the Budget and Management Department. The Position Classification Distribution (PCD) report is sent to the departments and is updated to show any changes in the distribution of salaries among the department's cost centers. Requested new positions are given position control numbers (PCN) and are added to the requested version of the Position Classification Distribution report, only if they will be a part of the Continuation budget.

Budget and Management staff reviews the requests from their assigned departments, asks for additional information as needed, and begins the preliminary recommendation process. Staff frequently does statistical analysis independent of the departments to clarify the need for the additional resources.

The Budget System is updated to show the six month's amended budget, and six month's actual to date figures. The departments order reports with the updated figures and begin the process of entering their estimates into the Budget system.

The Capital Improvements Program is prepared for the Winter Work Session with the Board of County Commissioners. Forms are requested from the departments for major improvements/additions to their facilities or equipment. These requests are discussed by management staff, and if approved, are put in priority order. The projects are then included in the Capital Improvements Plan by year, along with anticipated operating costs and potential debt service implications, if applicable.

February - March

Current Year Estimates (through 6/30) and Budget Requests (Continuation and Alternate Service Level) are entered into the Budget system by the departments. Supplemental data detailing descriptions and amounts for each Object Level 3 are submitted to the Budget and Management Department.

The Winter Work Session is held with the County Commissioners, County Manager and management staff. Expenditure and revenue projections and the Capital Improvements Plan are presented for consideration by the Board. Major factors driving the budget are discussed. The Commissioners provide feedback and direction to the County Manager and Staff related to the Board's priorities and preferences for the upcoming budget.

The Budget and Management staff checks the estimates provided by their assigned departments and makes adjustments as needed. Staff enters estimates and requests for Non-Departmental, Special Appropriations, Debt Service, Youth Services, Aging Services, Behavioral Health Services, Medical Examiner, Court Services, joint County/City departments and other outside agencies. Staff also enters salary and fringe benefit figures for each cost center using data from the updated Position Classification Distribution report and the fringe benefit ratios calculated in December.

THE BUDGET PROCESS

Budget requests are discussed with the departments, and Budget staff begins to formulate and enter preliminary recommendations into the Budget System.

Community agencies submit application for county funding. These are due by the end of January.

March/April

Budget and Management staff completes preliminary recommendations for their assigned departments. Document sheets, an explanation of issues and selected reports and back up material are sent to the County Manager, the Deputy County Manager assigned to the affected department, the Budget Director and the Department Manager in preparation for scheduled budget meetings. Meetings are then held with the County Manager, Deputy County Manager, the Department Manager and key staff, the Budget Director and the Budget Analyst responsible for the given department's preliminary budget recommendations. Issues are discussed and changes made by the County Manager are entered into the system by Budget Staff.

April/May

Winston-Salem/Forsyth County Schools and Forsyth Technical Community College make their budget presentations to the Board of County Commissioners. Detail is provided on their requested funding levels and programs and both respond to questions from the Commissioners on any issues that need clarification.

Final decisions are made for the Continuation Recommended budget and the Manager makes recommendations regarding Alternate Service Level requests. Revenue sources and expenditures are rechecked for accuracy. The recommended tax rate is calculated for the upcoming year. The budget is balanced. Pages for the document are updated through the Continuation Recommend column. Sheets with supporting data are finalized and the Preliminary document is sent to the Print Shop.

May

The Preliminary and Alternate Service Level Documents are formally presented to the Board of Commissioners at their regularly scheduled Thursday afternoon Briefing. The County Manager highlights the Recommended Budget and responds to questions by the Commissioners. Budget Staff attends this meeting to provide backup information if necessary.

A notice for the Public Hearing on the Recommended Budget is printed in local newspapers showing the date, time and location for the meeting.

The Preliminary Budget and Alternate Service Level Documents are placed on the County's website for the public and departments. All Library locations will have access to online or print versions of the document for public viewing.

A Public Hearing is held on a Monday (or Tuesday if a holiday) at a specially scheduled meeting of the County Commissioners for public comment on the upcoming budget. Agencies and individuals express their concerns on issues related to the budget. The Commissioners do not respond to questions or debate the issues at this meeting, but listen to the input provided by the community. The Commissioners continue this meeting to the following Thursday in order to adopt the budget.

Workshops are held with the County Commissioners, County Manager, Management Staff, and Budget Staff to discuss the recommended budget. These workshops are on the Tuesday and Wednesday (or Wednesday/Thursday morning if the Memorial Day holiday disrupts the schedule) following the Public Hearing. The Commissioners make their desired adjustments and these changes are entered into the budget system. A new tax rate is calculated and the adopted budget is balanced. A Budget Ordinance is prepared for adoption by the Commissioners at their continued meeting.

June

The adopted Budget Document is finalized, printed, and distributed.

ABC Funds

County share of "profits" received from the local Alcoholic Beverage Control Commission.

Ad Valorem Tax

A tax levied on the assessed value of real estate or personal property also known as the "property tax"

Accounts

County expenditure accounts listed on departmental sheets:

Salaries & Wages

(FT, PT and temporary salaries; overtime; longevity; general adjustments; step adjustments, reclassifications)

Employee Benefits

(life/health/dental insurance; retirement; FICA; separation allowance contribution, employer share of 401K and deferred compensation; unemployment; retiree hospitalization; LEO separation allowance)

Professional Fees

(medical fees; autopsies; laboratory fees; physical, speech & occupational therapist fees; legal, audit and engineering fees; security service & veterinary fees; temporary help-outside agency fees)

Maintenance Service

(elevator maintenance; janitorial, linen/laundry and exterminating service; solid waste disposal; equipment and auto repair; software and communication equipment maintenance)

Rent

(space, equipment, auto and software rental)

Utility Services

(water and sewer)

Construction Services

(contracted buildings and building improvements)

Communications

(telephone and teleprocessing; communication circuits)

Travel

(training & conference; registration & course fees; required travel; personal mileage and parking)

Other Purchased Services

(contract printing; collection costs and book processing; ordinance codification; food services; software licensing fees food stamp and bank service charges; inmate housing; towing charges; advertising; client transportation)

General Supplies

(miscellaneous office supplies; postage; small equipment; janitorial supplies; construction supplies; uniforms; books and subscriptions)

Energy

(electricity; fuel oil; natural gas; gasoline)

Operating Supplies

(auto repair parts; tires; library books and periodicals; audio-visual, software, medical and microfilm supplies)

Inventory Purchases

(merchandise for resale and pharmacy inventory)

Support & Assistance

(public assistance such as Food & Nutrition Services; Work First Assistance; aid to the blind; family planning medical services; adoption assistance payments; emergency assistance; food stamp refunds; court ordered payments; pauper burials; special service expense; JOBS training, support, work-related expense & transportation; foster care payments; special service expense; adult day care; Work First transportation and vendor payments; KBR Trust & Title XX vendor payments; crisis intervention energy assistance

Other General & Administration

(memberships & dues; refunds & releases; informants pay; survivor benefits; legal and costs; rewards and incentives; tuition reimbursement; housing acquisition, construction, deferred payment loans & rehabilitation costs; assessments and property tax; document recording costs; interlibrary loan costs; non-employee expense reimbursements; deferred payment loans; fines & penalties; LSCA, Kiger Fund, Chatham Fund & special gift budget-only accounts)

Vehicles

(trucks & autos; emergency vehicles; motive equipment)

Accounts (Contd.)

Equipment

(equipment and computer software)

Acronyms

ABC - Alcoholic Beverage Control

ACA - Affordable Care Act

ACE - Adult Continuing Education

ADA - Americans with Disabilities Act

ADM - Average Daily Membership

AHEC-NC - Area Health Education Center-North Carolina

AIDS - Acquired Immune Deficiency Syndrome

AOC - Administrative Office of the Courts

ARCA - Addiction Recovery Care Association

ARPA - American Rescue Plan Act

AVL - Automated Vehicle Locator

BABs- Build America Bonds

BCCCP - Breast & Cervical Cancer Control Program

BOCC - Board of County Commissioners

CAD - Computer Aided Dispatch

CANVAS - Community Animal Nuisance Viable Abatement Services

CBA - Community Based Alternatives

CCDF - Child Care Development Fund

CDBG - Community Development Block Grant

CDC - Center for Disease Control

CFR - Crash/Fire/Rescue

CHDLP - Courthouse Debt Leveling Plan

CIP - Capital Improvements Program

COLA - Cost of Living Adjustment

COPS - Certificates of Participation/ or Community Oriented Policing Services

CPI - Consumer Price Index

CPO - Capital Projects Ordinance

CRP - Capital Repair Plan

CPS - Child Protective Services

CRS - Community Rating System

CSHS - Children's Special Health Services

CYO - Current Year Original

DA - District Attorney

DEA - Drug Enforcement Agency

DENR - Department of Environment & Natural Resources

DOJ - Department of Justice

DOT - Department of Transportation

DP - Data Processing

DSS - Department of Social Services

EAP - Environmental Assistance and Protection

EDLP - Education Debt Leveling Plan

EDTAP - Elderly and Disabled Transportation Assistance Program

EMS - Emergency Medical Services

EMT - Emergency Medical Technician

EPA - Environmental Protection Act

ERAP - Emergency Rental Assistance Program

ERP - Enterprise Resource Planning

ESC - Employment Security Commission

FAIR - Feline Assistance Initiatives Response

Acronyms (Contd.)

FAMIS - Financial and Management Information System

FDIC - Federal Deposit Insurance Corporation

FLSA - Fair Labor Standards Act

FT - Full time

FTCC - Forsyth Technical Community College

FY - Fiscal Year

GCC - Governor's Crime Commission

GFOA - Government Finance Officers Association

GHSP - Governor's Highway Safety Program

GIS - Geographic Information System

GPO - Grant Projects Ordinance

GS - General Statute

HAVA - Help America Vote Act

HAZMAT - Hazardous Material

HCCBG - Home and Community Care Block Grant

HCFA - Health Care Financing Agency

HOJ - Hall of Justice

HUD - Housing and Urban Development

HVAC - Heating, Ventilating and Air Conditioning

IDA - Individual Development Account

INS - Immigration & Naturalization Services

IV-D - Child Support

IV-E - Public Assistance Eligible

JAG - Justice Assistance Grant

JCP - Juvenile Crime Prevention

K - Thousand

KBR - Kate Bitting Reynolds Foundation

KVL - Kernersville

LDLP - Library Debt Leveling Plan

LEAF - Let's End Animal Fighting

LEDC - Law Enforcement Detention Center

LEED - Law Enforcement Equitable Distribution Fund

LIEAP - Low Income Energy Assistance Program

LLEBG - Local Law Enforcement Block Grant

LSCA - Library Services Construction Act

LSTA - Library Services Technology Act

LT - Long Term

M/WBE - Minority/Women Based Enterprises

MIS - Management Information Services

MOE – Maintenance of Effort

NACO - National Association of Counties

NC - North Carolina

NC A&T - North Carolina Agriculture & Technical State University

NC DOT W/F - North Carolina Department of Transportation Work First

NCACC - North Carolina Association of County Commissioners

NCEM WMD - North Carolina Emergency Management Weapons of Mass Destruction

NCGS - North Carolina General Statutes

NCHFA - North Carolina Housing Finance Agency

NCPTS - NCACC Collaborative Property Tax System

NCVTS - North Carolina Vehicle Tax System

NESHAP - National Emission Standards for Hazardous Air Pollution

PART - Piedmont Area Regional Transportation

PTRC - Piedmont Triad Regional Council

OPEB - Other Post Employee Benefits

Acronyms (Contd.)

OSHA - Occupational Safety and Health Administration

OVW - Office of Violence Against Women

PC - Personal Computer

PIDLP - Public Improvement Debt Leveling Plan

PT - Part time

PYA - Prior Year Actual

QSCBs - Qualified School Construction Bonds

ROAP - Rural Operating Assistance Program

RJR - R.J. Reynolds Tobacco Company

SCIF - State Capital Infrastructure Fund

SLFRF - State and Local Fiscal Recovery Funds

SMCP State Misdemeanant Confinement Program

SORT - Special Operations Response Team

SOS - Safe on Seven

SSA - Social Services Administration

STD - Sexually Transmitted Disease

SWCD - Soil and Water Conservation District

T/O - "To outside" as in payments to outside agencies

TANF - Temporary Assistance to Needy Families

TANF/WFFA - Temporary Assistance to Needy Families/Work First Family Assistance

TB - Tuberculosis

TFR - Transfer

UCC - Uniform Commercial Code

USDA - United States Department of Agriculture

WFU - Wake Forest University

WIC - Women, Infants & Children Program

W-S - Winston-Salem

WS/FC - Winston-Salem/Forsyth County

WSSU - Winston-Salem State University

YWCA - Young Women's Christian Association

Budget-Related Terms

Appropriation

The legal authorization made by the Board of County Commissioners to departments and agencies of the County to expend certain funds and incur obligations for specific purposes. The appropriations are set for specific time limits in which fund may be expended.

Assessed Valuation

An estimated value placed upon real and personal property by the County Tax Assessing Office as the basis for levying property taxes.

Arbitrage

The ability to invest proceeds from the sale of tax-exempt securities in high yielding taxable securities which results in interest revenue in excess of interest costs.

Budget Calendar

The schedule of key dates or milestones which the County follows in the preparation and adoption of the budget.

Budget Implementation

Adopted budget is rolled into the financial system so that appropriations are in place for the departments to conduct their operations.

Budget Message

The opening section of the budget document which provides the Board of County Commissioners and the public with a general summary of the most important aspects of the budget, changes from the current and previous fiscal years, and the views and recommendations of the County Manager.

Budget Ordinance

The official enactment by the Board of County Commissioners that makes appropriations and levies taxes for the budget year. The ordinance may be in any form that the Board considers most efficient in enabling it to make the fiscal policy decisions embodied therein, but it shall make appropriations by department, functions, or project and show revenues by major source. The Board shall adopt a budget ordinance no earlier than 10 days after the day the budget is presented to the Board and no later than July 1. (See Interim Budget)

Budget Preparation Package

The set of instructions and forms sent by the Budget & Management Office to the departments & agencies of the County for them to prepare their operating budget requests for the upcoming year.

Capital Improvement Program (CIP)

A plan for capital expenditures to be incurred each year over a fixed period of years that sets forth for each capital project; the total estimated cost, the expected beginning and ending date, the amount to be expended in each year, and the method of financing those expenditures, if appropriate. The Plan also provides for any related increased/decreased General Fund operating expenses which may be incurred as a result of implementing the project.

Capital Assets

Assets with an initial, individual cost of \$20,000 or more for buildings, building improvement and improvements other than buildings; and \$5,000 or more and an estimated useful life of more than three years for all other assets.

Capital Outlay

The cost for acquisition, construction, improvement, replacement, or renovation of land, structures and improvements thereon. (Expenditures to replace parts or otherwise to restore assets to their previously efficient operating condition, are regarded as repairs.) Equipment is physical property, other than land and buildings, having a useful life of more than three years and a cost of \$5,000 or more.

Contingency

A budgetary account set aside for emergencies or unforeseen expenditures.

Cost Sharing Data

Cost Sharing Data is used as a management tool to capture the value of labor, materials and overhead for services that are provided to County departments by other County departments. Examples are grounds maintenance & management information services. These entries do not constitute actual appropriations of funds. Contra Expenses are the negative or offsetting entries that are included in the budget of the department that provides the service. Cost Sharing Expenses are the entries shown in the budgets of the departments that receive the service, and are offset by negative entries in the provider department's budget as described above.

Current Year Estimates

Projected Estimates for amounts to be expended by the end of the fiscal year (June 30) made as of March 30.

Debt Service

The County's obligation to pay the principal, interest, and related fees on the indebtedness of the County for existing bonds, notes, or installment purchases according to a pre-determined payment schedule.

Encumbrance

An amount of money committed and set aside, but not yet expended, for the purchase of a specific good or service.

Fund Balance

The equity (excess of assets over liabilities) in a governmental fund.

General Fund

The fund used to account for all activities of a government except those required to be accounted for in another fund. It is the general operating fund of the County.

Grant

A contribution of assets (usually cash) by one governmental unit or other organization to another. Typically, these contributions are made to local governments from the State and Federal governments or local foundations. Grants are usually made for specified purposes.

Intangible Taxes

Taxes that were levied and collected by the State on certain personal property on behalf of local governments. The proceeds were distributed to the County and all municipalities within the County. Since the tax was repealed, the State payments in lieu of the taxes are shown.

Interfund Transfers

Amounts transferred from one fund to another.

Interim Budget

If the adoption of the budget ordinance is delayed until after July 1, the governing board shall make interim appropriation for the purpose of paying salaries, debt service, and the usual and ordinary expenses of the local government for the interval between the beginning of the budget year and the adoption of the budget ordinance.

Modified Accrual

The County follows the modified accrual basis of accounting for all funds, under which revenues are recorded as the amount becomes susceptible to accrual by becoming measurable and available to pay current period liabilities. Expenditures, other than interest on general long-term obligations and vacation pay are recorded when the liability is incurred, if measurable. Interest on general long-term obligations is recorded when due. In applying the susceptible to accrual concept to intergovernmental revenues, the legal and contractual requirements of the numerous individual programs are used as guidance. There are, however, essentially two types of these revenues. In one, monies must be expended on the specific purpose or project before any amount will be reimbursed to the County; therefore, revenues are recognized based upon the expenditures recorded. In the other, monies are virtually unrestricted as to purpose of expenditure & are usually revocable only for failure to comply with prescribed compliance requirements. These resources are reflected as revenues at the time of receipt or earlier if the susceptible to accrual criteria are met.

Charges for services (other than health-related) and intangibles and sales taxes are recorded as revenues when received in cash because they are generally not measurable until actually received. Interest on investments is recorded as earned since it is both measurable and available.

Occupancy Tax

A percentage tax levied by the Board of Commissioners on certain accommodations, the proceeds of which are appropriated to the Tourism Development Authority.

OPEB - Other Post Employment Benefit

Trust fund that accumulates resources to pay other post-employment benefits for qualified retired County employees, primarily healthcare benefits. Forsyth County budgets \$1.6 million per year to transfer to this fund.

Preliminary Budget

The proposed recommended County budget is submitted by the County Manager to the Board of County Commissioners in late May each year.

Prior Year Encumbrance

Funds budgeted in the current fiscal year for items/services budgeted for and encumbered but not purchased in the previous fiscal year.

Property Tax

Property taxes are levied on both real and personal property according to the property's valuation and the tax rate.

Service Area

The major categories of County government: Public Safety, Environmental Management, Health, Social Services, Education, Community & Economic Development, Administration & Support, and General Government.

Source of Revenue

Revenues are classified according to their source or point of origin.

Special Revenue Fund

Accounts for the proceeds of specific revenue sources (other than expendable trusts or for major capital projects) that are legally restricted to expenditure for specific purposes.

Tax Collection Rate

The percentage of the tax levy that is expected to be collected in a fiscal year. The budgeted collection rate cannot exceed the actual collection rate for the previous year.

Tax Levy

The total amount to be raised by general property taxes for operating and debt service purposes specified in the annual budget ordinance.

Tax Rate

The amount of tax levied for each \$100 of assessed valuation.



May 25, 2023

Forsyth County Board of Commissioners Forsyth County Government Center Winston-Salem, North Carolina

Dear Chairman Martin, Vice Chairwoman Whisenhunt, Commissioner Besse, Commissioner Linville, Commissioner McDaniel, Commissioner Plyler and Commissioner Woodbury:

I am honored to submit the County Manager's recommended budget for the fiscal year beginning July 1, 2023, and ending June 30, 2024, for your consideration as required by N.C.G.S. 159 and the Local Government Budget and Fiscal Control Act.

The recommended budget is balanced and prepared in accordance with the policies and procedures outlined in the Local Government Budget and Fiscal Control Act and will be submitted to the Government Finance Officers Association for peer review. The County has been awarded this honor over 30 consecutive years.

The budget document includes a detailed discussion of all funds – general, special revenue, and capital project funds. Because the general fund accounts for the significant majority of the annual operating costs of this organization, most of the discussion that follows will focus on the general fund. The other funds are special purpose funds that support the governmental services accounted for in the general fund.

As in the past, two major sections comprise the budget. The first, and most comprehensive, section is the continuation budget necessary to provide services at the current level. This section contains both the financial information and narrative descriptions of each program currently funded by the Board.

The second section contains detailed information on 71 Alternate Service Level requests that, if approved, would increase the budget by \$24,619,906. The Alternate Service Levels are "new and different" activities that expand or reduce the current level of service to Forsyth County citizens and taxpayers.

This document also includes strategic workload, performance measures, and capital planning documents as communication tools. We hope it conveys to you as policy makers and to our citizens our commitment to provide critical governmental services effectively and efficiently.

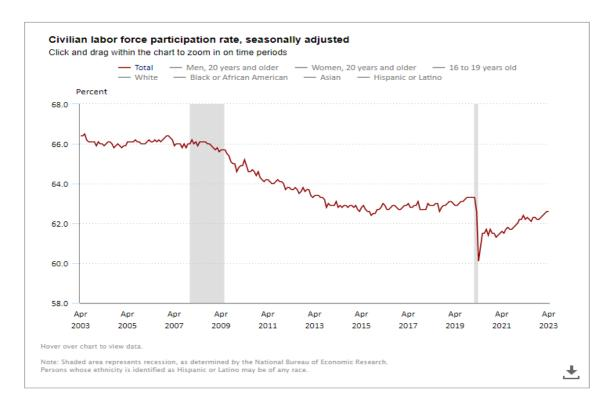
Challenges and Opportunities for Fiscal Year 2023-2024

Last year, I identified some very real challenges facing our community (and frankly the country). These included labor market challenges, supply chain disruptions, inflation, and the risk of recession. This section provides an update on each and what changed – what improved – and what worsened.

Labor Market Challenges

Forsyth County mirrors the national situation and we have seen some improvement statistically. The civilian labor force has improved to 62.6% but remains lower than the pre-pandemic rate of

63.3%. As the graph shows, the labor force has steadily declined for the last 20 years, with an abrupt drop at the beginning of the COVID pandemic.



Both quantitative and qualitative data from the Forsyth County Human Resources Department suggests that applications for many positions have increased and our most significant remaining labor market challenges are for certain difficult-to-fill positions. Despite the increase in applications being received from prospective employees, pressure on compensation systems remains significant as we have full employment and now compete with new work options such as remote work.

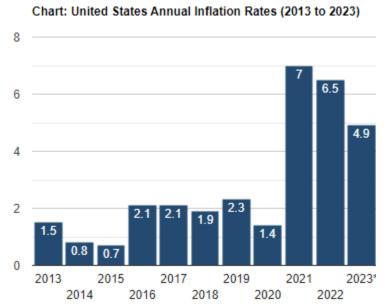
The Manager's Recommended budget for FY 2024 includes funds for performance-based adjustments at a higher level than last year (5% verses 6%) and sets funds aside for pay-plan changes to keep our salary structure competitive.

<u>Supply Chain Disruptions</u> – It is hard to believe that a year ago we were feeling the effects of cargo ships waiting weeks to unload in ports across the US because of labor shortages and capacity issues. A ship that was stuck in the Suez Canal for a week further wrecked the global economy and millions of new vehicles were in parking lots waiting for computer chips.

As an organization we have been successful at procuring most supplies and materials. Part of the strategy has been to rethink what we purchase, when we order it and what level of inventory is optimal given the new challenges. While we have not completely returned to normal and some vendors have chosen to not renew contracts, healthy competition across most sectors and more certainty in sourcing is becoming normal again.

<u>Inflation</u> – As we were finalizing the budget a year ago, we faced inflationary pressures that had not been experienced for decades. The good news is that it has eased due to the interest rate increases that have slowed the economy and improvement across the labor market and supply chain as discussed above.

The chart below shows that while inflation remains historically high, it has moderated consistently over the last three years.



Stephanie Ferguson, Director, Global Employment Policy and Special Initiatives, US Chamber of Commerce

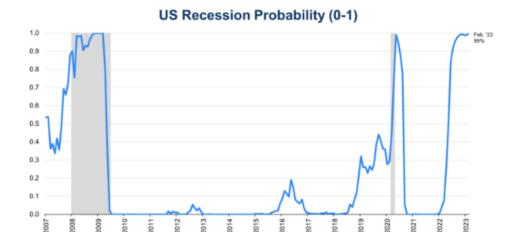
In practice we are dealing with the inflationary pressures by continuing to competitively bid purchases and have seen improvement across most areas. One exception is the purchase of vehicles. Despite improvements with the supply chain in the automotive sector, pressure remains on local government organizations, particularly with specialty vehicles such as law enforcement response vehicles and ambulances. All of the major US manufacturers are discontinuing the police package sedans, forcing local governments to a higher priced SUV-type response unit.

Risk of Recession

So, while we have seen improvement in labor markets, supply chains and inflation, the risk of recession is much greater than we saw last year. The information below is published by the Conference Board, a non-profit whose mission is "to provide insight to executives to help them solve their toughest business issues."

Probability of US Recession Remains Elevated

April 12, 2023 | Charts 📄 in 🎔 📾 🔗 🥖



The most recent recession probability estimates, based on our probability model, remain near 99 percent pointing to the likelihood of a recession in the US within the next 12 months. This is consistent with our view that economic weakness will intensify and spread more widely throughout the US economy over the coming months, leading to a recession starting in mid-2023. While US GDP growth defied expectations in late 2022 and early 2023 data has shown unexpected strength, we continue to forecast that GDP growth to contract for three consecutive quarters starting in Q2 2023. Despite better-than-expected consumer spending recently, the Federal Reserve's interest rate hikes and tightening monetary policy will lead to a recession in 2023.

In the Manager's Recommended budget, the almost certainty of a recession drove decisions to be conservative with the sales tax estimates and other revenues and expenditures, such as building permits, that are impacted greatly by recessionary pressures. The good news is that our local economy remains strong, unemployment remains low, and all this may help with a soft landing, at least locally.

Placing the FY 23-24 Budget In Context

Every budget is unique and is prepared against the backdrop of the economy as outlined in the previous section. Every year offers new considerations that present challenges and opportunities. Decisions about taxation and spending by local towns and counties reflect a combination of federal and state policy but are mostly a response to the challenges and fears of our residents and businesses. This section seeks to put the Forsyth County Manager's recommended budget into context.

Unprecedented One Time Revenues

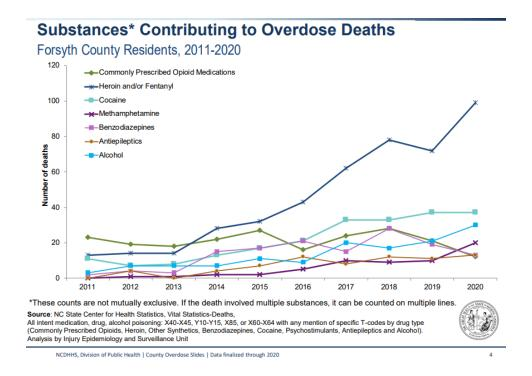
A unique feature of this budget is that there are many initiatives underway that have been funded with one-time revenue that are in addition to the base service level in the continuation budget.

In response to COVID economic impacts, Forsyth County received over \$87 million in federal funding through the CARES Act and American Rescue Plan Act (ARPA). While these funds responded directly to the pandemic, offset revenue loss, and provided premium pay to employees, more than \$44.8 million was invested in unique initiatives designed to assist in the County's recovery and prosperity over the next two years. These efforts spanned every eligible category from affordable housing to small business support. Many of these efforts are innovative and unique with the goal of addressing a community need that was exacerbated by COVID. Clear examples include the Sheriff's Office Juvenile Investigation and Intervention Team (JIIT) and the Cure Violence initiatives.

In placing the manager's recommended budget in context, it is important to realize that these projects are in addition to and supportive of services funded in the annual budget. It is also important to mention that future budgets will likely have pressure on them to include funding to continue some of the most successful ARPA initiatives.

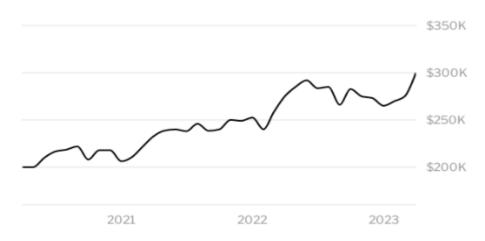
Another significant source of new funding developed as a result of the National Opioid Settlement. Forsyth County will receive over \$20M over 18 years to combat the opioid crisis in our community. The statistics are stark – during the period May 1, 2022 – April 30, 2023, EMS responded to over 1,530 overdose calls and there were 149 deaths in 2021 (Source: NC Opioid and SU Action Plan Data Dashboard). In FY 2024, \$1,336,798 will support treatment and educational programs to respond to the addiction crisis.

Forsyth County has historically funded a portion of the local effort to combat drug use and addiction. This injection of new monies over an extended period will advance these efforts at a time when addiction is at epidemic levels. The chart below shows the most recent data demonstrating that substances are contributing to overdose deaths in Forsyth County at an historic high, despite the national lawsuit and increased awareness of the impact of addictive substances.



<u>Rising Residential Property Values</u> – The real estate market in Forsyth County has experienced rapid and unprecedented price escalation over the last few years. While this has benefitted sellers, it has exacerbated an affordability crisis and creates real challenges, particularly for low-and moderate-income families, many who work in the health, hospitality, and governmental sectors. The chart below shows the median home price acceleration over the last three years.

Forsyth County, NC Median Sale Price



Based on Redfin calculations of home data from MLS and/or public records.

Forsyth County, NC

Tackling the housing crisis is complicated. Some analysts fear that the increase over the last few years reflects irrational exuberance by investors that may result in a sell off and lower prices, mirroring the housing bubble that burst in 2008. According to The County's Tax Administrator John Burgiss, there remains upward pressure on home prices, but the volume of sales (particularly those by hedge fund investors) appears to be slowing. The permitting activity in the City/County Inspections Department suggests that the local market is responding to the supply shortage with increases in permits for single and multi-family residential units. In my opinion this is an area of caution over the next few years as it impacts the local economy.

New "Things"

The Forsyth County Board of Commissioners has strategically invested and leveraged funds from a variety of sources for critical building and systems improvements. Financial impacts from these projects vary, but each of them has the potential to improve the quality of life and the experience that residents have as they interact with County government.

- **Courthouse** A new approximately 240,000 sq. ft. courthouse will be completed and placed in service in the second quarter of FY 2024. Despite being over 40% larger than the current facility, the operational costs are expected to be similar to the current facility which will be declared surplus and eventually sold.
- Belews Lake Park A new 215-acre passive park will operate for approximately half of fiscal year 2024. The operating costs are expected to be modest and will be modeled after other passive parks in the system, such as Horizons Park.
- Two new hangers at Smith Reynolds These two new 20,000 sq. ft. aircraft hangar facilities replace outdated facilities and contribute to airport's operating revenue. The airport is expected to operate without any direct financial impact on the General Fund and is projected to add \$572,269 to reserves for matching of future infrastructure projects.
- **New Museum** Construction is nearing completion of the new Kaleideum museum facility in the heart of downtown Winston-Salem. The new building is anticipated to be less expensive to operate than the two current buildings that comprise the museum's operation. While the operating savings will accrue to the non-profit, the current Kaleideum North facility will be available to be surplused and eventually sold.
- **New Radio System** Forsyth County and the City of Winston-Salem jointly own and operate the 800 Mhz radio system that supports the public safety agencies. The new system will be operational for at least half of the upcoming fiscal year. Since it will be under warranty for three years from the date it goes live, both the County and the City significantly benefit from reduced maintenance costs. The annual impact to the recommended County budget is just over \$400,000.
- New Enterprise Resource Planning System The County is in a multi-year effort to
 modernize the systems that are relied upon to account for and manage resources across
 the organization. This has been a costly and difficult transition, but it was necessary to
 replace the obsolete accounting, budgeting and human resource systems that are so
 important to conducting the daily business of the County. While the accounting and HR
 systems are functioning, other parts of the system will not go live until this fall. The

proposed budget has some efficiencies incorporated in it, but the full benefit of the new system from a cost perspective will not be realized until FY 2025. This is a function of having to keep both systems operating during the transition period.

State of North Carolina Policy Impacts to the Local Budget

Medicaid Expansion - After many years of debate at the state level, the North Carolina General Assembly is expanding the Medicaid program to provide health coverage for adults that make up to 138% of the federal poverty level. This will provide health coverage for more than 600,000 people Statewide. There are currently about 114,000 Medicaid cases in Forsyth County. Medicaid expansion is expected to add an estimated 45,000 beneficiaries. Additionally, as a health-care community with two of the largest hospital systems in the State, Forsyth County stands to benefit from this expansion with additional employment opportunities as the system of care expands to meet this demand.

While the final details are a part of the State budget that is currently being finalized, we are planning for the additional staffing that will be required in the Department of Social Services and have set aside additional contingency funds that will be matched with State funding for the startup costs.

One Time Direct Appropriations/Earmarks - Forsyth County has been the beneficiary of a strong State budget over the last few years, and I am hopeful that the final State budget will include funding for some new County projects. Two years ago, the State experienced a revenue windfall and Forsyth County benefited from direct appropriations. State Capital Infrastructure Funds (SCIF) provided capital dollars for Belews Lake Park, Smith Reynolds Airport projects, the Highway 65 water line project, Tanglewood Business Park, apparatus for the volunteer fire departments and many other community projects. The County also received \$12.5 million to enhance behavioral health crisis services, which includes development of an inpatient crisis facility. These projects are underway, and the impact of these investments will be felt over the next few years.

The State is experiencing a similar windfall this year, and we hope that additional funds are available for the Agricultural Park Complex in Tobaccoville, Tanglewood Clubhouse, and the Smith Reynolds Airport. If awarded, these funds will serve to accelerate the momentum for public facility improvements countywide.

Summary

Given the backdrop of these local factors that influence my proposal, I am pleased to present the proposed spending plan for FY 2023-24. The Financial Section of this document provides a detailed overview of changes in general fund revenues and expenditures and identifies the impact on net County dollars. The bullets below encompass a high-level overview of the major drivers and management considerations in the recommended budget:

- Again, the Budget is balanced as required by N.C.G.S. 159 and the Local Government Budget and Fiscal Control Act. Revenues and offsetting expenditures in the General Fund are \$569,204,417. This reflects an increase of \$36,329,633, or 6.8% over the current year.
- The recommended countywide ad-valorem tax rate for FY 2024 is 67.78 cents, which includes 11.5 cents dedicated to paying debt service.

- The primary revenue sources, property and sales taxes, comprise 73.9% of the total general fund revenue that supports County services. This is slightly lower from FY 2023 but still clearly demonstrates the importance and dependency on locally-generated sources of revenue.
- Budgeted revenue in the continuation budget exceeds expenditures, leaving \$3,164,052 for service level expansions across departments. The county management team recommends funding thirteen Alternate Service Level requests that total \$1,704,558, but are offset by additional revenue of \$316,814, leaving \$1,776,309 available to fund other initiatives without requiring a tax increase. A summary sheet detailing how these recommendations impact the FY 2024 Recommended Budget is attached to this message.
- The property tax penny equivalent is \$4,497,354, up from \$4,352,669 in the current year.
- Fund Balance Appropriated equals \$15,031,271, which is lower than the amount included in the FY 2023 Adopted Budget but is based on a formula that is a function of the overall budget, minus debt service and payments to Winston-Salem/Forsyth County Schools and Forsyth Technical Community College. This will be the target for reversions from departments in FY 2024.

The proposed budget and work program for Fiscal Year 2023-2024 is presented for your consideration, discussion, modification, and eventual adoption. I look forward to the detailed review and examination that ensures that the budget, as a policy document, reflects your goals for this community.

Thank you for the opportunity you have given me to work for this great organization. I appreciate your support, guidance, and encouragement as I continue my service to this community.

Putting together a budget is a tremendous effort. I need to thank all of the department managers. Sheriff Kimbrough and his staff have been terrific. The Register of Deeds, Lynne Johnson, continues her steady leadership and focus on continuing to provide excellent service. Across all departments and functional areas, we asked many questions, and departments responded in a timely and professional manner in every case.

I want to thank Kyle Wolf, Budget and Management Director, for an outstanding effort in leading the development of this year's budget. The budget staff of Christopher Ong, Kimberly Busse, Michala Westbrook, Casey Balser, and Will Fulbright worked as an effective team throughout the process. I cannot thank each of you enough for your dedication and commitment. Your work is outstanding, and I appreciate each of your contributions in getting this monumental task completed.

To our CFO Terri Goodman, Deputy Managers Damon Sanders-Pratt and Shontell Robinson, and County Attorney Gordon Watkins, thanks for the wise counsel and the honest and frank discussions about Forsyth County Government. You provide strong leadership to this organization, and I thank you for generously sharing your expertise and experience.

To Ashleigh Matthews and Rosalyn Covington, thanks for treating every person who walks in the door with kindness and compassion and thank you for the teamwork and can-do attitude that makes the demands of public service manageable.

Respectfully submitted,

J. Dudley Watts, Jr. County Manager

Manager's Recommended FY 2023-2024 Budget			
	Expenditure	Revenue	
County Manager's FY24 Continuation Budget - \$3,164,052 in a Budget Reserve for Alternate Service Level consideration	569,204,417	569,204,417	
Manager's Recommended Alternate Service Le	evel Adjustments		
Emergency Services - 8 Advanced EMTs with Equipment	703,248	90,350	
Emergency Services - 2 Shift Supervisors with Equipment	236,862	-	
Emergency Services - 2 Equipment Technicians	103,717	-	
Emergency Services - Complete detailed review of Overlay			
District and Consider Expansion of 09 program	-	-	
Sheriff's Office - Extend Sign On Bonus to December 2023	-	-	
Sheriff's Office - Drones as a First Responder	100,000	-	
Sheriff's Office - Temporary Staffing in Permits	39,400	-	
Sheriff's Office - Reclass Animal Control Officer to Corporal	22,257	-	
Sheriff's Office - Rural Hall Mini-Cops Program	162,054	121,774	
Environmental Assistance and Protection - Close Pfafftown and		·	
Kernersville Recycling Centers	(200,000)	-	
DSS - 1 Sr. Social Worker Program Manager for Children's	100.055	27.100	
Division	106,257	37,190	
DSS - Intercom Paging System	150,000	67,500	
DSS - Medicaid Expansion	200,000	-	
DSS - FOCUS Replacement (Consider with Pay-Go)	-	-	
Public Health - 1 Environmental Health Specialist	75,763	-	
Parks - Tanglewood Park Yadkin River Nature Overlook			
(Consider with Pay-Go)	-	-	
Human Resources - Increase Tuition Reimbursement Funding	5,000	-	
Reduce Budget Reserve	(1,387,743)		
Manager's Adjusted Recommended Continuation Budget -			
\$1,776,309 remains in Budget Reserve for Alternate Service	569,521,232	569,521,231	
Level consideration			
BOCC Adjustments			
Total BOCC Adjustments	-	-	
Adjusted FY 2023-2024 Budget	569,521,232	569,521,231	

FY24 Tax Rate = 67.78¢

Per Penny =

4,497,354



POLICIES AND GOALS

Policies, Goals, and Basis for Future General Fund Budget Projections

The financial policies for Forsyth County include:

- 1. The total debt service for long-term obligations should not exceed 18% of the total annually adopted budgets as shown in the Budget Ordinance.
- 2. Fund Balance available for appropriation in the General Fund should be at least 14% of the subsequent year's budget. For FY 2023-2024, 14% equals \$79,688,618.
- 3. Projections of revenues, expenditures and fund balances for the next five years should be updated annually. Longer-range projections should be developed as appropriate.
- 4. The Board of Commissioners prefers to limit the growth of the annual operating budget to an amount which can be accommodated by growth in the tax base as well as other local, state and federal revenues, without a tax rate increase, whenever possible.

In keeping with these policies, the Future General Fund Budget Projections sheet is prepared each year. Allowable growth in operating expenses is considered within the framework of anticipated growth in the revenues, and the County's overall financial policies.

This sheet also summarizes the future tax rates, per penny equivalent, long term debt including capital improvement projects, long term debt as a percentage of the budget including the CIP, and debt capacity. Careful attention to these trends helps the County to stay within policy guidelines, and to make corrections as needed.

POLICIES AND GOALS

Mission Statement

The mission of Forsyth County Government is to cooperatively support and maintain a community which is safe and healthy, convenient and pleasant to live in, with educational, cultural and economic opportunities for all. We provide certain services which the Board of Commissioners has determined to be necessary and appropriate to advance this mission.

County Government in North Carolina

The Constitution of North Carolina allows the General Assembly (our State legislature) to create counties, cities and towns; to determine their boundaries; and to establish their power and duties.

In many ways, county governments are simply convenient administrative subdivisions of the State. They have been established to provide certain public services and functions, which need to be available to everyone. For example, all 100 counties in North Carolina must provide for:

	Financial support for the public schools;
_	The office of Sheriff and the jail;
_	Facilities for the courts;
	Certain public health services;
	Administration of the State program of social services;
	Voter registration and elections;
	The Register of Deeds;
	Youth detention; and,
	Building, plumbing, and electrical inspections.

Counties are also authorized to provide many other services and functions which the County Board of Commissioners may find to be necessary and appropriate for the community. Most counties in North Carolina (including Forsyth) also provide for:

	Emergency management;
	Emergency medical services;
	Rural fire protection and rescue squads;
	Animal services;
	Libraries;
	Cooperative Extension; and,
_	Solid waste collection and disposal.

Many counties (including Forsyth) also provide for:

	Land use planning and regulation of development;
_	Water and sewer utilities;
	Economic development programs;
_	Funding for the Area Mental Health Authority;
_	Funding for the local Community College;
	Projects to provide low and moderate income housing; and
_	Purchasing.

Park and recreation facilities and programs;

POLICIES AND GOALS

Although State requirements determine what many of the services and functions of the County must be, the County does have considerable discretion about how to provide these services and at what level to fund them. Some services and functions are provided directly by the County. Others are provided through contracts with the City of Winston-Salem or contracts with other providers.

The County also makes grants to other community organizations, which provide human services, arts and cultural programs, and supportive services for the justice system.

Vision Statement

To provide responsive and innovative services, guided by integrity, professionalism, and compassion to the people of Forsyth County that enhance the quality of life and sense of community.

Countywide Management Goals

- Manage all systems effectively
- Maintain a culture of cooperation and service to the community
- Be a great place to work

The Guiding Principles of WeCare

Everything we do at Forsyth County Government is driven by our Shared Principles, known as WeCare. These principles are a uniting force, connecting us across departments, divisions, and functional areas. These values shape the organization's culture at Forsyth County Government. Our Shared Principles enable us to make a positive difference throughout our workplace and community. The WeCare principles are: Integrity, Awareness, Accountability, Respect and Excellence.

<u>Integrity</u>	<u>Awareness</u>	Accountability	<u>Respect</u>	<u>Excellence</u>
We do what's right.	We strive to gain	We take personal	We treat all people	We encourage
Integrity is the	an understanding	responsibility. We	with dignity and	forward thinking.
impartial and	of how each	hold each other	respect. We value	We strive to find
honest standard by	department fits	accountable for	diversity and	new ways to
which we make	into the big picture	our actions. We	inclusion	innovate and
decisions and take	to make a	learn and grow to	throughout our	improve service to
actions, large and	difference for our	develop skills to	workplace.	our citizens.
small, every day. In	employees and this	better serve the		
our practices,	community.	community.		
integrity is a				
mandatory				
standard.				

Policies and Goals

Operating Policies and Goals

The following four operating policies and goals address Forsyth County's mission and vision. In the General Fund section of this document, each department page includes goals and initiatives that work toward achieving success with these goals.

1) Create a community that is safe.

The Emergency Management, Emergency Services, Sheriff, Animal Services, Social Services, Youth Services, and Family Justice Center departments include funds to meet this goal. It will be accomplished by:

- a) Meeting the law enforcement needs of the unincorporated areas of the County, as well as several municipalities, through the Sheriff's Office which patrols, investigates crime, executes court orders, serves papers and eviction notices, and collects judgments.
- b) Conducting medical examinations and autopsies of deaths, as specified by State Law.
- c) Providing School Resource Officers in middle and high schools throughout Forsyth County (except for Kernersville provided by Kernersville Police Department).
- d) Aiding the community before, during, and after disasters.
- e) Meeting space needs for detention facilities for the County.
- f) Providing adequate facilities for the State-administered Court system.
- g) Providing responsive and professional fire protection to unincorporated areas of the County.
- h) Providing assistance related to animal services through picking up strays, unwanted, sick or injured animals, and dangerous and aggressive animals.
- i) Providing safe, humane housing for strays, abandoned, abused, and impounded animals, as well as providing euthanasia for unadoptable animals.
- j) Enforcing state and local laws concerning animals and investigating animal bites and reports of animal cruelty.
- k) Providing child welfare programs including Child Protective Services, foster care, and adoptions.
- I) Providing special financial support to endeavors of the state administered District Attorney's office.

2) Create a community that is healthy.

The Behavioral Health Services, Public Health, NC Cooperative Extension Service, Environmental Assistance and Protection, Emergency Services, and Animal Services departments include funds to meet this goal. It will be accomplished by:

- a) Providing services for the treatment of mental illness, developmental disabilities, and alcohol and drug abuse.
- b) Supporting strategies that reduce teen pregnancy, infant mortality, HIV and other sexually transmitted diseases, substance abuse, dental disease, and other health issues in the community.
- c) Starting and/or continuing programs which are relevant and comprehensive of Forsyth County community health needs, as determined by the Health and Human Services Board and the Health Director.
- d) Providing nutrition counseling, dental hygiene, and speech/hearing services.
- e) Providing nutrition education and food vouchers to breast-feeding and pregnant women, as well as infants and children.
- f) Supporting strategies that will ensure clean air and water, sanitary food handling establishments, hotels, motels, and other institutions as specified by state law.
- g) Providing adult health services, maternal and child health services, and communicable disease services.
- h) Maintaining responsive and professional emergency ambulance services throughout all areas of the County both incorporated and unincorporated.
- i) Providing a rabies quarantine program.

3) Create a community in which to live that is convenient and pleasant.

The Library, Parks, Animal Services, Inspections, and Environmental Assistance and Protection departments include funds to meet this goal. It will be accomplished by:

- a) Providing recreation programs at all County Parks.
- b) Providing recreation programs at school sites and other County locations throughout the year.
- c) Enforcing the Zoning and Erosion Control Ordinances.

- d) Providing a variety of materials, through the main Library and nine (9) branch libraries and Outreach programs, including research, genealogy, pleasure reading, audio-video, children's, career, education and job related, as well as public access computers and typewriters.
- e) Administering programs related to animals, including responsible adoption program, lost and found program, and microchip ID program.
- f) Providing awards to local farmers for the installation of "Best Management Practices".
- g) Preserving farmland through the purchase of development rights.
- 4) Create a community with educational and economic opportunities for everyone.
 - The Winston-Salem/Forsyth County Schools, Forsyth Technical Community College, Social Services, NC Cooperative Extension Service, Planning, and Community and Economic Development departments include funds to meet this goal. It will be accomplished by:
 - a) Providing facilities that are conducive to learning for the Winston-Salem/Forsyth County School System and the Forsyth Technical Community College.
 - b) Providing additional teachers beyond the number that the State of North Carolina provides for the elementary, middle, and high school environments.
 - c) Providing supplements to salaries of teachers and other personnel in the Winston-Salem/Forsyth County School System and Forsyth Technical Community College.
 - d) Providing medical, food, and daycare services, as well as cash assistance for families to help them become gainfully employed.
 - e) Providing training and advice to improve farm and agri-business profitability, environmental quality, and urban horticulture.
 - f) Administering the 4-H Program which teaches science and technology, and their application, to young people.
 - g) Assisting and expanding existing businesses, as well as recruiting targeted new industry to Forsyth County.
 - h) Providing affordable housing for low and moderate-income residents.

Financial Policies and Goals

These financial policies and goals are the basis for all of our budgeting, accounting and financial reporting:

- 1. <u>Tax Rate</u> The Board of Commissioners strives to limit the growth of the annual operating budget to an amount which can be accommodated by growth in the tax base as well as other local, state and federal revenues, without a tax increase, whenever possible. The FY24 Recommended Tax rate is 0.6778.
- 2. <u>Balanced Budget</u> According to North Carolina General Statute, local governments are required to operate under an annual balanced budget ordinance. A budget ordinance is balanced when the sum of estimated net revenues and appropriated fund balances is equal to appropriations.
- 3. <u>Debt Policy</u> Forsyth County recognizes that a formally adopted debt policy is fundamental to sound financial management. The total annual debt service shall not exceed 18% of the appropriations in the annually adopted budgets as shown in the Budget Ordinance. This policy of keeping debt service at less than a specified percentage of the budget greatly influences the timing and/or amount of funding for a project, as well as the method of financing. For FY24, Debt Service will be 15.5% of the General Fund budget based on expenditures of \$88,205,483.
- 4. <u>Bond Rating</u> Maintain the County's Aaa/AAA bond ratings (Moody's Investors Service, Standard & Poor's, and Fitch Investors Service).
- 5. <u>Fund Balance Policy</u> Available fund balance in the General Fund should be at least 14% of the subsequent year's budget. Fund balance is defined as the cumulative difference of all revenues and expenditures from the government's creation. Fund balance is defined as the equity (excess) of assets over liabilities in a governmental fund. For Internal Service and Special Revenue funds, fund balance is uncommitted cash or other liquid/cash convertible assets in excess of fund liabilities.

In North Carolina, the Local Government Commission requires a minimum fund balance of 8% for cash flow purposes, since receipt of cash does not coincide with needed cash disbursements. For Forsyth County, fund balance in the fund financial statements is composed of four classifications designed to disclose the hierarchy of constraints placed on how fund balance can be spent.

The four categories of fund balance are:

- a) <u>Non-spendable</u> amounts that cannot be spent because they are either not in spendable form or legally or contractually required to be maintained intact.
 - i) Prepaid items the portion of fund balance that is not an available resource because it represents the year-end balance of prepaid items, which are not spendable resources.
- b) <u>Restricted</u>- includes revenue sources that are statutorily restricted for specific purposes, or restricted for specific purposes by grantors or creditors. Forsyth County has ten restricted categories of fund balance:

 1) <u>Restricted for Stabilization by State Statute</u> this amount is usually comprised of receivable balances that are not offset by deferred revenues and encumbrances related to purchase orders and contracts outstanding at year end that will be honored by the County in the next fiscal year; 2) <u>Restricted for Register of Deeds</u> this represents the unspent portion of Register of Deeds fees whose use is restricted by State statute for expenditure on computer and imaging technology in the office of the Register of Deeds; 3) <u>Restricted for Capital Projects</u>; 4) <u>Restricted for Fire Protection</u>; 5) <u>Restricted for Law Enforcement</u>; 6) <u>Restricted for Emergency Telephone System</u>; 7) <u>Restricted for Other</u> the portion of fund balance restricted by revenue source for soil & water conservation, social services, and library purposes; 8) <u>Restricted for Human Services</u>; and 9) <u>Restricted for Community and Economic Development and Community Redevelopment</u>; and 10) <u>Restricted for Airport</u>.
- c) Committed includes amounts that can only be used for specific purposes imposed by majority vote of the governing board. Any changes or removal of specific purposes requires majority action by the governing board. Forsyth County has five committed categories of fund balance: 1) Committed for Education Debt Leveling Plan – in the General Fund, unspent revenue generated by four point three cents (4.3¢) of the ad valorem tax rate and interest on the unspent portions thereof are designated for retirement of general obligation education debt authorized by the November 2006 and November 2008 referendum; 2) Committed for Capital Projects – the portion of fund balance formatted by action of the governing board for certain school and County capital expenditures. 3) Committed for Library Debt Leveling Plan – in the General Fund, unspent revenue generated by zero point fifty-five cents (0.55¢) of the ad valorem tax rate and interest on the unspent portions thereof are designated for retirement of general obligation library debt authorized by the November 2010 referendum; 4) Committed for 2017 Public Improvement Bonds Debt Leveling Plan - in the General Fund, unspent revenue generated by five point five cents (5.45¢) of the ad valorem tax rate and interest on the unspent portion thereof are designated for the retirement of general obligation debt authorized by the November 2016 referendum; and 5) Committed for Court Facilities Debt Leveling Plan - in the General Fund, unspent revenue generated by one point twenty-five cents (1.2¢) of the ad valorem tax rate and interest on the unspent portion thereof are designated for the retirement of limited obligation debt authorized by the Board of Commissioners for Court Facilities.
- d) <u>Unassigned</u> this portion of fund balance has not been restricted, committed, or assigned to specific purposes or other funds.
- 6. Revenue Spending Policy the County has a revenue spending policy that provides guidance for programs with multiple revenue sources. The Chief Financial Officer will use resources in the following order: debt proceeds, Federal funds, State funds, local non-County funds, and County funds. For purposes of fund balance classification, expenditures are to be spent from restricted fund balance first, followed in-order by committed fund balance, assigned fund balance, and lastly unassigned fund balance. The Chief Financial Officer has the authority to deviate from this policy if it is in the best interest of the County.

- 7. <u>Multi-Year Budget Approach</u> Projections of revenues, expenditures and fund balances for at least the next five years are updated annually. Longer-range projections are developed as appropriate.
- 8. <u>Capital Improvement Planning</u> The Capital Improvement Plan which includes anticipated capital projects and related debt service and operating costs for the subsequent six years, is updated annually. The annual impact on the General Fund is delineated on pages located within the Capital Improvements Plan tab.
- 9. <u>Citizen Support</u> The County does not expect to undertake any major new programs, projects or expansion of services without substantial public support for both the services and the tax rate increase, if necessary, to support them.
- 10. <u>GFOA/Peer Review</u> We should evidence the quality of our Comprehensive Annual Financial Report and our Annual Budget by receiving the Government Finance Officers Association Certificate of Achievement for Excellence in Financial Reporting and the Distinguished Budget Presentation Award.
- 11. Investment Policy The Board of Commissioners has adopted an investment policy with the objectives of safety, liquidity and yield, in that order. That policy and the relevant state law place emphasis on credit quality and maturity. Under the authority of North Carolina General Statute 159-30, the County invests in obligations of the United States or obligations fully guaranteed both as to principal and interest by the United States; obligations of the State of North Carolina; bonds and notes of any North Carolina local government or public authority; obligations of certain non-guaranteed federal agencies; certain high quality issues of commercial paper and bankers' acceptances; and the North Carolina Capital Management Trust (NCCMT).
- 12. <u>Internal Audit</u> Internal Audit has the objective of auditing each department on a four-year cycle and providing a written report to the Board of Commissioners.
- 13. <u>Financial and Operations Reporting</u> Management provides financial and operating reports to the Board of Commissioners on a monthly basis.
- 14. <u>Risk Management</u> The County maintains aggressive safety and risk management programs to protect employees and minimize financial exposure to the County.
- 15. <u>Transparency</u> The County is committed to simplicity in its financial accounting and reporting and therefore levies property tax and accounts for all of its on-going operations in the General Fund.

Policies and Goals

Basis of Budgeting and Budgetary Amendments

In accordance with North Carolina General Statutes, Forsyth County uses the modified accrual basis for budgeting and for the audited financial statements. The modified accrual basis requires the recognition of certain revenue when it becomes measurable and available to meet the operation of the current period. Therefore, for financial reporting purposes, revenue under certain programs will be recognized prior to being received in cash.

As required by North Carolina law, the County adopts an annual budget for the General Fund, four Special Revenue Funds (the Special Fire Tax Districts Fund, the Law Enforcement Equitable Distribution Fund, the Emergency Telephone System Fund, and the Moser Bequest for Care of Elderly Fund), the Capital Reserve Fund and the Debt Service Fund. All annual appropriations lapse at fiscal year end. Funds authorized by project ordinance continue until the projects are closed. The agency funds do not require annual budgets.

The County Manager is authorized to transfer budgeted amounts within any fund or financial plan and report such transfers to the Board of Commissioners; however, any revisions that alter the total expenditures of any fund must be approved by the Board of Commissioners.

Generally, budget amendments fall into one of three categories: 1) amendments made to adjust the estimates that are used to prepare the original budget ordinance once exact information is available; 2) amendments made to recognize new funding amounts from external sources, such as Federal and State grants; and 3) increases in appropriations that become necessary to maintain services.

Amendments may be initiated by the affected department, the County Manager's Department or by administrative departments such as Budget or Finance when the need becomes apparent. Details describing the amount and nature of the amendment are entered on standard Ordinance Amendment Cover Sheet and Board Appropriation forms.

These forms are submitted to the County Manager by the requesting department. The forms are entered onto a log, and are circulated to staff departments (Budget, Finance, Attorney and sometimes Human Resources). Each staff department reviews the item, and indicates either agreement or disagreement, with supplemental notes if needed. The item is then returned to the County Manager and is discussed during bi-weekly staff meetings. Dates are set during the staff meetings for presentation of the item to the Board of Commissioners.

Agenda items are generally reviewed by the Board of Commissioners at two Thursday afternoon briefings before being voted on at a bi-monthly Thursday afternoon Commissioners' meeting. When the item is approved by the Board of Commissioners, Finance Department staff enters the data into the accounting system to complete the process.

There are three categories of budget revisions that do not require formal prior approval by the Board of Commissioners:

- Transfers between departments. These transfers are approved by the County Manager, and reported to the Board of Commissioners at their regularly scheduled meetings. A standard form is initiated by the requesting department or the Budget & Management Department describing the reason for the transfer and listing the amounts being transferred into or out of specific accounts. The transfer is circulated to the staff departments for signature and is then sent to the Manager for approval. When the transfer is approved by the Manager, the Finance Department makes the needed changes in the accounting system.
- **Transfers within a department requiring the Manager's approval.** Certain types of transfers go through the circulation and approval process described above, but are not formally approved by or reported to the Board of Commissioners. They include:
 - a. Transfers into or out of Personal Services
 - b. Transfers into (but not out of) Capital Outlay
 - c. Transfers into (but not out of) Training & Conference

- d. Transfers into or out of Claims and Insurance Premiums
- e. Transfers between accounts in grant funded programs when allowed by grantor
- f. Transfers between accounts in Capital and Grant Project Ordinances
- **Transfers at discretion of department.** Departments have the discretion to transfer funds within expenditure lines in their adopted budgets with the exception of the areas described above. A standard form used to describe the reason and amount of the transfer is sent to the Finance Department by the requesting department. Finance enters the requested changes into the financial system.

The County follows the modified accrual basis of accounting for the General Fund, the special revenue funds, and the project ordinances. The accrual basis is used for agency funds and the Pension Trust Fund. The Pension Trust Fund has a flow of economic resources measurement focus. All of these funds are accounted for using a current financial resources measurement focus except the agency funds which are custodial in nature and do not involve measurement of results of operations.

Debt Management

Debt Service is now reflected in transfers from the General Fund to the Capital Reserve Fund and a transfer from the Capital Reserve Fund to the Debt Service Fund.

General obligation bonds are backed by the full faith, credit and taxing power of the County. Installment purchase obligations are secured by the real or personal property acquired in the transaction. Principal and interest requirements for general obligation bonds and installment purchase obligations are appropriated in the Debt Service Fund when due.

The Board of Commissioners adopted a debt policy limiting the total debt service for long-term obligations to 18% of the total annually adopted budget.

Annual requirements to amortize general obligation bonds and installment purchase obligations, including interest (total outstanding debt) are presented in the Debt Service Fund section.

Balanced Budget

North Carolina General Statute 159-8 states that each local government and public authority shall operate under an annual <u>balanced</u> budget ordinance. A balanced budget is defined as follows: A budget ordinance is balanced when the sum of estimated net revenues and appropriated fund balances is equal to appropriations.



FINANCIAL TABLE OF CONTENTS

Overview of Changes in Revenue, Expenditures, and County Dollars

Future Budget Projections

Assumptions for Future Budget Projections

Annually Appropriated Funds

Summary of Annually Budgeted Funds

Statement of Revenues, Expenditures, & Changes in Fund Balance

General Fund – Revenue Sources and Expenditure Uses

General Fund Expenditures by Parent Level 2/Department

General Fund Revenues by Parent Level 2/Department

General Profile of the County Government

Budget information is best understood in context of the specific environment within which it operates. Forsyth County provides a broad range of services that includes public safety, environmental protection, health and social services, cultural and recreational programs, community and economic development, general government and administration, and education.

Forsyth County is located in the northwestern piedmont section of North Carolina and includes the City of Winston-Salem, which is the County seat and the fifth most populous city in the State. Created in 1849 by Act of the North Carolina General Assembly, Forsyth County operates under a Commissioner-Manager form of government with seven publicly elected Commissioners who comprise the governing body. The County is divided into two districts for election purposes. Commissioners are elected on a staggered basis to four-year terms. Two Commissioners are elected from one district (District A), four from the second district (District B), and one at-large. The Board of Commissioners meets every other Thursday to hold weekly briefings to review agenda items for consideration that affect local regulations and ordinances, establish policies, or set the level of services provided to County residents. Agenda items are typically briefed at least two times to provide an opportunity for staff to review the items in detail and answer any questions Board members may have prior to voting. There is a regular Board meeting on the first and third Thursday each month in which these items are approved or denied. After this regular meeting, the next cycle of briefings begins with the first briefing of the next cycle.

Forsyth County is empowered by State statute to levy a property tax on both real and personal properties located within its boundaries. The Board of Commissioners annually adopts a balanced budget and establishes a tax rate to support County programs and services. The County's annual budget allocates resources for the health, education, welfare, and protection of its citizens.

The County Manager is appointed by and serves at the pleasure of the Board of Commissioners. The manager, administrative staff, and all departments must administer the County programs in accordance with the policies and annual budget ordinance adopted by the Board of Commissioners. Attesting to the sound financial management of the Board of Commissioners, Forsyth County continues to maintain our AAA-rated status, as ranked by Standard & Poor's, Fitch Ratings, and Moody's Investor Services.

The mission of Forsyth County government is to cooperatively support and maintain a community which is safe and healthy, convenient and pleasant to live in, with educational, cultural, and economic opportunity for all. We partner with many public agencies and community organizations in this mission. We provide certain services and functions, which are responsibilities of all county governments, and other services, which the Board of Commissioners has determined to be necessary and appropriate. The Board is committed to providing quality services, efficiently and effectively, with courteous attention to the opinions and needs of individual citizens. This report encompasses the County's activities in maintaining these services and includes its financial support to certain separate agencies, boards, and commissions to assist their efforts in serving citizens. Among these are the Winston-Salem/Forsyth County Schools, Forsyth Technical Community College, and Partners Health Management.

The FY 2023-2024 budget focuses on Board of Commissioner policies which form the fiscal foundation of the County: 1) the cap of 18% annual debt service to annual appropriations policy, 2) the 14% fund balance policy, and 3) the Debt Leveling Plans for debt service payments for various bond referendums and debt issuances. Additionally, the capital maintenance plans for general County projects, schools and the community college utilizing two-thirds bonds every other year provide resources to keep facilities safe, sound, and usable. It allows for maintenance planning over the life of the facilities to be factored into the adopted budget.

The County provides all statutory services and a variety of other services not required by statute which have strong public support. The County does not expect to undertake any major new programs, projects, or expansion of

services without substantial public support for both the services and the tax rate increase, if necessary, to support them.

The annual budget serves as the foundation for Forsyth County's financial planning and control. Each year all County departments are required to submit requests for appropriations to the County Manager, who then develops a proposed budget and presents it to the Board of Commissioners for review. The Board is required to hold a public hearing on the proposed budget and to adopt a final budget by July 1 of the fiscal year, or the Board must adopt an interim budget that covers the time until the annual ordinance is approved. The annual budget ordinance includes appropriations for the General Fund (the County's primary operating fund) and annually budgeted special revenue funds. Because the General Fund is the primary operating fund for the County, greater emphasis and attention is given to it.

Comparing the FY 2023-2024 budget document to prior budget documents, readers will notice differences due to the implementation of a new Enterprise Resource Planning system in FY 2022-2023 that altered the chart of accounts for the County. Additionally, the County is implementing a new Human Capital Management system and budget system which required the development of the FY 2023-2024 budget to use a slightly different process than prior years. The system changes as well as other factors have also led to other changes being made where functions have shifted from one department to another and these will be explained throughout the document.

Factors Affecting Financial Condition

Located midway between Washington, D.C. and Atlanta, Georgia, Forsyth County is in the heart of North Carolina's Piedmont Triad region, a 12-county area with more than 1.65 million people. Three cities comprise the Triad: Winston-Salem, Greensboro, and High Point with each city having its own character, heritage, and industrial base. However, the area's commercial and cultural growth transcends geographic boundaries with the strengths of each city combining to form a vibrant economic hub.

With a 2021 State demographer certified population estimate of 384,063 and a workforce of more than 175,000, Forsyth County plays a vital role in the Triad's economy. With a diversified core of manufacturing companies, health care, biotechnology, financial services, tourism, and educational sectors, the County serves as a major employment center for the counties, which comprise northwest North Carolina and portions of southwest Virginia. The County's unemployment rate as of March 2023 was 3.5% and the County's per capita income is \$32,867.

The financial condition of Forsyth County remains incredibly strong, evidenced by significant growth in the estimated assessed value of property. There are several factors affecting Forsyth County – and the rest of the State – for the upcoming fiscal year. From a revenue perspective, the County's tax base is demonstrating significant year over year growth. A revaluation of the County's property was completed in 2021, which saw the County's tax base grow, by \$4.9 billion, or 13.0% from 2020 to 2021. For Fiscal Year 2024, the tax base is growing by \$1.4 billion, or 3.3%. Sales tax revenue continues to be strong and current projections are the County will receive more sales tax revenue than budgeted once the fiscal year closes. These revenue sources are discussed in more detail below.

FY 2023-2024 Recommended Budget

The FY24 Recommended Budget is \$569,204,417, an increase of \$36,329,633, or 6.8% over the FY23 Adopted Budget. The drivers of the FY24 budget continue to be Personal Services, Education (Winston-Salem/Forsyth County Schools and Forsyth Technical Community College), and Debt. Personal Services — expenses for employees such as Salaries and Wages and Employee Benefits — accounts for \$190,214,218, or 33.4% of the FY24 Recommended Budget. Payments to Winston-Salem/Forsyth County Schools and Forsyth Technical Community College are budgeted at \$179,908,995, or 31.6% of the FY24 Recommended Budget. Debt Service expenditures are projected to be \$88,205,485, or 15.5% of the FY24 Recommended Budget.

The FY24 Recommended Budget is funded largely by property taxes and sales taxes. The tax rate is recommended to remain at 67.78¢, the same rate that was included in the FY23 Adopted Budget. The County's tax rate is actually comprised of several tax rates – the rate necessary to fund general operations and four debt leveling tax rates designated for debt resulting from Education bond referendums approved in November 2006 and November 2008, debt resulting from the 2010 Library bond referendum, the debt resulting from the 2016 Public Improvement bond referendums for Winston-Salem/Forsyth County Schools, Forsyth Technical Community College, and Parks, and lastly, debt issued for the Court Facilities project. The debt leveling plans are designed to mitigate the need to increase the tax rate on a year-to-year basis. Chart 1 demonstrates the Budget to Budget change.

Chart 1 – Budget to Budget Change

FY 2023-2024 Recommended Budget	\$569,204,417
FY 2022-2023 Adopted Budget	\$532,874,784
Budget-to-Budget \$ Change	<u>\$36,329,633</u>
Budget-to-Budget % Change	6.8%

Summary of FY 2023-2024 Budget Changes

A summary of changes in revenues and expenditures is provided in the following section to give meaning to the data and numbers found throughout the budget document. *Chart 2* provides a look at the overall County dollar changes from the FY23 Adopted Budget to the FY24 Recommended Budget.

As mentioned earlier, several changes have been made that impact departments. The change that has impacted every department is the shifting of Claims from departmental budgets to Non-Departmental. This change is more noticeable in larger departments. As an example, in reviewing Chart 2, the Sheriff's Office expenditures are only increasing \$240,283 – but the increase would have been approximately \$680,000 larger if Claims had been left in the Sheriff's Office budget.

Other changes that impacted several departments were the shifting of positions from one department to another. Specifically, Behavioral Health absorbed several positions from Public Health due to the Pharmacy shifting to Behavioral Health, as well as the FROST program. Risk Management has shifted from Finance to Human Resources. Interagency Communications has shifted from a separate department to a division of Emergency Services. Lastly, two new departments are reflected in Chart 2 with the Animal Shelter shifting out of the Sheriff's Office and Communications being established as a separate department. As a reminder, the FY23 Adopted Budget included funds in the Manager's Office for a new communications/marketing/outreach effort.

There were also some shifts of costs from one department to another, most notably with the cost of the new finance/budget/human resources system that was in the Finance Department's budget in FY23. This significant cost has been shifted to MIS. Another example of a cost shifting from one department to the other is related to ESRI license costs shifting from MIS to MapForsyth which increases MapForsyth's cost while offsetting increases in MIS.

Another important change with the FY24 Recommended Budget is with Special Appropriations. In prior years, the Manager's Recommended Budget would include funding for community organizations who have received a constant level of funding from the Board of Commissioners for at least two consecutive years. At the Winter Work Session in February 2023, guidance from the Board indicated a desire to handle this process differently moving forward so the FY24 Recommended Budget has \$1.3 million in a budget reserve for the Board of Commissioners to allocate.

Chart 2 – County Dollar Changes FY23-FY24

Department	Change in Expenditures	Change in Revenues	Change in Net County Dollars
Winston-Salem/Forsyth County Schools	7,239,704	-	7,239,704
Social Services	3,313,758	1,411,835	1,901,923
Management Information Services	1,736,487	- -	1,736,487
Debt	6,736,282	5,220,233	1,516,049
Animal Shelter	1,334,845	141,000	1,193,845
General Services	1,027,337	(126,701)	1,154,038
Library	833,273	101,532	731,741
Communications	615,810	-	615,810
Human Resources	587,142	-	587,142
Parks	881,999	325,548	556,451
Community and Economic Development	1,871,523	1,319,498	552,025
Public Health	(4,544,688)	(4,964,486)	419,798
Forsyth Technical Community College	317,422	-	317,422
Emergency Services	1,988,877	1,712,612	276,265
Behavioral Health	9,067,863	8,833,845	234,018
MapForsyth	241,384	27,238	214,146
Tax Administration	341,028	165,395	175,633
Attorney	167,917	-	167,917
Inspections	11,100	(148,590)	159,690
Planning	156,070	-	156,070
Board of Elections	262,363	126,868	135,495
Youth Services	105,000	-	105,000
Environmental Assistance and Protectection	112,356	50,305	62,051
NC Cooperative Extension Service	109,322	58,703	50,619
Family Justice Center	(18,575)	(50,000)	31,425
Emergency Management	20,550	-	20,550
Budget and Management	7,267	-	7,267
Airport	633,156	633,156	-
Purchasing	(1,060)	-	(1,060)
Aging Services	(5,000)	-	(5,000)
Health and Human Services	(6,127)	-	(6,127)
Special Appropriations	(131,880)	-	(131,880)
County Commissioners and Manager	(151,589)	-	(151,589)
Register of Deeds	(41,328)	482,107	(523,435)
Sheriff	240,283	768,671	(528,388)
Interagency Communications	(1,057,719)	(452,775)	(604,944)
Finance	(1,085,517)	(18,000)	(1,067,517)
Non-Departmental	3,412,998	20,711,639	(17,298,641)

In reviewing Chart 2, the largest increase in net County dollars is the Winston-Salem/Forsyth County School System. WSFCS originally requested \$177,210,922, an increase of \$16,352,641 over the FY23 Adopted Budget. This request is primarily related to Personal Services increases based on anticipated compensation and benefit increases in the State budget. The FY24 Recommended Budget reflects an increase of \$7,239,704 and is based on the funding formula that had been used in prior years (without the Enrollment Factor).

The second largest increase in net County dollars is the Department of Social Services with an overall increase of \$1,901,923, due to an increase of \$3,313,758 in expenditures, offset by an increase of \$1,411,835 in revenue.

The third largest increase is Management Information Services. Net County dollars are increasing \$1,736,438, solely due to increased expenditures.

The fourth largest increase in net County dollars is Debt Service with an overall increase of \$1,516,049 driven by an increase in expenditures of \$6,736,282 and an increase in revenue of \$5,220,233. The final tranche of debt related to the 2016 bond referendum will be sold in May 2023. In an effort to delay the next bond referendum for Winston-Salem Forsyth County Schools, the decision was made to issue additional 2/3rds General Obligation debt – on top of the programmed schedule of 2/3rds bonds issued for capital maintenance projects.

The fifth largest increase in net County dollars is the Animal Shelter based on not having been funded in the prior year as a separate department. The Animal Shelter is funded with \$1,334,845 in expenditures.

There is more detailed information on what is driving the net County dollar changes in each department in this Overview of Changes as each service area is discussed below. Additional information can be found in the General Fund section of the budget document on the departmental pages.

Chart 3 below provides the changes in General Fund revenues for FY24. As shown in the chart below, Property Taxes account for the largest dollar increase from the FY23 Adopted Budget to the FY24 Recommended Budget and is the result of growth in the property tax base with the tax rate recommended to remain at 67.78¢.

Intergovernmental is the second largest change in terms of dollars with an increase of \$6,847,468. This is attributable mostly to Public Health and Social Services.

Sales Taxes is the third largest change in terms of dollars with an increase of \$6,257,833, or 6.1%. As mentioned above, sales taxes have demonstrated significant growth and the County estimates it will receive an excess of \$5 million over the FY23 budgeted sales tax revenue. The FY24 Recommended Budget includes a 1.0% increase over the Current Year Estimate for sales taxes.

The largest increase in terms of percentage growth is Earnings on Investments driven by increased interest rates.

Chart 3- Summary of General Fund Revenue Sources

			Budget to B		Budget		
Total By Revenue Source	<u>F\</u>	723 Adopted	FY2	4 Recommend		\$ Change	% Change
Property Taxes	\$	297,073,935	\$	306,880,680	\$	9,806,745	3.3%
Intergovernmental	\$	54,670,898	\$	61,518,366	\$	6,847,468	12.5%
Sales Taxes	\$	102,081,551	\$	108,339,384	\$	6,257,833	6.1%
Fund Balance	\$	20,450,467	\$	25,874,386	\$	5,423,919	26.5%
Earnings on Investments	\$	1,001,500	\$	5,251,500	\$	4,250,000	424.4%
Charges for Services	\$	29,739,646	\$	32,505,697	\$	2,766,051	9.3%
Other Revenues	\$	12,145,947	\$	12,803,114	\$	657,167	5.4%
Other Financing Sources	\$	13,539,490	\$	13,818,840	\$	279,350	2.1%
Licenses & Permits	\$	751,350	\$	792,450	\$	41,100	5.5%
Other Taxes	\$	1,420,000	\$	1,420,000	\$	-	0.0%
Total Changes	\$	532,874,784	<u>\$</u>	569,204,417	\$	36,329,633	<u>6.8%</u>

Chart 4 reflects General Fund expenditure changes at the Object Level 1 level across all departments.

Chart 4 - Summary of FY23 General Fund Expenditure Changes

			Budget to Budget	
Accounting Category	FY23 Adopted	FY24 Recommend	\$ Change	% Change
Payments to Other Agencies	180,983,592	190,395,050	\$ 9,411,458	5.2%
Personal Services	181,550,394	190,214,218	\$ 8,663,824	4.8%
Contingency	6,234,246	13,850,627	\$ 7,616,381	122.2%
Existing/Committed Debt Service	81,646,826	88,205,482	\$ 6,558,656	8.0%
Purchased Property Services	31,952,989	33,188,079	\$ 1,235,090	3.9%
Other Financing Uses	3,665,109	4,716,589	\$ 1,051,480	28.7%
Professional & Technical Services	13,078,156	13,684,897	\$ 606,741	4.6%
Other Operating Costs	13,318,341	13,886,865	\$ 568,524	4.3%
Materials & Supplies	16,380,493	16,808,135	\$ 427,642	2.6%
Training & Conference	909,375	1,117,593	\$ 208,218	22.9%
PY Encumbrances	1,800,000	1,800,000	\$ -	0.0%
Capital Outlay	1,355,263	1,336,882	\$ (18,381)	-1.4%
Total Changes	<u>\$ 532,874,784</u>	<u>\$ 569,204,417</u>	\$ 36,329,633	<u>6.8%</u>

Payments to Other Agencies is the largest expenditure increase and is mostly related to the increased expenditures for Winston-Salem/Forsyth County Schools - \$7,239,704 compared to the overall expenditure increase of \$9,411,458.

Personal Services is the second largest expenditure increase for Fiscal Year 2024 based on an increase of \$8,663,824. This increase is based on annualized performance increases year over year, the implementation of the Lockton study in FY23, an increase in employer contributions to the Local Governmental Employees' Retirement System, and performance increases based on a range of 1-6%.

Contingency is the third largest increase in terms of expenditure categories, mostly in Budget Reserve, largely found in Behavioral Health Services, Debt, and Non-Departmental. In Behavioral Health Services, \$6,019,000 is budgeted in a Budget Reserve and is related to the \$12,500,000 allocated to the County from the State of North Carolina. As

these funds are not programmed yet, they are budgeted in a reserve. The amount of funds in Debt Service is related to debt leveling.

Debt Service is the fourth largest expenditure increase when it is compared to the FY23 Adopted Budget.

Purchased Services is the fifth largest expenditure increase, based on an increase of \$1,235,090, or 3.9%. Significant increases in Other Purchased Services are in the Sheriff's Office and Behavioral Health Services. The food service contract for both inmates and staff was bid out in FY23, resulting in a 16% increase in FY24. In Behavioral Health Services, some payments to other agencies were shifted to contractual services.

REVENUE CHANGES

Sales Taxes

- Over the past several years, Forsyth County has received sales taxes from three (3) statutory Articles: 39, 40, and 42 under Chapter 105 of the North Carolina General Statutes. These Articles are levied by all 100 counties in North Carolina and the total local sales tax levied for these three Articles is 2%. In March 2020, Forsyth County voters approved a referendum authorizing the Board of Commissioners to levy an additional sales tax Article 46 which is a one-quarter cent sales tax, meaning the total local sales tax levied in Forsyth County is now 2.25%.
- The resolution directing the Board of Elections to place the Article 46 referendum on the March 2020 ballot indicated the desire of the Board of Commissioners that teacher supplements strive to be at the level of the top five school systems in North Carolina.
- For Fiscal Year 2023-2024, local option sales taxes are projected to generate \$102,081,551, an increase of \$9,213,312, or 9.9%. This is demonstrated in the table below:

Chart 5 - Sales Tax Projection by Article

SALES TAX REVENUE	FY23 Adopted	FY23 County Projection	\$∆ from CY Adopted	% Δ from CY Adopted
Article 39	37,543,009	38,731,039	1,188,030	3.2%
Article 40	22,004,145	24,228,185	2,224,040	10.1%
Article 42	23,600,486	25,097,763	1,497,277	6.3%
Article 46	18,933,911	20,282,397	1,348,486	7.1%
TOTAL	102,081,551	108,339,385	6,257,834	6.1%
TOTAL (not including Article 46)	83,147,640	88,056,988	4,909,348	5.9%

- For FY24, Sales Taxes account for 19.0% of total General Fund revenues slightly lower than the percentage in FY23 (19.6%), but higher than the percentage in FY22 (18.6%) and FY21 (15.5%).
- An area of concern when forecasting Sales Tax revenue relates to sales tax refunds. As demonstrated in Chart 6, over the past ten years, refunds averaged 10.8% of gross collections for the County. For FY13-FY22, the percentage of refunds to gross sales tax collections in Chart 6 are for the full fiscal year. For FY23, the percentage is through February 2022.
 - Refunds are difficult to predict and they do impact actual revenue received by the County on a
 monthly and annual basis due to two large non-profit hospital systems being eligible for refunds.
 These refunds can have a significant impact on local sales tax revenue for the County.

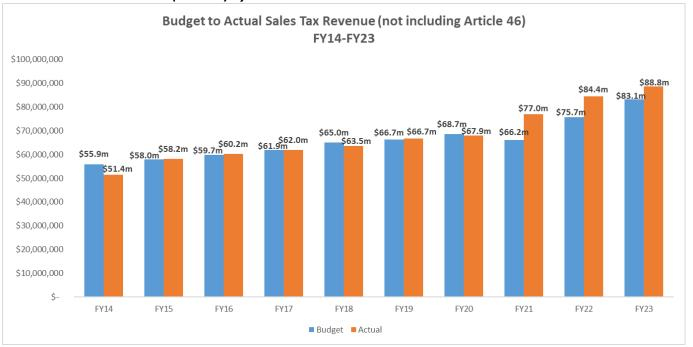
Chart 6 - Refunds as a Percentage of Gross Sales Tax Collections



Chart 7 illustrates Budgeted to Actual Sales Tax revenue over the past ten years. The chart also illustrates how sales tax revenue can be impacted by the economy as evidenced by the lower sales tax numbers during the Great Recession years. The uptick in sales tax revenue in FY15 is attributed to not only an improving economy but also the expansion of the sales tax base by the General Assembly.

Chart 7 also demonstrates how difficult it can be to predict Sales Tax revenue as the County has realized excess Sales Tax revenue compared to Budget five of the past ten years and received less revenue than budgeted four of the past ten years. FY23 is an estimate based on revenue received through February and again, it appears the County will receive excess sales tax revenue.

Chart 7 - Sales Tax Revenue (millions) by Fiscal Year



Ad Valorem Taxes

- Ad Valorem taxes account for 53.9% 57.0% of the County's General Fund revenue, compared to 57.0% in the FY23 Adopted Budget, 57.7% in the FY22 Adopted Budget, and 61.2% in the FY21 Adopted Budget. For the FY24 Recommended Budget, the total taxable value used is \$45.268 billion compared to \$43.825 billion used in the FY23 Adopted Budget.
- The collection percentage used in the FY24 Recommended Budget is 99.35% compared to 99.32% used in the FY23 Adopted Budget. North Carolina General Statute 159-13(6) allows counties to use the collection rate that was realized as of the most recently completed full year (Fiscal Year 2022).
- The revenue generated by the Ad Valorem Property Tax is projected to be \$304,830,681 based on a tax rate
 of 67.78¢ and the collection rate of 99.35%. Chart 8 provides the property tax revenue calculation for FY24.

Chart 8 - Property Tax Revenue Calculation

FY24 Values - 5/1/23		\$45,267,784,600
Total Property Tax Levy 2023-2024		\$306,825,044
Total Property Tax Levy @ 99.35%		\$304,830,681
	1¢ Equivalent =	\$4,497,354

- The Fiscal Year 2023-2024 Recommended Budget includes an Ad Valorem Property Tax Rate of 67.78¢, the same tax rate included in the Fiscal Year 2022-2023 Adopted Budget.
- As mentioned previously, the County's Ad Valorem Property Tax Rate is essentially comprised of five (5) different rates: 1) 56.28¢ the rate to provide County services; 2) 4.30¢ the rate for the 2006 and 2008 Education Debt Leveling Plans (EDLP) implemented to pay debt service on \$250 million of 2006 voterapproved Education bonds and \$62.5 million of 2008 voter-approved debt; 3) 0.55¢ the rate for the Library Debt Leveling Plan (LDLP) established to pay debt service on the 2010 Library Bonds; 4) 5.45¢ the rate for

the November 2016 Bond Referenda for Public Improvement bonds for WSFCS, FTCC, and Parks; and 5) 1.20¢ - the rate for the new Court Facility that is being built to replace the current Hall of Justice. The chart below provides an overview of the history of the Ad Valorem Property Tax Rate in Forsyth County over the past ten years.

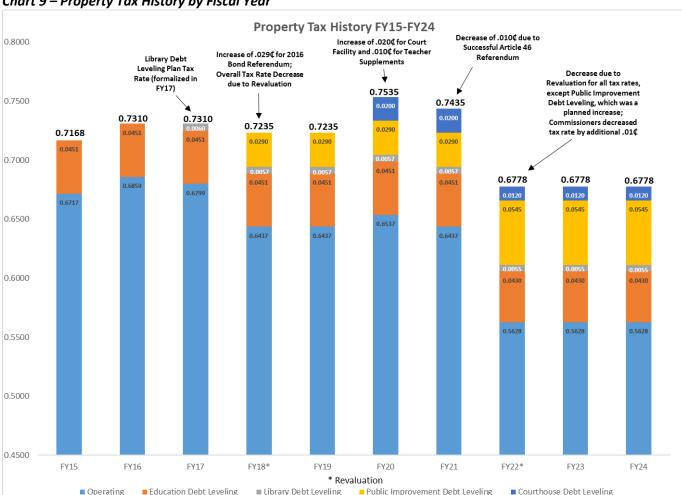


Chart 9 - Property Tax History by Fiscal Year

Debt Leveling, Lottery Funds, and Debt Service Revenue

- Debt leveling is a concept by which the County dedicates a portion of the tax rate to apply to debt service for a particular purpose. The County has four debt leveling plans in place: the 2006 Education Debt Leveling Plan (EDLP) and 2008 Education Debt Leveling Plans are merged together at 4.30¢, the 2015 Library Debt Leveling Plan at 0.55¢, the 2016 Public Improvement Bond Debt Leveling Plan at 5.45¢, and the Court Facilities Debt Leveling Plan at 1.20¢.
- The FY24 Recommended Budget anticipates \$3,650,000 in lottery funds through a transfer from the State Public School Building Capital Fund (if lottery funds were distributed based on the statutory allocation when the General Assembly approved the lottery, the County would be projected to receive over \$7 million).
- The final revenue source with Debt Service is Intergovernmental Revenue from the Qualified School Construction Bond Federal credits and a payment from the City of Winston-Salem for their portion of the debt service cost for the First and Chestnut Parking Deck.

Fund Balance Appropriated

- The FY24 Recommended Budget includes \$15,031,271 of Unreserved Fund Balance and will be the target for reversions from departments at the end of the fiscal year.
- The Board of Commissioners set a policy that requires the County to maintain undesignated fund balance equal to 14% of expenditures of the subsequent year's budget. With the FY24 Recommended Budget totaling \$569,204,417, the County will require \$79,688,618 to be reserved in fund balance.

EXPENDITURE AND COUNTY DOLLAR CHANGES

Personal Services (salaries and benefits) affect almost all departments of Forsyth County government. The FY24 Recommended Budget includes significant increases in this area due to the implementation of the Lockton study in FY23, Performance Pay increases, increases in retirement, and potential comp and class adjustments.

Employee Compensation Adjustment

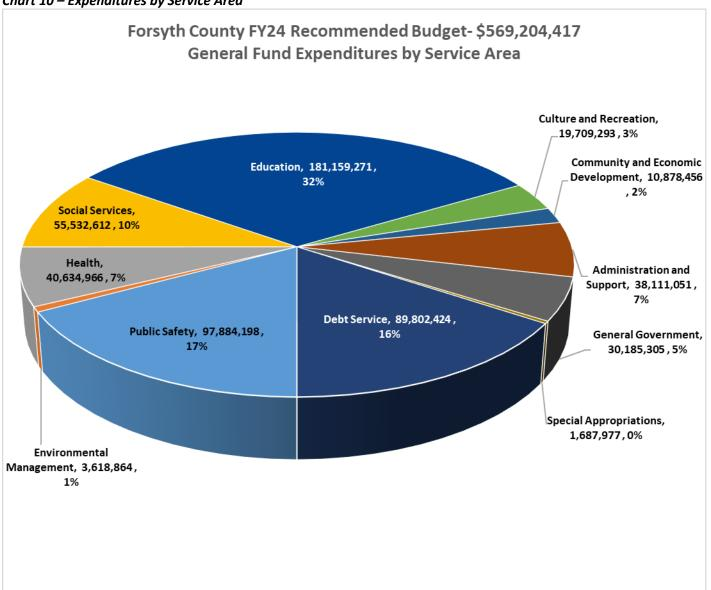
- Employee Benefits
 - Health Insurance is increasing 1.5% while Dental costs are not projected to increase in FY24.
 Included in the employee health and dental plans are Retirees who may remain on the County's health plan and are treated like an employee until they reach the age of 65 if they have 20 years of service. Revenue from Retirees reflects the employee share of the health plan paid by retirees.
- Performance Adjustments
 - The FY24 Recommended Budget assumes average performance adjustments of approximately 3.63%, with a range of 1% 6%, which is an increase over the current year budget that has a range of 1% 5%. The percentage for performance adjustments is based upon employee ratings from the annual performance reviews. This percentage is applied to the market rate of an employee's position class. The total budgeted amount for Performance Adjustments plus benefits is \$2,681,160.
- Compensation/Classification Adjustments
 - The FY24 Recommended Budget also includes \$2,800,000 for compensation and classification adjustments for positions across all County departments.
- 401(k) for Non-Law Enforcement Employees
 - The FY24 Recommended Budget continues to fund the 2.5% 401(k) contribution for all non-law enforcement employees. The benefits of the 401k plan include: transferability, interest accrual, employee contribution of pre-tax dollars, the ability to roll other retirement plans into a 401(k), and retirement planning. Sworn law enforcement employees receive a statutorily required 5% employer 401(k) contribution.
 - There is an Alternate Service Level request for an additional 2.5% 401(k) contribution so that all Forsyth County employees are receiving the same contribution. The 401(k) contributions are reflected in each departmental budget.

EXPENDITURES BY SERVICE AREA

The following section of the Overview of Changes provides information on the different service areas of Forsyth County and how they make up the FY24 Recommended Budget. As evidenced in the chart below, Education, Public

Safety, and Debt Service are the largest service areas in terms of expenditures. Social Services and Health, two critical components of County government, are the next two largest services areas.

Chart 10 - Expenditures by Service Area



Public Safety Service Area

One of the goals of the County is to provide a safe community for the public. Each department within this service area plays a key role in the County meeting this objective.

The Public Safety Service Area includes the Animal Shelter, Emergency Management, the Sheriff's Office, Emergency Services, and the Family Justice Center. The recommended budget for this service area is 17.2% of the General Fund budget or \$97,884,198. The Sheriff's Office and Emergency Services account for the majority of expenses and revenues in the Public Safety Service Area.

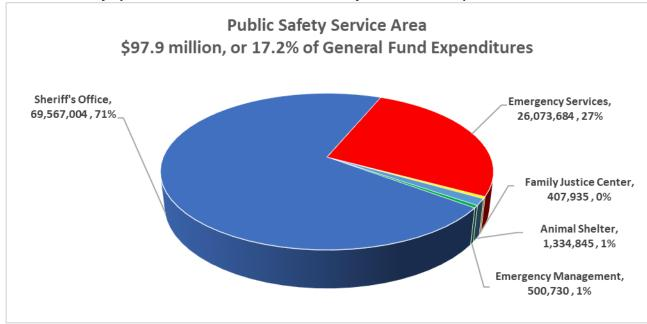


Chart 11 - Public Safety Service Area - \$97.9 million - 17.2% of General Fund Expenditures

Sheriff's Office

- The Sheriff's Office makes up 71.1% of the Service Area. The FY24 Recommended Budget for the Sheriff's Office reflects a \$528,388 decrease in net County dollars compared to the FY23 Adopted Budget. This decrease is slightly misleading as Personal Services are increasing \$2,675,954, or 5.4% while Operating Costs are decreasing by \$2,435,671.
- Significant factors affecting the Sheriff's Office FY24 Recommended Budget include the shift of Animal Shelter operations to a separate department. The County has contracted with the Forsyth Humane Society for the custody and care of dogs and cats with this contract managed by the Sheriff's Office from January 1, 2018 to March 31, 2023. The Humane Society requested a 207% budget to budget increase to continue this service and the decision was made to terminate the agreement. The elimination of this cost from the Sheriff's Office amounted to an approximate \$800,000 in savings to the Sheriff's Office budget. Another significant factor impacting the reduction in Operating Costs is a contract with P&G Security for a staffing agreement to help with recruitment and retention issues in the Law Enforcement Detention Center. This contract has been funded for the past year using salary savings and is not included in Operating Costs but will be authorized for FY24 using salary savings as necessary. The last factor impacting the Sheriff's Office Operating Costs is the shift of Claims from the department's budget to Non-Departmental.
- The Sheriff's Office submitted several Alternate Service Level requests, which can be found in the appendices.

Animal Shelter

As mentioned above, the Animal Shelter has shifted from the Sheriff's Office to a separate department due
to the decision by the Humane Society to terminate their agreement with the County. As such, Animal
Shelter operations account for 1.4% of this service area with \$1,334,845 in expenditures, offset by \$141,000
of revenue.

• The Animal Shelter includes 15 positions, four of which shifted from the Sheriff's Office.

Emergency Services

- The Emergency Services department consists of Fire, 911 Communications, Interagency Communications, and Emergency Medical Services and makes up 26.6% of the Service Area.
- The FY24 Recommended Budget for Emergency Services reflects a \$276,265, or 2.6% increase in net County dollars. Expenditures are increasing \$1,988,877 over the FY23 Adopted Budget, largely due to increases in Personal Services as well as the shift of Interagency Communications to the department. However, revenue is also increasing, based on increased Charges for Services, which reduces net County dollars.
- FY24 marks the second year of facilitating Winston-Salem Fire Department dispatch and call taking in 911
 Communications. Eight Full-Time Telecommunicators were included in the FY23 Adopted Budget with the
 full cost funded by the City of Winston-Salem in FY23 and the County taking on more of the cost each year
 over the next four years. As such, the City of Winston-Salem is paying for 80% of these positions in FY24.
- The Mobile Integrated Healthcare Program (MIHP) where Paramedics provide wellness checks, triage and management for high risk patients and frequent emergency service callers who make repeated emergency department visits is funded again through the use of Behavioral Health Services dollars. One goal of the program is to improve stability and recovery of high-risk patients, thus minimizing unnecessary use of emergency department and ambulance services. Many patients treated through this program are dealing with mental health issues, so the cost of this program is being absorbed in the County allocation for Behavioral Health Services. In the Behavioral Health Services description, a contra expense is included to account for the expenditures for this program in Emergency Services.
- The shift of Interagency Communications to Emergency Services increases expenditures by \$524,577 but
 also increases revenue by \$374,635. A cost that has been included in Interagency Communications for the
 past several years has been the maintenance agreement with Motorola Communications for the 800 MHz
 system. With the new system being under warranty, this cost is not needed in FY24.

Bridges to Hope Family Justice Center

The Bridges to Hope Family Justice Center FY24 Recommended net County dollars are increasing \$31,425.
 Expenditures are actually decreasing in FY24, but \$50,000 of revenue the County had received in revenue from the State of North Carolina is not anticipated for FY24. Expenditures tied to that revenue are not in the FY24 budget either.

Environmental Management Service Area

The Environmental Management Service Area consists of Environmental Assistance and Protection (EAP) and the City/County Inspections division of City/County Planning and Community Development. This service area makes up \$3,618,864, or 0.6% of the FY24 Recommended Budget.

Environmental Management Service Area \$3.6 million, or 0.6% of General Fund Expenditures

Environmental Assistance and Protection, 2,989,114, 83%

Chart 12 - Environmental Management Service Area - \$3.6 million - 0.6% of General Fund Expenditures

Environmental Assistance and Protection

- Environmental Assistance and Protection represents the largest portion of this service area at 82.6%. Net County dollars are increasing \$62,051, or 3.2%.
- The main cost drivers of the Budget are Personal Services due to annualized increases and increases in the Waste Management contract to manage the three recycling sites in the County.

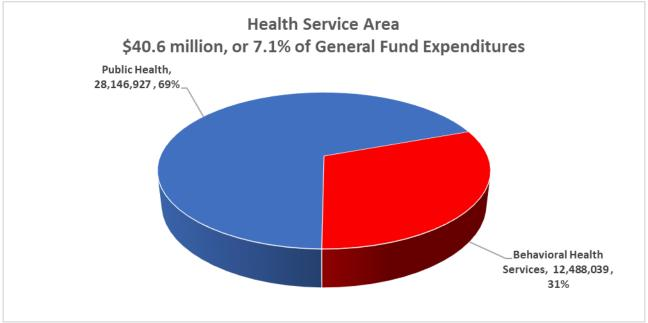
Inspections

Inspections is a joint City/County program administered by the City of Winston-Salem through the
City/County Cooperative Financing Agreement. This agreement outlines the formula or methodology by
which the costs for the City and County are split. The methodology takes into account revenue received
from both City inspections and County inspections and net expenses are then divided up.

Health Service Area

The Health Service Area consists of Public Health and Behavioral Health Services. The service area makes up 7.1%, or \$40,634,966 of the FY24 Recommended Budget.

Chart 13 - Health Service Area - \$40.6 million - 7.1% of General Fund Expenditures



Behavioral Health Services

- The budget for Behavioral Health Services is drastically different from prior years due to the shift of Pharmacy costs and the FROST program from Public Health as well as expanded resources that have been made available to the County to address behavioral health.
- The County has allocated \$4,026,677 of Maintenance of Effort dollars included in behavioral health services since the merger of CenterPoint Human Services and Cardinal Innovations. These funds have been used at the discretion of the County to provide various services by contracting with outside agencies as well as funding County-managed programs such as the Stepping Up program and the Mobile Integrated Healthcare Program.
- Effective November 1, 2021, Partners Health Management began managing intellectual/developmental disability, mental health and substance use care for residents who receive specialized Medicaid and Statefunded services and moved from Cardinal Innovations. The Board of Commissioners made this decision after determining Cardinal provided inadequate levels of service to County residents.
- In April 2022, the Board of Commissioners approved the creation of a full-time position to better manage
 the allocation of County funding as well as the increased resources coming to the County from the State of
 North Carolina and from the Opioid settlement.
- For FY24, the cost of the Pharmacy has shifted from Public Health, along with revenues associated with the operation of the pharmacy. In addition to the Pharmacy, the FROST program has shifted to Behavioral Health.
- Additional resources that are available to the County to address behavioral health include \$12,500,000 allocated from the State of North Carolina as part of the 2022 state budget. The FY24 Recommended Budget includes \$6,019,000 in revenue from these funds in a budget reserve until a decision is made on how to allocate them.

- In addition to the funds from the State of North Carolina, the County anticipates receiving \$19.7 million from the Opioid Settlement and these expenditures are captured in a Special Revenue Fund.
- Other Behavioral Health expenditures that are not captured in Behavioral Health include the Mobile Integrated Healthcare Program in Emergency Services and two behavioral health projects in the Law Enforcement Detention Center.
- The County is also contracting with several agencies to provide services and a full list of the allocations can be found in the General Fund section of the document.

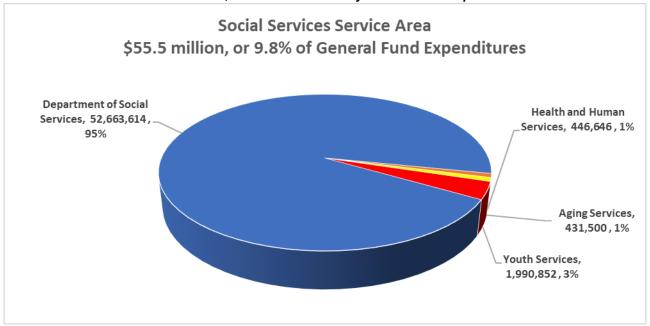
Public Health

- The FY24 Recommended Budget for Public Health makes up 69.3% of the Health Service Area. For FY24, net County dollars are increasing \$419,798, or 2.9% over the FY23 Adopted Budget. Expenditures are decreasing \$4,544,688 and revenue is decreasing by \$4,964,486.
- The shift of Pharmacy to Behavioral Health accounts for \$3,124,206 of the \$4,544,688 decrease in expenditures and \$2,764,000 of the \$4,964,486 decrease in revenue.
- The department submitted several Alternate Service Level requests and additional information on these requests can be found in the appendices.

Social Services Service Area

The Social Services Service Area is comprised of Health and Human Services, Social Services, Aging Services, and Youth Services. This service area accounts for 9.8% of the FY24 Recommended Budget, or \$55,532,612. The Department of Social Services (DSS) makes up most (94.8%) of this area.

Chart 14 - Social Services Service Area - \$55.5 million - 9.8% of General Fund Expenditures



Social Services

- The Department of Social Services (DSS) FY24 Recommended Budget reflects a net County dollar increase of \$1,901,923 over the FY23 Adopted Budget. This year-over-year increase is based on expenditure increases of \$3,313,758 offset by increases in revenue of \$1,411,835.
- Personal Services is increasing \$1,815,318, or 5.2%.
- Due to the number of children entering Foster Care, there is funding in Behavioral Health Services that may be transferred to the Department of Social Services if needed.

Aging Services

- Aging Services makes up 0.8% of the Social Services Service Area and consists of the County's appropriation
 for Senior Services' Meals-on-Wheels program, funding to the Shepherd's Center (Winston-Salem and
 Kernersville), and funding to reimburse the County's delegate to the Senior Tar Heel Legislature Conference.
 For FY24, the Shepherd's Center and Senior Services submitted Alternate Service Level requests for
 additional County funds, which are discussed in the Alternate Service Level section of the appendices.
- While not included in Aging Services, the commitment to the elderly on the Board of Commissioners can also be measured by support to the In-Home Aide program funded through the Department of Social Services.

Youth Services

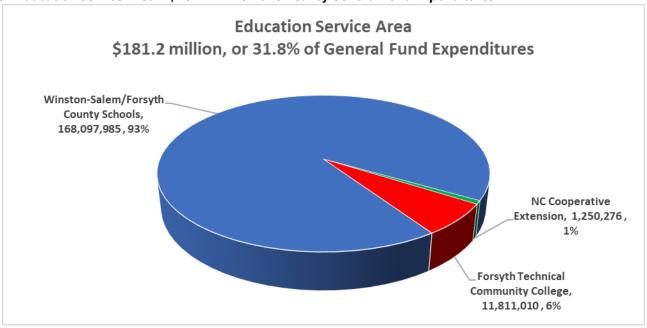
• Youth Services makes up 3.6% of the Social Services Service Area. Expenditures reflected in Youth Services are for payments to youth detention facilities outside the County for housing Forsyth County juveniles and for pass-through funds for the Juvenile Crime Prevention Council (JCPC). Youth Services net County dollars are increasing \$105,000, or 11.1%. The cost to house a youth in a facility is increasing from \$135 per night to \$150 per night in FY24.

Education Service Area

The Education Service Area comprises 31.8% or \$181,159,271 of the FY24 Recommended Budget. The Winston-Salem/Forsyth County Schools (WSFCS), Forsyth Technical Community College (FTCC), and NC Cooperative Extension make up the service area but the most significant expenditure within this service area is the local appropriation to the Winston-Salem/Forsyth County Schools.

Chart 15 demonstrates how funding in the education service area is allocated across these three organizations.

Chart 15 - Education Service Area = \$181.2 million or 31.8% of General Fund Expenditures



NC Cooperative Extension

- Chart 15 illustrates that North Carolina Cooperative Extension accounts for a very small portion (0.7%) of the total appropriation for the Education Service Area (\$181,159,271) for FY24.
- The FY24 Recommended Budget for NC Cooperative Extension reflects a net County dollar increase of 5.2% or \$50,619 over the FY23 Adopted Budget. This increase is based on increased expenditures of \$109,322 and increased revenues of \$58,703.
- NC Cooperative Extension submitted one Alternate Service Level which can be found in the appendices.

Forsyth Technical Community College

 Forsyth Technical Community College (FTCC) represents 6.5% of the Service Area. Net County dollars are increasing \$317,422, or 2.8% in the FY24 Recommended Budget when compared to the FY23 Adopted Budget.

Winston-Salem/Forsyth County Schools

• The Winston-Salem/Forsyth County School System makes up 92.8% of the Service Area. For Fiscal Year 2023-2024, Winston-Salem/Forsyth County Schools requested an increase of \$16,352,641 over the FY23 Adopted Budget, primarily related to pay and benefit increases anticipated to be included in the State budget as well as salary adjustments for classified staff, increases in their custodial contract, and increases related to School Resource Officers. The FY24 Recommended Budget is \$168,097,983, an increase of \$7,239,704, or 4.5% over the FY23 Adopted Budget. This recommendation is based on the funding formula, without the Enrollment Factor which would have resulted in decreased funding. The formula is shown below.

Chart 16 – Funding Formula for WSFCS

FY 2024 Formula	
Current Expense - FY23	\$ 155,156,825
Capital Outlay	\$ 5,701,456
Subtotal	\$ 160,858,281
Less Transfer to CM CPO	(\$1,735,000)
Less Article 46	(\$18,933,911)
Total - Base Starting Point for Schools	\$ 140,189,370
<u>Factors</u>	
Resource Factor	4.20%
Resource Factor \$ +/-	\$5,891,216
Transfer to Capital Maintenance CPO	\$1,735,000
Article 46 Projection	\$20,282,397
FY24 Budget = Starting Point + Resource Factor + Transfer	
to CM CPO + Article 46 Projection = \$168,097,983	
Current Expense - FY24	\$ 162,396,527
Capital Outlay - FY24	\$ 5,701,456
Total Allocation for FY24	\$ 168,097,983

- The actual General Fund expenditures for WSFCS are greater than the \$168.1 million shown in *Chart 9*. In Debt Service, approximately \$62.4 million of the budget for Debt Service is directly related to debt associated with school construction bonds issued over the years. Showing debt service payments for school-related bonds on the same page as the current expense appropriation provides a more accurate picture of the level of support the County provides to the School System and this can be found in the Program Summary in the General Fund section of the budget document.
- Additionally, in FY11, Forsyth County Commissioners approved the creation of a Schools Capital
 Maintenance Capital Projects Ordinance to fund routine, lifecycle maintenance and repairs. The purpose of
 the capital projects ordinance is to ensure a consistent revenue stream to fund the County's statutory
 responsibility for school buildings. The sources of funding for the annual projects ordinance are 2/3rds
 bonds (issued every other year) and an annual appropriation from the General Fund. For FY24, \$1,735,000
 of the Schools appropriation will be transferred to the 2022 WSFCS Capital Maintenance Capital Projects
 Ordinance to continue this arrangement.
- Per Pupil Spending is used most often when discussing school funding. The FY24 Recommended Budget increases per pupil spending to \$4,409 per pupil (based on a projected average daily membership of 52,270 (non-Charter School) students per the North Carolina Department of Public Instruction (NCDPI) forecast compared to total spending including debt service. Graph 1 provides a ten-year view of the local spending per pupil for the WSFCS System.

Total Local Spending (Current Expense, Capital Outlay, and Debt Service) per Pupil, FY15-FY24 \$5,000 55,500 54,906 55,000 54,552 54,471 \$4,500 54,500 \$4,409 54,174 54,042 Per Pupil Expenditures 53,701 54,000 of Students 54,119 \$4,003 \$4,000 53,777 53,500 \$3,73 53,000 52,500 un 52,000 N 53,111 \$3,446 \$3,500 \$3,432 \$3,000 51,500 \$3,116 \$3,073 \$2,965 \$2,956 \$2,940 51,000 \$2,500 50,500 FY15 FY16 FY17 FY18 FY19 FY20 FY21 FY22 FY23 FY24 Per Pupil \$ ——ADM

Graph 1- Ten-year History of Total Local per Pupil Spending

Culture & Recreation Service Area

The Culture and Recreation Service Area is comprised of two departments: Library and Parks. This service area makes up \$19,709,293, or 3.5% of the FY24 Recommended Budget.

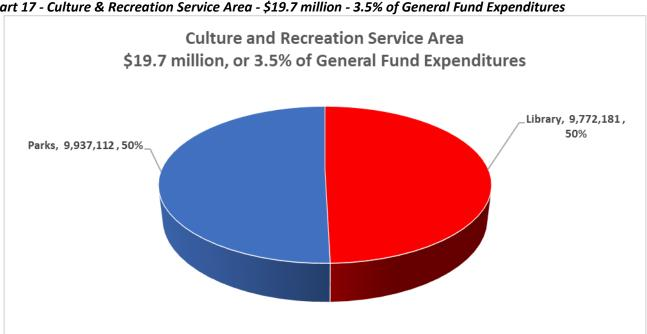


Chart 17 - Culture & Recreation Service Area - \$19.7 million - 3.5% of General Fund Expenditures

Library

• The Library makes up 49.6% of the Culture and Recreation Service Area. The FY24 Recommended Budget for the Library System reflects a net County dollar increase of \$731,741 or 8.6% over the FY23 Adopted Budget. The increase is driven largely by increased expenditures of \$833,273, of which\$765,757 are related to Personal Services.

Parks

- The Parks Department makes up 50.4% of the Culture and Recreation Service Area in the FY24 Recommended Budget and reflects a \$556,4551 net County dollar increase over the FY23 Adopted Budget.
- The driver of the net County dollar increase is Personal Services increases of \$797,447.
- The County strives to operate commercial aspects of Tanglewood Park as an Enterprise activity where revenues offset expenditures, much like a business. The chart on the following page demonstrates the enterprise activities at Tanglewood Park.

Community & Economic Development Service Area

The Community & Economic Development Service Area consists of Community and Economic Development, Planning, and the Smith Reynolds Airport. This service area makes up \$10,878,456 or 1.9% of General Fund expenditures in the FY24 Recommended Budget.

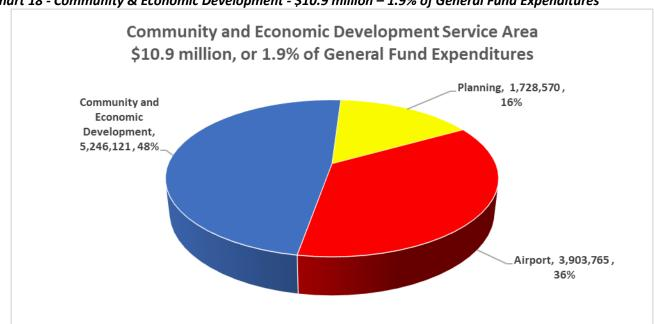


Chart 18 - Community & Economic Development - \$10.9 million - 1.9% of General Fund Expenditures

Community and Economic Development

 Community and Economic Development makes up 48.2% of this Service Area. The FY24 Recommended Budget for Community and Economic Development reflects a net County dollar increase of \$552,025, driven largely by increased Payments to Other Agencies related to economic development incentive payments.

Planning & Community Development

• There is an increase of \$156,070 or 9.9% in expenditures for Planning in the FY24 Recommended Budget. This is a joint City/County department administered by the City of Winston-Salem through the City/County Cooperative Financing Agreement.

Airport

- In Fiscal Year 2019, the Board of Commissioners voted to transition the Smith Reynolds Airport to a County department in an effort to provide assistance in realizing better efficiencies of operations and make it more of an economic development driver for the area.
- Revenue for Smith Reynolds Airport includes lease income, space rental, reimbursements for utilities, and commissions and is projected to be \$3,903,765 for FY24.
- The Federal Aviation Administration prohibits the use of airport revenue for purposes other than an
 airport's capital or operating costs, so expenditures are budgeted at \$3,903,765 as well, although this
 includes a Budget Reserve of \$572,269 to account for expenditures budgeted lower than projected revenue.
- Debt Service for the Airport totals \$1,221,412 in Fiscal Year 2023-2024.

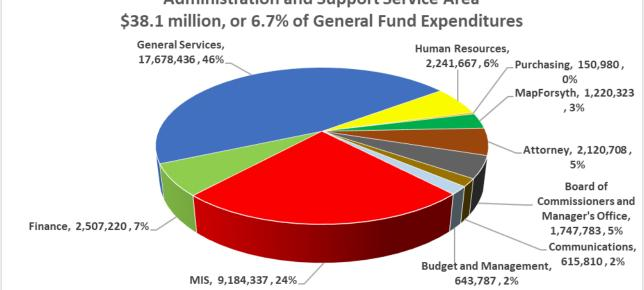
Administration & Support Service Area

The Administration and Support Service Area is comprised of the following departments: Budget & Management, Management Information Services (MIS), Finance, General Services, Human Resources, Purchasing, MapForsyth, County Attorney, County Manager & Commissioners, and Communications. This service area comprises \$38,111,051 or 6.7% of the FY24 Recommended Budget.

Chart 19 - Administration & Support Service Area - \$38.1 million - 6.7% of General Fund Expenditures

Administration and Support Service Area

\$38.1 million, or 6.7% of General Fund Expenditures



Budget and Management

Budget and Management makes up 1.7% of the Administration and Support Service Area. The FY24
Recommended Budget for the Budget and Management Office reflects a net County dollar increase of
\$7,267 or 1.1% over the FY23 Adopted Budget.

Management Information Systems (MIS)

- The MIS FY24 Recommended Budget reflects a net County dollar increase of \$1,736,487 or 23.3% over the FY23 Adopted Budget.
- The increase in net County dollars is driven by the shift of the cost of the new Enterprise Resource Planning system from Finance. In addition to this shift, the cost of multi-factor authorization is increasing significantly in this budget as every County employee will need access to the new ERP/HCM system for payroll purposes.

Finance

- Finance makes up 6.6% of the Administration and Support Service Area. The FY24 Recommended Budget for the Finance department reflects a net County dollar decrease of \$1,067,517 or 32.2% from the FY23 Adopted Budget.
- As mentioned earlier, the cost of the new Enterprise Resource Planning system has been shifted to MIS resulting in a reduction of \$650,000.
- Another significant driver of the decrease is the shift of Risk Management to Human Resources. This shift moved three positions to Human Resources as well as four contracts.

General Services

- The FY24 Recommended Budget for General Services reflects a net County dollar increase of \$1,154,038 or 7.5% over the FY23 Adopted Budget.
- Significant drivers of this increase are related to increases in Personal Services of \$604,752, or 8.3%, along with an increase of \$213,000 for Gasoline due to high fuel prices.

Human Resources

 Human Resources makes up 5.9% of the Administration and Support Service Area and reflects a \$587,142, or 35.6% increase over the FY23 Adopted Budget. This increase is driven by the shift of Risk Management from Finance.

Purchasing

- Purchasing is a joint City/County department administered by the City of Winston-Salem through the
 City/County Cooperative Financing Agreement where the County pays a portion of this department's costs
 based on a percentage of work completed by the Purchasing Department compared to the amount of work
 performed for the City of Winston-Salem.
- Expenditures are decreasing by \$1,060 in FY24.

MapForsyth

- MapForsyth is a joint City/County department administered by the County through the City/County Cooperative Financing Agreement.
- The net County dollar change in the FY24 Recommended Budget is an increase of \$214,146 or 8.8%. The
 increase is largely due to increases in Personal Services in addition to the shift of ESRI license costs from
 MIS and the inclusion of an oblique imagery project.

Attorney

• The net County dollar impact for FY24 for the Attorney's Office is an increase of \$167,917, or 8.6%. This increase is driven by Personal Services.

County Commissioners/Manager

• The FY24 Recommended Budget reflects a net County dollar decrease of \$151,589 or -8.0% from the FY23 Adopted Budget. This decrease is driven by the establishment of a new Communications department that was funded in the County Commissioners and Manager's Office in the FY23 Adopted Budget. Additionally, Internal Audit will not fill a vacant position until January 2024.

Communications

- As mentioned above, the FY23 Adopted Budget included \$226,272 in the County Commissioners and Manager's Office for a Communications/Marketing office.
- These funds were shifted out of the County Commissioners and Manager's Office during FY23 and four positions from MIS were transferred to this office as well.

General Government Service Area

The General Government Service Area includes the following departments: Non-Departmental, Register of Deeds, Board of Elections, and Tax Administration. This service area comprises \$30,185,305, or 5.3% of the FY24 Recommended Budget.

General Government Service Area
\$30.2 million, or 5.3% of General Fund Expenditures

Non-Departmental,
18,213,070,60%

Register of Deeds,
1,583,769,5%

Tax Administration,
8,157,297,27%

Chart 20 - General Government Service Area - \$30.2 million - 5.3% of General Fund Expenditures

Board of Elections

• The Board of Elections makes up 7.4% of the General Government Service Area. Net County dollars are increasing \$135,495, or 6.9% over the FY23 Adopted Budget.

Register of Deeds

• The FY24 Recommended Budget for the Register of Deeds office is a net County dollar decrease of \$523,432 or 13.7% from the FY23 Adopted Budget, driven by increased revenue related to Excise Stamps and Recording Fees as well as additional Automation Fund Balance being appropriated.

Tax Administration

 For the FY24 Recommended Budget, net County dollars are increasing \$175,633, or 2.8%, driven by increases in Personal Services, Legal Fees, and Online Services, offset by an increase in Property Tax Collection revenue.

Non-Departmental

- This is an organizational unit set up to account for county-wide expenses and revenue not related to any
 particular department. In addition, most transfers out of the General Fund are captured in NonDepartmental as well.
- An offset for Salary Savings or salary slippage is included here. Salaries are budgeted at 100% even though there will be vacancies during the year. To account for vacancies, Salary Savings are budgeted at negative \$4,000,000.
- Also included in Non-Departmental are costs associated with county-wide performance adjustments, unemployment costs, Retiree Hospitalization costs, funds for scrap tire and solid waste collection (offset with revenue), Prior Year Encumbrances, and Contingency funds.

• Another significant change for FY24 is the shift of Claims costs from every department into Non-Departmental.

Special Appropriations

Special Appropriations consists of funding to various community agencies by the County and represents 0.3% of the FY24 Recommended Budget.

As mentioned earlier, no organization has been allocated funding in Special Appropriations but \$1,319,927 is set aside in a budget reserve for the Board of Commissioners for requests from outside organizations.

Summary

There is a benefit of looking at changes to County dollars on a departmental basis to better understand changes to the annual budget. The charts below demonstrate the ten largest increases in net County dollars and the decreases in net County dollars.

Chart 21 - Top Ten Net County Dollar Increases

Top Ten County Dollar Increases	FY23 to	FY23 to FY24		
<u>Department</u>	\$ Change	% Change		
Winston-Salem/Forsyth County Schools	7,239,704	4.5%		
Social Services	1,901,923	8.8%		
Management Information Services	1,736,487	23.3%		
Debt	1,516,049	2.0%		
Animal Control	1,193,845	New Dept.		
General Services	1,154,038	7.5%		
Library	731,741	8.6%		
Communications	615,810	New Dept.		
Human Resources	587,142	35.6%		
Parks	556,451	15.5%		

• From the chart above, these increases reflect the County's commitment to its core mission to provide a community that is educated, safe, and pleasant in which to live.

Chart 22 -Net County Dollar Decreases

County Dollar Decreases	FY23 to FY24		
<u>Department</u>	\$ Change	% Change	
Purchasing	(1,060)	-0.7%	
Aging Services	(5,000)	-1.1%	
Health and Human Services	(6,127)	-1.4%	
Special Appropriations	(131,880)	-7.2%	
County Commissioners and Manager	(151,589)	-8.0%	
Register of Deeds	(523,435)	13.7%	
Sheriff	(528,388)	-0.9%	
Interagency Communications	(604,944)	-100.0%	
Finance	(1,067,517)	-32.2%	
Non-Departmental	(17,298,641)	4.1%	

As reflected in many of the charts and throughout this overview, the FY24 Recommended Budget was developed carefully with an acknowledgment of departmental needs to deliver critical County services.

Department managers and staff should be commended in their continued efforts to provide excellent customer service at the same high level within available resources. The FY24 Recommended Budget outlines how the County will provide services and carry out the mission of cooperatively supporting and maintaining a community which is safe and healthy, convenient and pleasant to live in, with educational, cultural, and economic opportunities for all.

FUTURE BUDGET PROJECTIONS			
	FY 2024	FY 2025	FY 2026
	Recommended	Projection	Projection
Expenditures			(revaluation)
Public Safety	97,884,198	99,352,461	101,339,510
Environmental Management	3,618,864	3,745,524	3,876,618
Health	40,634,966	41,530,458	42,445,684
Social Services	55,532,612	55,810,275	56,089,326
Education	181,159,271	187,499,845	194,062,340
Culture and Recreration	19,709,293	20,054,206	20,405,154
Community & Economic Development	10,878,456	11,204,810	11,540,954
Administration and Support	38,111,051	39,063,827	40,040,423
General Government	30,185,305	30,336,232	30,487,913
Debt Service	89,802,424	84,556,138	83,941,471
Special Appropriations	1,687,977	1,713,297	1,738,996
Total Expenditures	569,204,417	574,867,073	585,968,390
Revenues			
Public Safety	26,220,068	26,875,570	27,547,459
Environmental Management	1,355,035	1,382,136	1,409,778
Health	22,736,557	23,419,317	24,122,580
Social Services	30,037,970	30,638,729	31,251,504
Education	218,323	226,508	235,000
Culture and Recreation	6,306,055	6,432,176	6,560,820
Community & Economic Development	6,040,765	6,070,969	6,101,324
Administration and Support	1,690,669	1,699,122	1,707,618
General Government	461,169,324	461,927,565	467,502,583
Debt Service	13,429,651	16,194,981	19,529,725
Total Revenues	569,204,417	574,867,073	585,968,390
Primary County Dollars			
Current Year Property Taxes	304,830,681	311,359,834	325,241,449
Other Ad Valorem Taxes	2,050,000	2,050,000	2,050,000
Other Taxes	1,385,000	1,400,000	1,425,000
Sales Taxes	108,339,384	109,964,475	111,613,942
Earnings on Investments	5,250,000	5,000,000	4,000,000
Fund Balance Appropriated	15,031,271	16,654,610	16,938,052
Total Primary County Dollars	436,886,336	446,428,918	461,268,443
Debt Information			
Debt Service Payments	88,205,483	84,556,138	83,941,471
Debt Service % of Budget	15.5%	14.7%	14.3%

FUTURE BUDGET PROJECTIONS		GENI	ERAL FUND
	FY 2027	FY 2028	FY 2029
	Projection	Projection	Projection
Expenditures			
Public Safety	104,379,695	107,511,086	110,736,419
Environmental Management	4,012,299	4,152,730	4,298,075
Health	43,381,080	44,337,089	45,314,167
Social Services	56,369,773	56,651,622	56,934,880
Education	200,854,522	207,884,430	215,160,385
Culture and Recreration	20,762,244	21,125,584	21,495,281
Community & Economic Development	11,887,183	12,243,798	12,611,112
Administration and Support	41,041,434	42,067,469	43,119,156
General Government	30,640,352	30,793,554	30,947,522
Debt Service	72,995,670	68,377,598	68,323,523
Special Appropriations	1,765,081	1,791,557	1,818,431
Total Expenditures	588,089,334	596,936,518	610,758,951
Revenues			
Public Safety	28,236,145	28,942,049	29,665,600
Environmental Management	1,437,974	1,466,733	1,496,068
Health	24,846,961	25,593,094	26,361,633
Social Services	31,876,534	32,514,065	33,164,346
Education	243,810	252,951	262,434
Culture and Recreation	6,692,036	6,825,877	6,962,394
Community & Economic Development	6,131,830	6,162,489	6,193,302
Administration and Support	1,716,156	1,724,737	1,733,361
General Government	467,280,513	473,729,013	481,132,578
Debt Service	19,627,374	19,725,511	23,787,235
Total Revenues	588,089,334	596,936,518	610,758,951
Primary County Dollars			
Current Year Property Taxes	329,250,568	338,855,197	347,597,662
Other Ad Valorem Taxes	2,050,000	2,050,000	2,050,000
Other Taxes	1,450,000	1,475,000	1,475,000
Sales Taxes	113,288,151	114,987,473	116,712,285
Earnings on Investments	3,000,000	2,500,000	2,500,000
Fund Balance Appropriated	17,283,153	17,637,097	18,000,127
Total Primary County Dollars	466,321,872	477,504,768	488,335,074
Debt Information			
Debt Service Payments	72,995,670	68,377,598	68,323,523
Debt Service % of Budget	12.4%	11.5%	11.2%

EXPENDITURES

General Assumptions

For FY24 and beyond, compensation increases, as well as health and other benefit increases, are included for all service areas.

<u>Personnel</u> <u>Related:</u> For FY24, an average of 3.63% for performance adjustments is included in the recommended budget. Employee health insurance is budgeted in all departments. The County contribution to the Local Government Retirement System is projected to reflect an increase in rate for General Employees & Law Enforcement Employees. General Employees retirement rate is 12.85% while the retirement contribution rate for Law Enforcement employees increases to 14.1%. For FY23 and beyond, except as noted below, 3% per year is assumed for salaries and wages increases and 3% increase in benefit related costs (health, dental, retirement).

<u>Non-Personnel</u> <u>Related</u> <u>for</u> <u>County</u> <u>Departments</u>: Except as noted below, 2.5% per year are assumed for all years after FY24.

Capital Improvement Plan - per Plan as described in CIP section of this document.

Assumptions which differ from the above are as follows:

Assumptions for Public Safety Service Area

Sheriff

Based on General Assumptions at the beginning of this section.

FY24 & Beyond The Sheriff's Office continues to struggle with recruitment and retention in the Law Enforcement Detention Center. Efforts have been made to address compensation issues and the situation will continue to be monitored.

The Sheriff's Office has several requests to enhance service as well, and these are discussed in the Alternate Service Level section of the Appendices.

Emergency Services

FY24 & Beyond

Emergency Services continues to work toward reducing Unit Hour Utilization and has requested additional positions and equipment to enhance service in EMS, Fire, and 911 dispatch.

Based on General Assumptions at the beginning of this section.

Assumptions for Health Service Area

Behavioral Health

FY24 & Beyond The County shifted from Cardinal Innovations Healthcare to Partners during Fiscal Year 2022. The FY24 Recommended Budget allocates funds based on the annual Maintenance of Effort funding allocation of \$4,026,677 the County has budgeted in prior years, as well as funds from the State and the Opioid Settlement Fund.

Assumptions for Health Service Area continued

Public Health

FY24 & Beyond The Department of Public Health has been awarded several million dollars since the onset of the COVID-19 pandemic, but revenues are decreasing. Corresponding reductions in expenditures have been made to ensure that grant-funded costs are not automatically picked up by the County.

Assumptions for Social Service Area

Department of Social Services

FY24 & Beyond DSS continues to provide quality service and meeting or exceeding mandated performance requirements and administrative responsibilities with regard to all Social Services programs. Medicaid expansion will impact the FY24 budget.

Assumptions for Education Service Area

Winston-Salem/Forsyth County School System

The FY24 Recommended Budget for the Winston-Salem/Forsyth County School System includes increased funding primarily due to the Article 46 Sales Tax. The funding formula that has been used in the past to determine the County funding level based on a combination of Resource and Enrollment factors is the basis for the FY24 Recommended Budget, although the Enrollment Factor has been removed as this would have resulted in a lower funding level for WSFCS.

FY24

The Capital Improvement Plan also includes \$8.5 million per year of 2/3rds bonds being issued every other year. In addition, there is a \$1.735 million General Fund transfer each fiscal year to assist in providing additional funding for life cycle maintenance projects.

Forsyth Technical Community College

FY24 & Beyond Assumes normal growth in students and operating costs. As new facilities open as a result of the November 2016 bond referendum, County costs will increase as the County must pay for maintenance and repairs to buildings and equipment, rent, utilities, costs of custodians, insurance, and legal fees.

Assumptions for Culture & Recreation Service Area

Parks & Recreation

FY24 & Beyond A new park is being developed in the Belews Lake area, funded through a combination of an allocation from the State of North Carolina, funding from Pay-Go, and grants. Once this park is open, additional costs will occur.

REVENUES

Assumptions for Public Safety Service Area

Emergency Medical Services

All Years EMS fees are adjusted regularly to reflect costs.

Assumptions for Health Service Area

All Years

For the most part, Public Health revenues are state and federal based to offset program expenses. Revenues are assumed to increased slightly less than Expenditures increase.

Assumptions for Social Services Service Area

All Years

For the most part, Social Services revenues are state and federal based to offset program expenses. Revenues are assumed to increased slightly less than Expenditures increase.

Assumptions for General Government Service Area

Non-Departmental

<u>Current Year Property Taxes</u> – Tax revenue on real and personal property. The amount required each year is determined by taking the difference between projected expenditures, less the total of all other revenues and appropriated fund balance. The tax rate is then determined by taking this amount, and dividing it by the amount per penny the tax base supports. The ad valorem rate for FY24 is recommended at 67.78 cents per \$100 valuation, the same rate as the FY23 Adopted Budget. One penny equivalent for FY24 is \$4,497,354.

FY24 & Beyond

Other Ad Valorem Taxes - Prior year taxes and interest on delinquent taxes.

<u>Sales</u> <u>Taxes</u> – 1.5% growth over FY23 Estimate included in FY24 Recommended Budget. Assumes 2.5% growth due to overall economic activity for FY23 and beyond. Modifications to Local Option Sales Taxes proposed by the State will need to be monitored closely.

Assumptions for General Government Service Area continued

Non-Departmental continued

<u>Fund Balance Appropriated</u> - The amount of fund balance appropriated is only a portion of the total fund balance. This is determined each year based on the ratio of the estimated amount of total Undesignated Fund Balance that will remain at the end of a given year, as a % of the subsequent year's budget. Since our goal for this percentage is 14%, as the budget grows, the unreserved fund balance also needs to grow. Each year, it is assumed we will collect approximately 99% of revenue budgeted, and spend 96% of most expenditure accounts (excluding Schools, FTCC, and Debt). It is the County's policy to allocate any Fund Balance over 14% to Pay-Go projects.

All Years

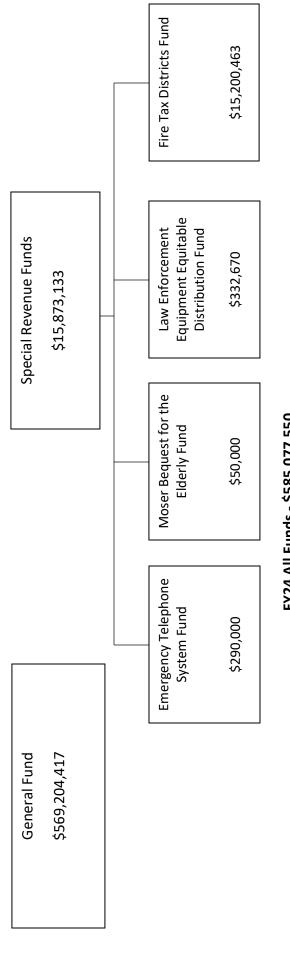
Assumptions for Debt Service

Debt Service

Debt Service revenues include federal tax credits for Qualified School Construction bonds, Lottery Proceeds and and Debt Leveling Plan reserves from Debt Leveling Tax rates set up to level out the education debt from the Fall 2006 referendum for Schools (\$250 million) and Forsyth Technical Community College (\$25 million) and the Fall 2008 referendum for Educational Facilities Bonds (\$62.5 million), the 2010 Library Bonds, the 2016 Public Improvement bonds for WSFCS, FTCC, and Parks, and Limited Obligation Bonds for construction of a new courthouse facility.

All Years





Forsyth County Annually Appropriated Funds

FY24 All Funds - \$585,077,550

- The General Fund is the general operating fund of the County. It accounts for all financial resources except those required to be accounted for in another
- The Fire Tax District Fund is used to account for property tax collections and other revenue sources for distribution to the County's twenty-two fire tax districts, three service districts, and County Overlay District.

The Law Enforcement Equipment Equitable Distribution Fund is used to provide funds from drug seizure revenue for the eradication of drug trafficking in

Forsyth County. These monies are to be used exclusively for equipment, personnel and training as designated by the Sheriff's Department.

- The Emergency Telephone System Fund is used to account for the \$0.65 per month E911 surcharge collected. The funds are to be used exclusively for costs associated with the Emergency Telephone System as identified by the N.C. 911 Board.
- O. Moser Bequest for Care of Elderly Fund is designed to provide assistance and special requests from the elderly population of Forsyth County.

SUMMARY OF ANNUALLY BUDGETED FUNDS

Below are the total resources and expenditures for all annually budgeted funds. In the General Fund, \$25.9 million in Fund Balance has been appropriated with \$8.1 million being Debt Leveling proceeds to offset debt service for bonds related to the 2016 Public Improvement bond referendum and the Courthouse Limited Obligation Bond issuance. An additional \$1.3 million in Restricted Fund Balance is associated with Behavioral Health reserves. \$15.0 million is Unreserved Fund Balance and is the target for reversions from departments.

Annually Budgeted Funds

Aimany baugeteu i anas			_			
			Emergency	Moser	Law Enforce	
		Fire Tax	Telephone	Bequest	Equitable	
	<u>General Fund</u>	<u>Districts</u>	<u>System</u>	<u>for Elderly</u>	<u>Distribution</u>	<u>Total</u>
Revenues	529,511,191	14,962,457	-	500	22,000	544,496,148
Ad Valorem Taxes	306,880,680	11,614,131	-	-	-	318,494,811
Sales Taxes	108,339,384	3,348,326	-	-	-	111,687,710
Other Taxes	1,420,000	-	-	-	-	1,420,000
Licenses & Permits	792,450	-	-	-	-	792,450
Intergovernmental	61,518,366	-	-	-	20,000	61,538,366
Charges for Services	32,505,697	-	-	-	-	32,505,697
Earnings on Investments	5,251,500	-	-	500	2,000	5,254,000
Other Revenues	12,803,114	-	-	-	-	12,803,114
Expenditures	569,204,417	15,200,463	290,000	50,000	332,670	585,077,550
Public Safety	97,884,198	15,200,463	290,000	-	332,670	113,707,331
Environmental Management	3,618,864	-	-	-	-	3,618,864
Health	40,634,966	-	-	-	-	40,634,966
Social Services	55,532,612	-	-	50,000	-	55,582,612
Education	179,424,271	-	-	-	-	179,424,271
Culture & Recreation	19,709,293	-	-	-	-	19,709,293
Community & Economic Development	10,826,266	-	-	-	-	10,826,266
Administration & Support	38,111,051	-	-	-	-	38,111,051
General Government	31,972,495	-	-	-	-	31,972,495
Debt	89,802,424	-	-	-	-	89,802,424
Special Appropriations	1,687,977	-	-	-	-	1,687,977
Revenues Over/(Under) Expenditures	(39,693,226)	(238,006)	(290,000)	(49,500)	(310,670)	(40,581,402)
Other Financing Sources/(Uses)						
Operating Transfers In						
Fire Tax Districts	3,771,455	-	-	-	-	3,771,455
Law Enforcement Equitable Distribution	332,670	-	-	-	-	332,670
State Lottery Proceeds	3,650,000	-	-	-	-	3,650,000
Pandemic Response Fund	6,064,715	-	-	-	-	6,064,715
Total Operating Transfers In	13,818,840	-	-	-	-	13,818,840
Operating Transfers to General Fund	-	(3,771,455)	-	-	(332,670)	(4,104,125)
Fund Balance Gained/(Appropriated)	(25,874,386)	(238,006)	(290,000)	(49,500)	(310,670)	(30,866,687)

All Funds

	FY 21-22 FY 22-23				FY 23-24		
_	ACTUAL	ORIGINAL	ESTIMATE	REQUEST	RECOMM.	ADOPTED	
Funding Sources							
Taxes:							
Ad Valorem	305,118,758	308,345,852	311,694,875	351,499,710	318,494,811		
Sales Taxes	107,725,307	105,188,266	112,273,408	111,687,710	111,687,710		
Occupancy Tax	990,022	1,000,000	1,000,000	1,000,000	1,000,000		
Gross Receipts	579,661	420,000	456,273	420,000	420,000		
Total Taxes	414,413,748	414,954,118	425,424,556	464,607,420	431,602,521	-	
Licenses & Permits	960,959	751,350	789,718	812,450	792,450		
Intergovernmental	47,673,516	54,690,898	47,725,418	61,514,874	61,538,366		
Charges for Services	28,144,880	29,739,646	28,911,014	32,636,341	32,505,697		
Interest Earnings	(435,172)	1,004,000	5,109,079	5,254,000	5,254,000		
Other Revenue	12,040,798	12,145,947	1,034,402	13,275,547	12,803,114		
Operating Transfers In	9,754,897	13,539,490	9,627,710	14,359,296	13,818,840		
Fund Balance	-	20,450,467	-	25,874,386	25,874,386		
Total Revenue	512,553,626	547,275,916	518,621,897	618,334,314	584,189,374	-	
Beginning Fund Balance	161,835,483	183,089,952	183,089,952	203,359,801	203,359,801		
Total Available Resources	674,389,109	730,365,868	701,711,849	821,694,115	787,549,175	-	
Evnandituras							
<u>Expenditures</u> Public Safety	95,587,161	108,241,712	96,832,769	122,465,861	109,603,206		
Environmental Management	3,443,896	3,495,408	3,415,375	4,147,555	3,618,864		
Health	25,918,666	36,111,791	26,209,900	40,687,401	40,634,966		
Social Services	42,718,621	52,124,981	46,618,235	59,100,764	55,532,612		
Education	170,173,932	171,757,823	174,679,380	188,770,918	179,424,271		
Culture & Recreation	16,090,278				19,709,293		
Culture & Recreation	10,090,278	17,994,021	12,639,139	20,699,119	19,709,295		
Community & Economic Development	8,504,694	8,165,517	8,048,976	10,941,266	10,826,266		
Administration & Support	31,418,092	34,965,873	32,854,673	38,534,416	38,111,051		
General Government	15,029,295	22,560,244	9,020,005	22,720,068	25,635,305		
Special Appropriations	1,671,824	1,819,857	1,535,162	9,958,950	1,687,977		
Operating Transfers Out	3,516,364	3,861,537	3,818,885	4,104,125	4,104,125		
Payments to Escrow Agents	-	-	-	-	-		
Human Services - If Only Prog	4,332	50,000	7,118	50,000	50,000		
Other Financing Uses	1,908,818	3,665,109	3,387,190	4,537,190	4,537,190		
Debt	75,313,184	83,066,142	79,285,241	89,802,424	89,802,424		
Allow for Encumbrances	-	1,800,000	-	1,800,000	1,800,000		
Total Expenditures/Uses	491,299,157	549,680,015	498,352,048	618,320,057	585,077,550	_	
Ending Fund Balance	183,089,952	180,685,853	203,359,801	203,374,058	202,471,625		
Total Commitments & Fund Balance	674,389,109	730,365,868	701,711,849	821,694,115	787,549,175	-	

General Fund						
	FY 21-22	FY 22-	-23		FY 23-24	
	<u>ACTUAL</u>	ORIGINAL	ESTIMATE	REQUEST	RECOMM.	ADOPTED
Funding Sources						
Taxes:						
Ad Valorem	294,120,682	297,073,935	300,339,404	339,860,602	306,880,680	
Sales	104,700,795	102,081,551	109,040,404	108,339,384	108,339,384	
Occupancy Tax	990,022	1,000,000	1,000,000	1,000,000	1,000,000	
Gross Receipts	579,661	420,000	456,273	420,000	420,000	
Total Taxes	400,391,160	400,575,486	410,836,081	449,619,986	416,640,064	-
Licenses & Permits	960,959	751,350	789,718	812,450	792,450	
Intergovernmental	47,198,244	54,670,898	47,477,142	61,494,874	61,518,366	
Charges for Services	28,144,880	29,739,646	28,911,014	32,636,341	32,505,697	
Interest Earnings on Investments	(448,158)	1,001,500	5,098,000	5,251,500	5,251,500	
Other Revenue	12,040,798	12,145,947	1,034,402	13,275,547	12,803,114	
Operating Transfers In	9,754,897	13,539,490	9,627,710	14,359,296	13,818,840	
Fund Balance	-	20,450,467	-	25,874,386	25,874,386	
Total Revenue	498,042,780	532,874,784	503,774,067	603,324,380	569,204,417	-
Beginning Fund Balance	157,148,664	178,168,320	178,168,320	199,163,737	199,163,737	_
Total Available Resources	655,191,444	711,043,104	681,942,387	802,488,117	768,368,154	-
<u>Expenditures</u>						
Public Safety	85,005,642	95,348,018	85,085,374	110,721,876	97,884,198	-
Environmental Mgmt	3,443,896	3,495,408	3,415,375	4,147,555	3,618,864	-
Health	25,918,666	36,111,791	26,209,900	40,687,401	40,634,966	-
Social Services	42,718,621	52,124,981	46,618,235	59,100,764	55,532,612	-
Education	170,173,932	171,757,823	174,679,380	188,770,918	179,424,271	-
Culture & Recreation	16,090,278	17,994,021	12,639,139	20,699,119	19,709,293	-
Comm & Econ Dev	8,504,694	8,165,517	8,048,976	10,941,266	10,826,266	-
Administration & Support	31,418,092	34,965,873	32,854,673	38,534,416	38,111,051	-
General Government	15,029,295	22,560,244	9,020,005	22,720,068	25,635,305	-
Debt	75,313,184	83,066,142	79,285,241	89,802,424	89,802,424	-
Special Appropriations	1,671,824	1,819,857	1,535,162	9,958,950	1,687,977	-
Other Financing Uses	1,735,000	3,665,109	3,387,190	4,537,190	4,537,190	-
Payment to Escrow Agents	-	-	-	-	-	-
Allow for Encumbrances	-	1,800,000	-	1,800,000	1,800,000	-
Total Expenditures/Uses	477,023,124	532,874,784	482,778,650	602,421,947	569,204,417	-
Ending Fund Balance	178,168,320	178,168,320	199,163,737	200,066,170	199,163,737	-
Total Commitments &	CEE 404 444	711 062 104	CO1 O42 227	002 402 447	700 200 454	
Fund Balance	655,191,444	711,043,104	681,942,387	802,488,117	768,368,154	-

General Fund						
	FY 21-22	FY 22	2-23		FY 23-24	
	<u>ACTUAL</u>	<u>ORIGINAL</u>	ESTIMATE	<u>REQUEST</u>	RECOMM.	ADOPTED
Public Safety						
Animal Shelter	-	-	8,412	1,334,845	1,334,845	
Emergency Mgmt	333,833	480,180	480,180	500,730	500,730	
Sheriff	60,063,366	69,326,721	62,631,598	79,858,864	69,567,004	
Emergency Services	20,316,141	25,142,526	21,566,259	28,619,502	26,073,684	
Family Justice Center	258,549	426,510	398,925	407,935	407,935	
Total Public Safety	80,971,889	95,375,937	85,085,374	110,721,876	97,884,198	-
Environmental Mgmt						
Environmental Assistance	2,400,869	2,876,758	2,797,550	2,997,805	2,989,114	
and Protection						
Inspections	412,184	618,650	617,825	629,750	629,750	
Total Env. Mgmt	2,813,053	3,495,408	3,415,375	3,627,555	3,618,864	
Health						
Behavioral Health	1,914,473	3,420,176	3,569,662	12,488,129	12,488,039	
Public Health	23,503,010	32,691,615	22,640,238	28,140,772	28,146,927	
Total Health	25,417,483	36,111,791	26,209,900	40,628,901	40,634,966	_
Total ficultii	23,417,403	30,111,731	20,203,300	40,020,301	40,034,300	_
Social Svs						
Social Svs	40,275,180	49,349,856	43,877,634	56,231,766	52,663,614	
Health and Human Services	4,584	452,773	277,082	446,646	446,646	
Aging Services	611,781	436,500	684,282	431,500	431,500	
Youth Svs	1,700,840	1,885,852	1,779,237	1,990,852	1,990,852	
Total Social Svs	42,592,385	52,124,981	46,618,235	59,100,764	55,532,612	-
Education						
NC Cooperative Ext	1,184,534	1,140,954	401,812	1,250,276	1,250,276	
FTCC	11,392,699	11,493,588	11,493,588	12,044,719	11,811,010	
Schools	159,283,834	160,858,281	162,783,980	179,123,516	168,097,985	
Total Education	171,861,067	173,492,823	174,679,380	192,418,511	181,159,271	-
Culture & Recreation						
Library	7,429,757	8,938,908	8,080,846	9,819,278	9,772,181	
Parks & Rec.	8,262,147	9,347,113	4,558,293	10,493,996	9,937,112	
Total Culture & Rec	15,691,904	18,286,021	12,639,139	20,313,274	19,709,293	-
Community & Econ Dev						
Community and Economic	5,166,578	3,374,598	3,327,424	5,308,931	5,246,121	
Development						
Planning	1,139,325	1,572,500	1,572,500	1,728,570	1,728,570	
Airport	1,972,091	3,270,609	3,149,052	3,903,765	3,903,765	
Total Comm & Econ Dev	8,277,994	8,217,707	8,048,976	10,941,266	10,878,456	

General Fund						
	FY 21-22	FY 22	2-23		FY 23-24	
	<u>ACTUAL</u>	ORIGINAL	ESTIMATE	<u>REQUEST</u>	RECOMM.	<u>ADOPTED</u>
Admin & Support						
Budget & Mgmt	510,195	636,520	496,844	643,787	643,787	
Finance	3,012,900	3,592,737	3,348,891	3,360,220	2,507,220	
General Svs	15,335,983	16,651,099	16,312,705	17,702,912	17,678,436	
MIS	6,508,117	7,447,850	6,717,483	9,316,777	9,184,337	
Human Resources	1,477,402	1,654,525	1,326,149	2,252,067	2,241,667	
Purchasing	105,375	152,040	152,040	150,980	150,980	
MapForsyth	703,190	978,939	946,669	1,220,323	1,220,323	
Communications	-	-	203,510	615,810	615,810	
County Commr & Mgr	1,453,462	1,899,372	1,623,062	1,765,942	1,747,783	
Attorney	1,776,221	1,952,791	1,930,830	2,121,408	2,120,708	
Total Admin & Support	30,882,845	34,965,873	33,058,183	39,150,226	38,111,051	-
General Government						
Tax Admin.	6,285,531	7,816,269	6,872,073	8,157,297	8,157,297	
Register of Deeds	1,297,901	1,625,097	1,304,937	1,583,769	1,583,769	
Board of Elections	1,507,187	1,968,806	879,739	2,231,169	2,231,169	
Non-Departmental	97,448,385	22,800,072	2,411,861	26,213,070	18,213,070	
Total General Govt	106,539,004	34,210,244	11,468,610	38,185,305	30,185,305	
Special Appropriations						
Special Appropriations	1,432,967	1,819,857	1,535,162	9,958,950	1,687,977	
Total Special	4 422 067	4 040 057	4 525 462	0.050.050	4 607 077	
Appropriations	1,432,967	1,819,857	1,535,162	9,958,950	1,687,977	
Debt Service	81,925,180	83,066,142	79,285,240	89,802,424	89,802,424	
Total	<u>568,405,771</u>	<u>541,166,784</u>	482,043,574	614,849,052	569,204,417	

Law Enforcement Equitable Distribution Fund

	FY 21-22 FY 22-23			FY 23-24		
_	Actual	ORIGINAL	ESTIMATE	REQUEST	RECOMM.	ADOPTED
Funding Sources						
Intergovernmental	161,376	20,000	248,276	20,000	20,000	
Interest	3,147	2,000	4,789	2,000	2,000	
Total Revenues	164,523	22,000	253,065	22,000	22,000	-
Beginning Fund Balance	969,360	1,008,883	1,008,883	1,169,109	1,169,109	-
Total Available Resources	1,133,883	1,030,883	1,261,948	1,191,109	1,191,109	-
<u>Expenditures</u>						
Other Financing Uses -						
Operating Transfers Out	125,000	261,780	92,839	332,670	332,670	
Total Expenditures/Uses	125,000	261,780	92,839	332,670	332,670	-
•						
Ending Fund Balance	1,008,883	769,103	1,169,109	858,439	858,439	-
5	, ,	•	, ,	,	,	
Total Commitments &						
Fund Balance	1,133,883	1,030,883	1,261,948	1,191,109	1,191,109	-

Fire Tax Districts Fund

	FY 21-22	FY 22-23		FY 23-24		
	Actual	ORIGINAL	ESTIMATE	REQUEST	RECOMM.	ADOPTED
Funding Sources						
Taxes:						
Property	10,998,076	11,271,917	11,355,471	11,639,108	11,614,131	-
Sales	3,024,512	3,106,715	3,233,004	3,348,326	3,348,326	-
Total Taxes	14,022,588	14,378,632	14,588,475	14,987,434	14,962,457	-
Intergovernmental						
Investment Earnings	3,075	-	1,973	-	-	-
Total Revenues	14,025,663	14,378,632	14,590,448	14,987,434	14,962,457	-
Beginning Fund Balance	1,373,790	1,548,027	1,548,027	1,335,335	1,335,335	-
Total Available Resources	15,399,453	15,926,659	16,138,475	16,322,769	16,297,792	-
<u>Expenditures</u>						
Public Safety-Fire Protection	10,460,062	11,077,094	11,077,094	11,453,985	11,429,008	-
Other Financing Uses -						
Operating Transfers out	3,391,364	3,599,757	3,726,046	3,771,455	3,771,455	-
Total Expenditures/Uses	13,851,426	14,676,851	14,803,140	15,225,440	15,200,463	-
Ending Fund Balance	1,548,027	1,249,808	1,335,335	1,097,329	1,097,329	-
Total Commitments &						
Fund Balance	15,399,453	15,926,659	16,138,475	16,322,769	16,297,792	-

Moser Bequest for Care of Elderly Fund

	FY 21-22	1-22 FY 22-23		FY 23-24		
	Actual	ORIGINAL	ESTIMATE	REQUEST	RECOMM.	ADOPTED
Funding Sources						
Investment Earnings	882	500	768	500	500	-
Fund Balance	-	-	-	-	-	
Total Revenues	882	500	768	500	500	-
Beginning Fund Balance	303,553	300,103	300,103	293,753	293,753	-
Total Available Resources	304,435	300,603	300,871	294,253	294,253	-
_						
<u>Expenditures</u>						
Other Financing Uses -						
_	4 222	E0 000	7 110	E0 000	E0 000	
Human Service - If Only	4,332	50,000	7,118	50,000	50,000	-
Total Expenditures/Uses	4,332	50,000	7,118	50,000	50,000	-
Ending Fund Dalongs	200 102	250.602	202 752	244 252	244 252	
Ending Fund Balance	300,103	250,603	293,753	244,253	244,253	-
Total Commitments &						
Fund Balance	304,435	300,603	300,871	294,253	294,253	-

Emergency Telephone System Fund

	FY 21-22	FY 21-22 FY 22-23		FY 23-24			
	Actual	ORIGINAL	ESTIMATE	REQUEST	RECOMM.	ADOPTED	
Funding Courses							
Funding Sources							
Taxes:							
E911 Surcharge							
Total Taxes	313,896	-	-	-	-		
Intergovernmental	-	-	-	-	-		
Interest Earnings	5,882	-	3,549	-	-		
Total Revenues	319,778	-	3,549	-	-	-	
Beginning Fund Balance	2,040,116	2,064,619	2,064,619	1,397,867	1,397,867	-	
Total Available Resources	2,359,894	2,064,619	2,068,168	1,397,867	1,397,867	-	
<u>Expenditures</u>							
Maintenance Service	64,523	80,000	59,504	90,000	90,000		
Rent	(1,168)	=	-	-	-		
Communications	4,690	6,000	5,704	6,000	6,000		
Other Purchased Services	41,800	10,000	4,800	10,000	10,000		
Travel/Training	7,808	5,000	2,913	5,000	5,000		
Materials & Supplies	3,804	15,600	5,438	25,000	25,000		
Other Operating Costs	-	-	-	4,000	4,000		
Equipment	-	1,700,000	591,942	150,000	150,000		
Public Safety Expenditures	121,457	1,816,600	670,301	290,000	290,000	-	
Other Financing Uses	173,818	-		-	-		
Total Expenditures/Uses	295,275	1,816,600	670,301	290,000	290,000	-	
Ending Fund Balance	2,064,619	248,019	1,397,867	1,107,867	1,107,867	-	
Total Commitments &							
Fund Balance	2,359,894	2,064,619	2,068,168	1,397,867	1,397,867	-	

REVENUE SOURCES & EXPENDITURE USES

	FY 2023	FY 2024	FY23-24	FY23-24	FY23-24
	Adopted	Recommended	\$ Change	% Change	% of Total
Property Tax	297,073,935	306,880,680	9,806,745	3.3%	53.9%
Sales Tax	102,081,551	108,339,384	6,257,833	6.1%	19.0%
Other Tax	1,420,000	1,420,000	-	0.0%	0.2%
Licenses & Permits	751,350	792,450	41,100	5.5%	0.1%
Intergovernmental	54,670,898	61,518,366	6,847,468	12.5%	10.8%
Charges for Services	29,739,646	32,505,697	2,766,051	9.3%	5.7%
Earnings on Investments	1,001,500	5,251,500	4,250,000	424.4%	0.9%
Other Revenues	12,145,947	12,803,114	657,167	5.4%	2.2%
Other Financing Sources	13,539,490	13,818,840	279,350	2.1%	2.4%
Fund Balance	20,450,467	25,874,386	5,423,919	26.5%	4.5%
Total Revenue Sources	532,874,784	569,204,417	36,329,633	6.8%	
Personal Services	181,550,394	190,214,218	8,663,824	4.8%	33.4%
Professional & Technical Services	13,078,156	13,684,897	606,741	4.6%	2.4%
Purchased Property Services	31,952,989	33,188,079	1,235,090	3.9%	5.8%
Training & Conferences	909,375	1,117,593	208,218	22.9%	0.2%
Materials & Supplies	16,380,493	16,808,135	427,642	2.6%	3.0%
Other Operating Costs	13,318,341	13,886,865	568,524	4.3%	2.4%
PY Encumbrances	1,800,000	1,800,000	-	0.0%	0.3%
Contingency	6,234,246	13,850,627	7,616,381	122.2%	2.4%
Capital Outlay	1,355,263	1,336,882	(18,381)	-1.4%	0.2%
Existing/Committed Debt Service	81,646,826	88,205,482	6,558,656	0.0%	15.5%
Payments to Other Agencies	180,983,592	190,395,050	9,411,458	5.2%	33.4%
Other Financing Uses	3,665,109	4,716,589	1,051,480	28.7%	0.8%
Total Expenditure Uses	532,874,784	569,204,417	36,329,633	6.8%	

DEFENDINGENICES Regular (Minist) Regular (Minist) </th <th></th> <th>FY 21-22</th> <th>FY 22</th> <th>2-23</th> <th></th> <th colspan="3">FY 23-24</th>		FY 21-22	FY 22	2-23		FY 23-24		
Animal Shelter 8,412 782,691 782,691 Emergency Services 16,555,723 20,466,579 17,551,913 32,502,847 21,967,247 Sheriff 45,306,768 49,669,191 17,551,913 32,502,847 12,107,7247 Youth Services 7,440 15,000 17,465 15,000 15,000 Family Justice Center 234,545 353,860 330,979 388,381 388,381 Environmental Assistance & Protection 1,275 1,800 1,275 1,800 1,800 Health and Human Services 4,584 452,773 271,725 428,606 628,606 Social Services 28,499,358 34,706,604 300,934 38,604,824 36,509,222 Public Health 16,526,280 22,798,858 17,773,401 22,599,624 22,599,624 Behavioral Health Services 6,790 6675,521 6115,636 315,221 315,221 Behavioral Health Services 6,790 55,759,78 6,675,521 6115,636 7,442,278 7442,278 Parks		Actual	Original	Estimate	Request	Recommend	Adopted	
Emergency Services	PERSONAL SERVICES							
Sherriff 45,306,768 49,669,183 42,783,999 55,515,663 52,345,137 Youth Services 7,440 15,000 17,465 15,000 15,000 Family Justice Center 234,545 353,800 330,799 388,381 388,381 Environmental Assistance & Protection 2,136,869 2,352,261 2,229,311 2,439,533 2,439,533 Inspections 1,275 1,800 1,800 1,800 1,800 Health and Human Services 4,584 452,773 271,725 428,606 428,606 Social Services 28,459,358 34,705,604 30,059,340 38,604,824 36,520,922 Public Health 16,526,280 22,798,858 1,773,401 22,599,624 22,599,624 22,599,624 Behavioral Health Services 6,790 631,847 604,022 1,452,322 139,6472 NC Cooperative Extension 44,3360 304,649 234,565 315,221 135,221 Library 5,575,978 86,676,521 6,115,636 7,442,278 7,442,278<	Animal Shelter	-	-	8,412	782,691	782691		
Youth Services 7,440 15,000 17,465 15,000 15,000 Family Justice Center 234,545 333,860 330,979 388,381 388,381 Environmental Assistance & Protection 2,136,869 2,352,261 2,229,311 2,439,533 2,439,533 Inspections 1,275 1,800 1,275 1,800 1,800 Health and Human Services 4,584 452,773 271,725 428,606 428,606 Social Services 28,489,358 34,705,604 300,089,340 38,604,824 365,209,222 Public Health 16,526,280 22,798,858 17,773,401 22,599,624 22,599,624 Behavioral Health Services 6,790 631,847 640,302 1,453,232 1,396,472 NC Cooperative Extension 243,360 304,649 234,565 315,221 315,221 Library 5,575,978 6,676,521 6,115,636 7,442,278 7,442,278 Parks & Recreation 4,639,651 5,548,688 1,269,866 6,786,260 6,346,135 <	Emergency Services	16,555,723	20,466,579	17,551,913	23,502,847	21,967,247		
Family Justice Center	Sheriff	45,306,768	49,669,183	42,783,999	55,515,663	52,345,137		
Environmental Assistance & Protection 2,136,869 2,352,261 2,229,311 2,439,533 2,439,533 2,439,533 1,530	Youth Services	7,440	15,000	17,465	15,000	15,000		
Protection 2,136,869 2,352,615 2,229,311 2,439,533 2,439,533 2,439,533 Inspections 1,275 1,800 1,275 1,800 1,800 Health and Human Services 4,584 452,773 277,125 428,606 428,606 Social Services 28,459,358 34,705,604 30,059,340 38,604,824 465,209,922 Public Health 16,526,280 22,798,858 17,773,401 22,599,624 22,599,624 Behavioral Health Services 6,790 631,847 640,302 1,453,232 1,396,472 NC Cooperative Extension 243,366 304,649 234,565 315,221 315,221 Library 5,575,978 6,676,521 6,115,636 6,742,278 7,442,278 Parks & Recreation 4,639,651 5,548,688 1,269,866 6,786,260 6,346,135 Alirport 793,553 841,781 882,022 931,892 931,892 Community and Economic 500,798 743,183 660,303 694,145 694,145 <	Family Justice Center	234,545	353,860	330,979	388,381	388,381		
Health and Human Services		2,136,869	2,352,261	2,229,311	2,439,533	2,439,533		
Social Services 28,459,358 34,705,604 30,059,340 38,604,824 36,520,922 Public Health 16,526,280 22,798,858 17,773,401 22,599,624 22,599,624 Behavioral Health Services 6,790 631,847 640,302 1,453,232 1,396,472 NC Cooperative Extension 243,360 304,649 234,565 315,221 315,221 Library 5,575,978 6,676,521 6,115,636 7,442,278 7,442,278 Parks & Recreation 4,639,651 5,548,688 1,269,866 6,786,260 6,346,135 Airport 793,553 841,781 882,022 931,892 931,892 Community and Economic Development 500,798 743,183 660,303 694,145 694,145 Budget & Management 493,671 575,320 480,744 591,407 591,407 Finance 1,994,209 2,069,303 1,914,872 1,852,370 1,852,370 General Services 5,858,631 7,321,141 6,786,521 7,925,893 7,925,893	Inspections	1,275	1,800	1,275	1,800	1,800		
Public Health 16,526,280 22,798,858 17,773,401 22,599,624 22,599,624 Behavioral Health Services 6,790 631,847 640,302 1,453,232 1,396,472 NC Cooperative Extension 243,360 304,649 234,565 315,221 315,221 Library 5,575,978 6,676,521 6,115,636 7,442,278 7442,278 Parks & Recreation 4,639,651 5,548,688 1,269,866 6,786,620 6,346,135 Airport 793,553 841,781 882,022 931,892 931,892 Community and Economic Development 500,798 743,183 660,303 694,145 694,145 Budget & Management 493,671 575,320 480,744 591,407 591,407 Finance 1,994,209 2,069,303 1,914,872 1,852,370 1,852,370 General Services 5,858,631 7,321,141 6,786,521 7,925,893 7,925,893 Human Resources 1,052,213 1,214,828 1,325,149 1,706,822 1,706,822	Health and Human Services	4,584	452,773	271,725	428,606	428,606		
Behavioral Health Services 6,790 631,847 640,302 1,453,232 1,396,472 NC Cooperative Extension 243,360 304,649 234,565 315,221 315,221 Library 5,575,978 6,676,521 6,115,636 7,442,278 7,442,278 Parks & Recreation 4,639,651 5,548,688 1,269,866 6,786,260 6,346,135 Airport 793,553 841,781 882,022 931,892 931,892 Community and Economic Development 500,798 743,183 660,303 694,145 694,145 Budget & Management 493,671 575,320 480,744 591,407 591,407 Finance 1,994,209 2,069,303 1,914,872 1,852,370 1,852,370 General Services 5,858,631 7,321,411 6,786,521 7,925,893 7,925,893 Human Resources 1,052,213 1,214,828 1,325,149 1,706,822 1,706,822 Management Information Services 3,935,279 3,976,052 3,656,103 4,171,217 4,171,217 </td <td>Social Services</td> <td>28,459,358</td> <td>34,705,604</td> <td>30,059,340</td> <td>38,604,824</td> <td>36,520,922</td> <td></td>	Social Services	28,459,358	34,705,604	30,059,340	38,604,824	36,520,922		
NC Cooperative Extension 243,360 304,649 234,565 315,221 315,221 Library 5,575,978 6,676,521 6,115,636 7,442,278 7,442,278 Parks & Recreation 4,639,651 5,548,688 1,269,866 6,786,260 6,346,135 Airport 793,553 841,781 882,022 931,892 931,892 Community and Economic Development 500,798 743,183 660,303 694,145 694,145 Parks & Recreation 4,93,671 575,320 480,744 591,407 591,407 Finance 1,994,209 2,069,303 1,914,872 1,852,370 1,852,370 General Services 5,858,631 7,321,141 6,786,521 7,925,893 7,925,893 Human Resources 1,052,213 1,214,828 1,325,149 1,706,822 1,706,822 Management Information Services 3,935,279 3,976,052 3,656,103 4,171,217 4,171,217 Services 1,744,571 1,885,731 1,895,606 2,050,688 2,050,688 Co. Commissioners & Mngr. 1,201,210 1,605,472 1,412,353 1,480,663 1,480,663 Communications 775,017 923,340 648,027 975,282 975,282 Proceeds 1,166,612 1,420,877 1,223,287 1,440,864 1,440,864 Tax Administration 4,342,778 5,179,312 4,802,098 5,456,619 5,447,019 Non-Departmental 4,071,652 8,874,592 1,675,000 6,541,160 6,541,160 Total Personal Services 148,307,636 181,550,394 147,711,704 197,510,731 190,214,218 PROFESSIONAL & TECHNICAL SERVICES Animal Shelter 5,536,839 5,558,803 7,685,503 7,685,503 Ferriff 6,218,698 7,535,873 7,402,839 7,765,403 7,688,503 Environmental Assistance & 881 1,710 1,401 3,200 3,3110	Public Health	16,526,280	22,798,858	17,773,401	22,599,624	22,599,624		
Library 5,575,978 6,676,521 6,115,636 7,442,278 7,442,278 Parks & Recreation 4,639,651 5,548,688 1,269,866 6,786,260 6,346,135 Airport 793,553 841,781 882,022 931,892 931,892 Community and Economic Development 500,798 743,183 660,303 694,145 694,145 Budget & Management 493,671 575,320 480,744 591,407 591,407 Finance 1,994,209 2,069,303 1,914,872 1,852,370 1,852,370 General Services 5,858,631 7,321,141 6,786,521 7,925,893 7,925,893 Human Resources 1,052,213 1,214,828 1,325,149 1,706,822 1,706,822 Management Information Services 3,935,279 3,976,052 3,656,103 4,171,217 4,171,217 Mapforsyth 678,821 941,839 929,317 946,339 946,339 Attorney 1,744,571 1,885,731 1,895,606 2,505,688 2,050,688 <td< td=""><td>Behavioral Health Services</td><td>6,790</td><td>631,847</td><td>640,302</td><td>1,453,232</td><td>1,396,472</td><td></td></td<>	Behavioral Health Services	6,790	631,847	640,302	1,453,232	1,396,472		
Parks & Recreation 4,639,651 5,548,688 1,269,866 6,786,260 6,346,135 Airport 793,553 841,781 882,022 931,892 931,892 Community and Economic Development 500,798 743,183 660,303 694,145 694,145 Budget & Management 493,671 575,320 480,744 591,407 591,407 Finance 1,994,209 2,069,303 1,914,872 1,852,370 1,852,370 General Services 5,858,631 7,321,141 6,786,521 7,925,893 7,925,893 Human Resources 1,052,213 1,214,828 1,325,149 1,706,822 1,706,822 Management Information Services 3,935,279 3,976,052 3,656,103 4,171,217 4,171,217 Mapforsyth 678,821 941,839 929,317 946,339 946,339 Attorney 1,744,571 1,885,731 1,895,606 2,050,688 2,050,688 Co. Commissioners & Mngr. 1,201,210 1,605,472 1,412,353 1,480,663 1,480,663	NC Cooperative Extension	243,360	304,649	234,565	315,221	315,221		
Airport 793,553 841,781 882,022 931,892 931,892 Community and Economic Development 500,798 743,183 660,303 694,145 694,145 Budget & Management 493,671 575,320 480,744 591,407 591,407 Finance 1,994,209 2,069,303 1,914,872 1,852,370 1,852,370 General Services 5,858,631 7,321,141 6,786,521 7,925,893 7,925,893 Human Resources 1,052,213 1,214,828 1,325,149 1,706,822 1,706,822 Management Information Services 3,935,279 3,976,052 3,656,103 4,171,217 4,171,217 Services 4,744,571 1,885,731 1,895,606 2,050,688 2,050,688 Co. Commissioners & Mngr. 1,201,210 1,605,472 1,412,353 1,480,663 1,480,663 Communications 775,017 923,340 648,027 975,282 975,282 Register of Deeds 1,166,612 1,420,877 1,223,287 1,440,864 1,440,864 Tax Administration 4,342,778 5,179,312 4,802,098 5,456,619 5,447,019 Non-Departmental 4,071,652 8,874,592 1,675,000 6,541,160 6,541,160 Total Personal Services 148,307,636 181,550,394 147,711,704 197,510,731 190,214,218 - PROFESSIONAL & TECHNICAL SERVICES Animal Shelter - 9 2 209,104 209,104 Emergency Services 505,439 525,000 495,950 560,995 558,603 Sheriff 6,218,698 7,535,873 7,402,839 7,765,403 7,688,503 Environmental Assistance & 891 1,710 1,401 3,200 3,3110	Library	5,575,978	6,676,521	6,115,636	7,442,278	7,442,278		
Community and Economic Development 500,798 743,183 660,303 694,145 694,145 Budget & Management 493,671 575,320 480,744 591,407 591,407 Finance 1,994,209 2,069,303 1,914,872 1,852,370 1,852,370 General Services 5,858,631 7,321,141 6,786,521 7,925,893 7,925,893 Human Resources 1,052,213 1,214,828 1,325,149 1,706,822 1,706,822 Management Information Services 3,935,279 3,976,052 3,656,103 4,171,217 4,171,217 MapForsyth 678,821 941,839 929,317 946,339 946,339 Attorney 1,744,571 1,885,731 1,895,606 2,050,688 2,050,688 Co. Commissioners & Mngr. 1,201,210 1,605,472 1,412,353 1,480,663 1,480,663 Communications 75,017 923,340 648,027 975,282 975,282 Register of Deeds 1,166,612 1,420,877 1,223,287 1,440,864 1,440,864 <td>Parks & Recreation</td> <td>4,639,651</td> <td>5,548,688</td> <td>1,269,866</td> <td>6,786,260</td> <td>6,346,135</td> <td></td>	Parks & Recreation	4,639,651	5,548,688	1,269,866	6,786,260	6,346,135		
Development 500,/98 743,183 660,303 694,145 694,145 Budget & Management 493,671 575,320 480,744 591,407 591,407 Finance 1,994,209 2,069,303 1,914,872 1,852,370 1,852,370 General Services 5,858,631 7,321,141 6,786,521 7,925,893 7,925,893 Human Resources 1,052,213 1,214,828 1,325,149 1,706,822 1,706,822 Management Information Services 3,935,279 3,976,052 3,656,103 4,171,217 4,171,217 MapForsyth 678,821 941,839 929,317 946,339 946,339 Attorney 1,744,571 1,885,731 1,895,606 2,050,688 2,050,688 Co. Commissioners & Mngr. 1,201,210 1,605,472 1,412,353 1,480,663 1,480,663 Communications 75,5017 923,340 648,027 975,282 975,282 Register of Deeds 1,166,612 1,420,877 1,223,287 1,440,864 1,440,864 <t< td=""><td>Airport</td><td>793,553</td><td>841,781</td><td>882,022</td><td>931,892</td><td>931,892</td><td></td></t<>	Airport	793,553	841,781	882,022	931,892	931,892		
Finance 1,994,209 2,069,303 1,914,872 1,852,370 1,852,370 General Services 5,858,631 7,321,141 6,786,521 7,925,893 7,925,893 Human Resources 1,052,213 1,214,828 1,325,149 1,706,822 1,706,822 Management Information Services 3,935,279 3,976,052 3,656,103 4,171,217 4,171,217 MapForsyth 678,821 941,839 929,317 946,339 946,339 Attorney 1,744,571 1,885,731 1,895,606 2,050,688 2,050,688 Co. Commissioners & Mngr. 1,201,210 1,605,472 1,412,353 1,480,663 1,480,663 Communications - - - 132,113 469,410 469,410 Board of Elections 775,017 923,340 648,027 975,282 975,282 Register of Deeds 1,166,612 1,420,877 1,223,287 1,440,864 1,440,864 Tax Administration 4,342,778 5,179,312 4,802,098 5,456,619 5,447,019 </td <td>·</td> <td>500,798</td> <td>743,183</td> <td>660,303</td> <td>694,145</td> <td>694,145</td> <td></td>	·	500,798	743,183	660,303	694,145	694,145		
General Services 5,858,631 7,321,141 6,786,521 7,925,893 7,925,893 Human Resources 1,052,213 1,214,828 1,325,149 1,706,822 1,706,822 Management Information Services 3,935,279 3,976,052 3,656,103 4,171,217 4,171,217 MapForsyth 678,821 941,839 929,317 946,339 946,339 Attorney 1,744,571 1,885,731 1,895,606 2,050,688 2,050,688 Co. Commissioners & Mngr. 1,201,210 1,605,472 1,412,353 1,480,663 1,480,663 Communications - - 132,113 469,410 469,410 Board of Elections 775,017 923,340 648,027 975,282 975,282 Register of Deeds 1,166,612 1,420,877 1,223,287 1,440,864 1,440,864 Tax Administration 4,342,778 5,179,312 4,802,098 5,456,619 5,447,019 Non-Departmental 4,071,652 8,874,592 1,675,000 6,541,160 6,541,160 <t< td=""><td>Budget & Management</td><td>493,671</td><td>575,320</td><td>480,744</td><td>591,407</td><td>591,407</td><td></td></t<>	Budget & Management	493,671	575,320	480,744	591,407	591,407		
Human Resources 1,052,213 1,214,828 1,325,149 1,706,822 1,706,822 Management Information Services 3,935,279 3,976,052 3,656,103 4,171,217 4,171,217 MapForsyth 678,821 941,839 929,317 946,339 946,339 Attorney 1,744,571 1,885,731 1,895,606 2,050,688 2,050,688 Co. Commissioners & Mngr. 1,201,210 1,605,472 1,412,353 1,480,663 1,480,663 Communications - - 132,113 469,410 469,410 Board of Elections 775,017 923,340 648,027 975,282 975,282 Register of Deeds 1,166,612 1,420,877 1,223,287 1,440,864 1,440,864 Tax Administration 4,342,778 5,179,312 4,802,098 5,456,619 5,447,019 Non-Departmental 4,071,652 8,874,592 1,675,000 6,541,160 6,541,160 Total Personal Services 148,307,636 181,550,394 147,711,704 197,510,731 190,214,218 - PROFESSIONAL & TECHNICAL SERVICES	Finance	1,994,209	2,069,303	1,914,872	1,852,370	1,852,370		
Management Information Services 3,935,279 3,976,052 3,656,103 4,171,217 4,171,217 MapForsyth 678,821 941,839 929,317 946,339 946,339 Attorney 1,744,571 1,885,731 1,895,606 2,050,688 2,050,688 Co. Commissioners & Mngr. 1,201,210 1,605,472 1,412,353 1,480,663 1,480,663 Communications - - 132,113 469,410 469,410 Board of Elections 775,017 923,340 648,027 975,282 975,282 Register of Deeds 1,166,612 1,420,877 1,223,287 1,440,864 1,440,864 Tax Administration 4,342,778 5,179,312 4,802,098 5,456,619 5,447,019 Non-Departmental 4,071,652 8,874,592 1,675,000 6,541,160 6,541,160 Total Personal Services 148,307,636 181,550,394 147,711,704 197,510,731 190,214,218 - PROFESSIONAL & TECHNICAL SERVICES Animal Shelter - - </td <td>General Services</td> <td>5,858,631</td> <td>7,321,141</td> <td>6,786,521</td> <td>7,925,893</td> <td>7,925,893</td> <td></td>	General Services	5,858,631	7,321,141	6,786,521	7,925,893	7,925,893		
Services 3,935,279 3,976,052 3,656,103 4,171,217 4,171,217 MapForsyth 678,821 941,839 929,317 946,339 946,339 Attorney 1,744,571 1,885,731 1,895,606 2,050,688 2,050,688 Co. Commissioners & Mngr. 1,201,210 1,605,472 1,412,353 1,480,663 1,480,663 Communications - - 132,113 469,410 469,410 Board of Elections 775,017 923,340 648,027 975,282 975,282 Register of Deeds 1,166,612 1,420,877 1,223,287 1,440,864 1,440,864 Tax Administration 4,342,778 5,179,312 4,802,098 5,456,619 5,447,019 Non-Departmental 4,071,652 8,874,592 1,675,000 6,541,160 6,541,160 Total Personal Services 148,307,636 181,550,394 147,711,704 197,510,731 190,214,218 - PROFESSIONAL & TECHNICAL SERVICES Animal Shelter - - -	Human Resources	1,052,213	1,214,828	1,325,149	1,706,822	1,706,822		
Attorney 1,744,571 1,885,731 1,895,606 2,050,688 2,050,688 Co. Commissioners & Mngr. 1,201,210 1,605,472 1,412,353 1,480,663 1,480,663 Communications - 132,113 469,410 469,410 Board of Elections 775,017 923,340 648,027 975,282 975,282 Register of Deeds 1,166,612 1,420,877 1,223,287 1,440,864 1,440,864 Tax Administration 4,342,778 5,179,312 4,802,098 5,456,619 5,447,019 Non-Departmental 4,071,652 8,874,592 1,675,000 6,541,160 6,541,160 Total Personal Services 148,307,636 181,550,394 147,711,704 197,510,731 190,214,218 - PROFESSIONAL & TECHNICAL SERVICES Animal Shelter 209,104 209,104 Emergency Services 505,439 525,000 495,950 560,995 558,603 Sheriff 6,218,698 7,535,873 7,402,839 7,765,403 7,688,503 Environmental Assistance & 891 1,710 1,401 3,200 3,110	=	3,935,279	3,976,052	3,656,103	4,171,217	4,171,217		
Co. Commissioners & Mngr. 1,201,210 1,605,472 1,412,353 1,480,663 1,480,663 Communications - 132,113 469,410 469,410 Board of Elections 775,017 923,340 648,027 975,282 975,282 Register of Deeds 1,166,612 1,420,877 1,223,287 1,440,864 1,440,864 Tax Administration 4,342,778 5,179,312 4,802,098 5,456,619 5,447,019 Non-Departmental 4,071,652 8,874,592 1,675,000 6,541,160 6,541,160 Total Personal Services 148,307,636 181,550,394 147,711,704 197,510,731 190,214,218 - PROFESSIONAL & TECHNICAL SERVICES Animal Shelter 209,104 209,104 Emergency Services 505,439 525,000 495,950 560,995 558,603 Sheriff 6,218,698 7,535,873 7,402,839 7,765,403 7,688,503 Environmental Assistance & 891 1,710 1,401 3,200 3,110	MapForsyth	678,821	941,839	929,317	946,339	946,339		
Communications - - 132,113 469,410 469,410 Board of Elections 775,017 923,340 648,027 975,282 975,282 Register of Deeds 1,166,612 1,420,877 1,223,287 1,440,864 1,440,864 Tax Administration 4,342,778 5,179,312 4,802,098 5,456,619 5,447,019 Non-Departmental 4,071,652 8,874,592 1,675,000 6,541,160 6,541,160 Total Personal Services 148,307,636 181,550,394 147,711,704 197,510,731 190,214,218 - PROFESSIONAL & TECHNICAL SERVICES Animal Shelter - - - 209,104 209,104 Emergency Services 505,439 525,000 495,950 560,995 558,603 Sheriff 6,218,698 7,535,873 7,402,839 7,765,403 7,688,503 Environmental Assistance & 891 1,710 1,401 3,200 3,110	Attorney	1,744,571	1,885,731	1,895,606	2,050,688	2,050,688		
Board of Elections 775,017 923,340 648,027 975,282 975,282 Register of Deeds 1,166,612 1,420,877 1,223,287 1,440,864 1,440,864 Tax Administration 4,342,778 5,179,312 4,802,098 5,456,619 5,447,019 Non-Departmental 4,071,652 8,874,592 1,675,000 6,541,160 6,541,160 Total Personal Services 148,307,636 181,550,394 147,711,704 197,510,731 190,214,218 - PROFESSIONAL & TECHNICAL SERVICES Animal Shelter - - - 209,104 209,104 Emergency Services 505,439 525,000 495,950 560,995 558,603 Sheriff 6,218,698 7,535,873 7,402,839 7,765,403 7,688,503 Environmental Assistance & 891 1,710 1,401 3,200 3,110	Co. Commissioners & Mngr.	1,201,210	1,605,472	1,412,353	1,480,663	1,480,663		
Register of Deeds 1,166,612 1,420,877 1,223,287 1,440,864 1,440,864 Tax Administration 4,342,778 5,179,312 4,802,098 5,456,619 5,447,019 Non-Departmental 4,071,652 8,874,592 1,675,000 6,541,160 6,541,160 Total Personal Services 148,307,636 181,550,394 147,711,704 197,510,731 190,214,218 - PROFESSIONAL & TECHNICAL SERVICES 491,000 495,950 560,995 558,603 558,603 Sheriff 6,218,698 7,535,873 7,402,839 7,765,403 7,688,503 Environmental Assistance & 891 1,710 1,401 3,200 3,110	Communications	-	-	132,113	469,410	469,410		
Tax Administration 4,342,778 5,179,312 4,802,098 5,456,619 5,447,019 Non-Departmental 4,071,652 8,874,592 1,675,000 6,541,160 6,541,160 Total Personal Services 148,307,636 181,550,394 147,711,704 197,510,731 190,214,218 - PROFESSIONAL & TECHNICAL SERVICES Animal Shelter - - 209,104 209,104 Emergency Services 505,439 525,000 495,950 560,995 558,603 Sheriff 6,218,698 7,535,873 7,402,839 7,765,403 7,688,503 Environmental Assistance & 891 1,710 1,401 3,200 3,110	Board of Elections	775,017	923,340	648,027	975,282	975,282		
Non-Departmental 4,071,652 8,874,592 1,675,000 6,541,160 6,541,160 Total Personal Services 148,307,636 181,550,394 147,711,704 197,510,731 190,214,218 - PROFESSIONAL & TECHNICAL SERVICES Animal Shelter - - - 209,104 209,104 Emergency Services 505,439 525,000 495,950 560,995 558,603 Sheriff 6,218,698 7,535,873 7,402,839 7,765,403 7,688,503 Environmental Assistance & 891 1,710 1,401 3,200 3,110	Register of Deeds	1,166,612	1,420,877	1,223,287	1,440,864	1,440,864		
PROFESSIONAL & TECHNICAL SERVICES 148,307,636 181,550,394 147,711,704 197,510,731 190,214,218 - Animal Shelter - - - 209,104 209,104 Emergency Services 505,439 525,000 495,950 560,995 558,603 Sheriff 6,218,698 7,535,873 7,402,839 7,765,403 7,688,503 Environmental Assistance & 891 1,710 1,401 3,200 3,110	Tax Administration	4,342,778	5,179,312	4,802,098	5,456,619	5,447,019		
PROFESSIONAL & TECHNICAL SERVICES Animal Shelter - - - 209,104 209,104 Emergency Services 505,439 525,000 495,950 560,995 558,603 Sheriff 6,218,698 7,535,873 7,402,839 7,765,403 7,688,503 Environmental Assistance & 891 1,710 1,401 3,200 3,110	Non-Departmental	4,071,652	8,874,592	1,675,000	6,541,160	6,541,160		
Animal Shelter 209,104 209,104 Emergency Services 505,439 525,000 495,950 560,995 558,603 Sheriff 6,218,698 7,535,873 7,402,839 7,765,403 7,688,503 Environmental Assistance & 891 1,710 1,401 3,200 3,110	Total Personal Services	148,307,636	181,550,394	147,711,704	197,510,731	190,214,218	-	
Emergency Services 505,439 525,000 495,950 560,995 558,603 Sheriff 6,218,698 7,535,873 7,402,839 7,765,403 7,688,503 Environmental Assistance & 891 1,710 1,401 3,200 3,110	PROFESSIONAL & TECHNICAL S	SERVICES						
Sheriff 6,218,698 7,535,873 7,402,839 7,765,403 7,688,503 Environmental Assistance & 891 1,710 1,401 3,200 3,110	Animal Shelter	-	-	-	209,104	209,104		
Environmental Assistance & 891 1.710 1.401 3.200 3.110	Emergency Services	505,439	525,000	495,950	560,995	558,603		
891 1./10 1.401 3.200 3.110	Sheriff	6,218,698	7,535,873	7,402,839	7,765,403	7,688,503		
		891	1,710	1,401	3,200	3,110		

	FY 21-22	FY 21-22 FY 22-23			FY 23-24			
	Actual	Original	Estimate	Request	Recommend	Adopted		
PROFESSIONAL & TECH. SVCS. (C	ontinued)							
Social Services	205,359	242,500	226,750	369,928	369,928			
Public Health	2,039,181	1,210,226	614,915	1,420,930	1,418,430			
Parks & Recreation	185,456	248,780	248,460	320,805	299,720			
Airport	5,500	13,000	960	100	100			
Community and Economic Development	2,500	10,000	3,000	5,000	5,000			
Budget & Management	-	750	-	750	750			
Finance	77,640	293,334	323,926	348,500	120,500			
General Services	1,175,383	1,449,613	1,402,165	1,486,353	1,486,353			
Human Resources	32,675	35,000	-	35,000	35,000			
Attorney	-	3,500	-	3,500	3,500			
Board of Elections	256,762	690,498	179,509	667,924	667,924			
Tax Administration	454,238	705,372	530,000	705,372	705,372			
Non-Departmental	63,150	113,000	-	113,000	113,000			
Total Prof. & Tech Services	11,222,872	13,078,156	11,429,875	14,015,864	13,684,897	-		
PURCHASED SERVICES								
Animal Shelter	-	-	-	194,650	194,650			
Emergency Services	1,416,298	2,095,571	1,719,585	1,858,165	1,835,290			
Sheriff	5,462,246	7,827,059	8,045,380	10,287,635	5,845,248			
Youth Services	691,837	945,000	835,920	1,050,000	1,050,000			
Family Justice Center	20,510	53,850	53,106	20,920	4,820			
Environmental Assistance & Protection	116,937	397,725	379,682	945,875	425,352			
Health and Human Services	-	-	5,357	10,540	10,540			
Social Services	1,442,572	2,724,745	3,167,509	3,563,221	2,849,821			
Public Health	1,017,592	1,281,693	660,728	1,215,206	1,244,181			
Behavioral Health	9,172	1,555,210	1,555,090	2,043,987	2,043,987			
NC Cooperative Extension	799,515	593,559	61,990	698,904	698,904			
Library	804,258	1,090,807	984,674	1,069,400	1,043,628			
Parks & Recreation	1,628,727	1,925,745	1,753,220	2,087,704	1,956,737			
Airport	969,224	997,313	928,070	1,033,078	982,437			
Community and Economic Development	96,966	108,792	89,500	280,475	280,475			
Budget & Management	4,698	42,200	10,600	37,380	37,380			
Finance	404,766	514,100	407,809	434,350	434,350			
General Services	3,907,719	4,195,842	3,856,783	4,516,748	4,511,748			
Human Resources	357,751	327,363	-	420,648	420,648			
Management Information Services	2,079,043	2,770,898	2,453,200	4,252,310	4,189,210			

	FY 21-22 FY 22-23			FY 23-24		
	Actual	Original	Estimate	Request	Recommend	Adopted
PURCHASED SERVICES (Continu		- 0		- 1		
MapForsyth	16,675	16,980	17,332	254,864	254,864	
Attorney	13,665	15,660	11,390	18,420	17,720	
Co. Commissioners & Mngr.	177,391	152,655	113,204	153,670	137,470	
Communications	-	-	31,000	131,400	131,400	
Board of Elections	420,771	312,427	16,429	523,188	523,188	
Register of Deeds	110,898	107,100	67,600	107,785	107,785	
Tax Administration	1,416,181	1,800,695	1,469,925	2,095,461	1,856,246	
Non-Departmental	-	100,000	-	100,000	100,000	
Total Purchased Services	23,385,412	31,952,989	28,695,083	39,405,984	33,188,079	-
TRAINING & CONFERENCE						
Animal Shelter	-	-	-	3,000	3,000	
Emergency Services	38,685	71,813	71,115	136,260	92,080	
Sheriff	199,554	196,821	230,135	490,294	225,750	
Family Justice Center	424	3,000	1,000	3,000	3,000	
Environmental Assistance & Protection	3,395	26,131	15,566	29,977	25,581	
Inspections	981	1,300	1,000	1,300	1,300	
Health and Human Services	-	-	-	4,000	4,000	
Social Services	39,097	93,900	124,000	240,600	164,600	
Public Health	56,834	163,760	129,946	214,061	204,791	
Behavioral Health Services	-	7,000	2,600	17,674	17,584	
NC Cooperative Extension	5,740	18,765	11,984	23,953	23,953	
Library	9,543	31,195	28,945	31,060	31,060	
Parks & Recreation	5,020	12,435	12,400	13,275	13,275	
Airport	5,429	11,600	11,535	22,600	11,600	
Community and Economic Development	6,161	8,700	8,700	8,700	8,700	
Budget & Management	9,155	10,500	5,000	10,500	10,500	
Finance	6,905	38,000	29,549	44,000	44,000	
General Services	11,846	19,463	13,110	13,930	13,930	
Human Resources	132	14,750	-	13,750	13,750	
Management Information Services	9,772	20,000	10,640	25,250	23,650	
MapForsyth	4,325	10,800	_	10,800	10,800	
Attorney	8,534	20,800	15,527	22,800	22,800	
Co. Commissioners & Mngr.	53,450	68,200	63,105	70,159	68,200	
Board of Elections	6,010	15,762	3,426	15,905	15,905	
Register of Deeds	975	1,300	950	2,300	2,300	
Tax Administration	20,653	43,380	23,100	61,484	61,484	
Total Training & Conference	502,620	909,375	813,333	1,530,632	1,117,593	-

	FY 21-22 FY 22-23			FY 23-24		
	Actual	Original	Estimate	Request	Recommend	Adopted
MATERIALS & SUPPLIES						
Animal Shelter	-	-	-	144,100	144,100	
Emergency Services	1,184,485	1,347,605	1,279,010	1,400,451	1,215,143	
Sheriff	1,748,379	2,442,816	2,416,384	3,067,229	2,384,430	
Youth Services	468	500	500	500	500	
Family Justice Center	3,070	11,000	10,640	9,734	9,734	
Environmental Assistance & Protection	23,049	41,721	30,570	46,035	44,090	
Health and Human Services	-	-	-	3,500	3,500	
Social Services	240,851	262,480	378,210	1,345,871	721,021	
Public Health	3,688,680	5,624,300	3,420,615	2,651,310	2,640,260	
Behavioral Health Services	-	14,500	13,000	2,618,631	2,616,891	
NC Cooperative Extension	52,178	107,272	60,840	95,992	95,992	
Library	929,622	1,101,585	930,276	1,130,660	1,109,335	
Parks and Recreation	931,111	1,003,515	1,004,231	1,135,515	1,073,815	
Airport	123,952	112,620	88,785	123,110	113,230	
Community and Economic Development	2,674	7,900	6,700	3,150	3,150	
Budget & Management	1,395	5,750	250	2,750	2,750	
Finance	16,381	20,000	16,539	20,000	20,000	
General Services	3,617,432	3,493,305	3,604,787	3,696,879	3,677,403	
Human Resources	21,883	38,050	1,000	41,250	40,850	
Management Information Services	474,024	576,300	494,040	742,600	674,860	
MapForsyth	1,289	5,210	-	5,210	5,210	
Attorney	5,022	15,600	4,047	15,700	15,700	
Co. Commissioners & Mngr.	17,112	62,850	27,850	51,350	51,350	
Communications	-	-	39,897	13,000	13,000	
Board of Elections	43,563	16,969	-4,396	47,510	47,510	
Register of Deeds	18,382	32,170	12,050	31,170	31,170	
Tax Administration	30,475	36,475	23,950	53,141	53,141	
Total Materials & Supplies	13,175,477	16,380,493	13,859,775	18,496,348	16,808,135	-
OTHER OPERATING COSTS						
Animal Shelter	-	-	-	1,300	1,300	
Emergency Services	207,921	249,075	24,390	26,540	24,600	
Sheriff	500,111	766,236	799,223	213,106	86,776	
Youth Services	29,743	-	-	-	-	
Family Justice Center	-	4,800	3,200	2,800	2,000	
Environmental Assistance & Protection	1,134	9,210	5,523	4,185	3,448	

	FY 21-22 FY 22-23			FY 23-24		
	Actual	Original	Estimate	Request	Recommend	Adopted
OTHER OPERATING COSTS (Cont	inued)					
Social Services	9,887,944	11,320,627	9,921,825	11,699,822	11,629,822	
Aging Services	-	1,500	-	-	-	
Public Health	54,586	134,443	40,633	39,641	39,641	
Behavioral Health Services	-	12,940	19,740	9,105	9,105	
NC Cooperative Extension	4,445	15,009	2,483	11,454	11,454	
Library	30,143	38,800	21,315	20,660	20,660	
Parks and Recreation	130,530	225,950	178,116	11,300	10,950	
Airport	1,104	34,637	8,677	3,825	3,825	
Community and Economic Development	20,052	71,165	47,890	57,765	57,765	
Budget & Management	1,275	2,000	250	1,000	1,000	
Finance	4,073	8,000	5,795	6,000	6,000	
General Services	16,789	103,035	15,653	16,109	16,109	
Human Resources	12,748	24,534	-	34,597	24,597	
Management Information Services	10,000	13,600	13,000	10,400	10,400	
MapForsyth	2,080	4,110	20	3,110	3,110	
Attorney	4,429	11,500	4,260	10,300	10,300	
Co. Commissioners & Mngr.	4,298	10,195	6,550	10,100	10,100	
Commissioners	-	-	500	2,000	2,000	
Board of Elections	5,064	9,810	0	1,360	1,360	
Register of Deeds	1,034	3,650	1,050	1,650	1,650	
Tax Administration	21,206	51,035	23,000	34,035	34,035	
Non-Departmental	175,074	192,480	172,814	1,884,858	1,864,858	
Total Other Operating Costs	11,125,783	13,318,341	11,315,907	14,117,022	13,886,865	-
PRIOR YEAR ENCUMBRANCES						
Non-Departmental	-	1,800,000	-	1,800,000	1,800,000	
Total PY Encumbrances	-	1,800,000	-	1,800,000	1,800,000	-
CONTINGENCY						
Behavioral Health Services	-	-	-	6,019,000	6,019,000	
Public Health	-	1,353,420	-	-	-	
Youth Services	-	925,352	-	-	-	
NC Cooperative Extension	-	26,500	-	26,952	26,952	
Library	-	-	-	-	-	
Airport	-	36,055	-	471,848	572,269	
Debt	-	-	-	2,818,354	2,818,354	
Non-Departmental	-	3,892,919	-	4,414,052	4,414,052	
Total Contingency	-	6,234,246	-	13,750,206	13,850,627	-

	FY 21-22	FY 22	2-23	FY 23-24			
	Actual	Original	Estimate	Request	Recommend	Adopted	
<u>PROPERTY</u>							
Emergency Services	174,848	120,000	185,332	1,430,062	111,762		
Sheriff	188,893	209,563	285,731	1,840,774	312,400		
Environmental Assistance & Protection	28,000	36,000	123,497	37,000	36,000		
Social Services	-	-	-	407,500	407,500		
Public Health	29,261	30,000	-	-	-		
NC Cooperative Extension	19,740	-	29,950	-	-		
Library	80,213	-	-	125,220	125,220		
Parks and Recreation	741,651	90,000	92,000	373,501	85,000		
Airport	73,329	-	5,400	95,900	67,000		
Finance	508,926	650,000	650,401	655,000	30,000		
General Services	748,182	68,700	633,686	47,000	47,000		
Management Information Services	-	91,000	90,500	115,000	115,000		
Register of Deeds	-	60,000	-	-	-		
Total Property	2,593,043	1,355,263	2,096,497	5,126,957	1,336,882	-	
PAYMENTS TO OTHER AGENCI	<u>ES</u>						
Emergency Management	333,833	480,180	-	500,730	500,730		
Emergency Services	232,742	238,964	238,964	241,040	241,040		
Sheriff	438,717	679,170	667,908	678,760	678,760		
Youth Services	971,352	-	925,352	925,352	925,352		
Environmental Assistance & Protection	90,593	12,000	12,000	12,000	12,000		
Inspections	409,928	615,550	615,550	626,650	626,650		
Social Services	607,188	916,520	-	-	-		
Aging Services	611,781	435,000	684,282	431,500	431,500		
Public Health	90,597	94,915	-	-	-		
Behavioral Health Services	1,898,510	1,198,679	1,338,930	385,000	385,000		
NC Cooperative Extension	49,629	75,200	-	77,800	77,800		
FTCC	11,392,699	11,493,588	-	12,044,719	11,811,010		
WSFCS	157,548,834	159,123,281	161,048,980	175,475,922	166,362,985		
Parks	623,279	535,000	-	-	-		
Community and Economic Development	4,485,236	2,372,668	2,459,141	4,259,696	4,144,696		
Planning	1,139,325	1,572,500	1,572,500	1,728,570	1,728,570		
Purchasing	105,375	152,040	152,040	150,980	150,980		
Special Appropriations	1,150,797	988,337	920,669	8,228,850	2,317,977		
Non-Departmental	•	•	•		•		
Total Payments T/O Ags.	182,180,415	180,983,592	170,636,316	205,767,569	190,395,050	_	

	FY 21-22	FY 22-23			FY 23-24		
	Actual	Original	Estimate	Request	Recommend	Adopted	
OTHER FINANCING USES							
Emergency Services	-	27,919	-	27,919	27,919		
WSFCS	1,735,000	1,735,000	1,735,000	1,735,000	1,735,000		
Parks	-	-	-	151,480	151,480		
Community and Economic Development	52,190	52,190	52,190	52,190	52,190		
Non-Departmental	92,190,212	1,850,000	-	2,750,000	2,750,000		
Total Other Financing Uses	93,977,402	3,665,109	1,787,190	4,716,589	4,716,589	-	
DEBT SERVICE							
Debt	-	-	-	86,984,070	86,984,070		
Airport	-	1,223,603	1,223,603	1,221,412	1,221,412		
Non-Departmental	81,925,180	80,423,223	-	-	-	-	
Total Debt Service	81,925,180	81,646,826	1,223,603	88,205,482	88,205,482	-	
TOTAL GENERAL FUND	568,395,840	532,874,784	389,569,283	604,443,384	569,204,417		

	FY 21-22 FY 22-23				FY 23-24				
	Actual	Original	Estimate	Request	Recommend	Adopted			
				<u> </u>		<u> </u>			
<u>TAXES</u>									
Non-Departmental	370,776,639	400,575,486	410,836,081	451,669,986	416,640,064				
Total Taxes	370,776,639	400,575,486	410,836,081	451,669,986	416,640,064	-			
LICENSES & PERMITS									
Emergency Services	3,200	3,500	3,500	3,500	3,500				
Sheriff	400,086	250,100	311,503	300,100	280,100				
Environmental Assistance & Protection	217,588	205,750	196,550	206,750	206,750				
Public Health	257,029	226,000	212,138	236,100	236,100				
Register of Deeds	60,800	65,000	65,519	65,000	65,000				
Non-Departmental	22,256	1,000	508	1,000	1,000				
Total Licenses & Permits	960,959	751,350	789,718	812,450	792,450	-			
INTERGOVERNMENTAL									
Emergency Services	294,389	822,194	337,789	633,311	633,311				
Sheriff	2,224,040	3,233,215	3,416,486	3,247,550	3,247,550				
Youth Services	940,852	940,852	940,852	940,852	940,852				
Family Justice Center	50,000	-	-	-	-	-			
Environmental Assistance & Protection	814,916	737,000	721,424	786,305	786,305				
Inspections	-		-	-	-	-			
Social Services	25,042,102	26,931,008	24,399,732	29,082,981	27,326,473				
Aging Services	172,157	-	-	-	-				
Public Health	7,407,159	12,593,532	6,884,041	10,291,921	10,291,921				
Behavioral Health Services	117,577	120,000		6,139,000	6,139,000				
NC Cooperative Extension	422,090	40,030		121,298	121,298				
Library	318,780	316,000	341,777	440,672	440,672				
Parks and Recreation	999,982	537,316	537,316	656,673	656,673				
Community and Economic Development	181,900	817,502	797,502	197,000	1,977,000				
General Services	342,208	470,000	449,000	479,000	479,000				
MapForsyth	171,024	236,131	171,024	263,369	263,369				
Board of Elections	63,718	-		126,868	126,868				
Non-Departmental	7,635,350	6,876,118	8,480,199	8,088,074	8,088,074				
Total Intergovernmental	47,198,244	54,670,898	47,477,142	61,494,874	61,518,366	-			
· ·	, ,	, ,	, ,		, ,				
CHARGES FOR SERVICES									
Animal Shelter	-	-	-	141,000	141,000				
Emergency Services	9,138,797	10,689,900	11,319,515	12,129,165	12,104,165				
Sheriff	5,767,292	5,909,260	5,724,026	6,493,320	6,468,320				

	FY 21-22	FY 22	-23		FY 23-24	
	Actual	Original	Estimate	Request	Recommend	Adopted
CHARGES FOR SERVICES (Contin	iued <u>)</u>	-		<u> </u>		
Environmental Assistance &	500	1 750	2.250	1 750	1 750	
Protection	590	1,750	2,250	1,750	1,750	
Inspections	-	508,520	508,520	359,930	359,930	
Social Services	139,268	421,300	281,600	313,900	313,900	
Public Health	1,020,777	1,060,781	1,042,161	1,132,848	1,132,848	
NC Cooperative Extension	5,425	22,200	500	20,444	20,444	
Library	13,401	24,090	12,220	13,250	13,000	
Parks and Recreation	4,474,526	4,371,375	4,330,980	4,727,775	4,589,375	
Finance	243,305	280,500	289,819	289,500	262,500	
General Services	866	3,000	100	4,000	4,000	
Board of Elections	13,939	-	-	-	-	
Register of Deeds	6,534,635	5,324,204	5,399,323	5,721,204	5,806,204	
Tax Administration	792,059	1,122,691	-	1,288,186	1,288,186	
Non-Departmental	-	75	-	75	75	
Total Charges for Services	28,144,880	29,739,646	28,911,014	32,636,347	32,505,697	-
EARNINGS ON INVESTMENTS						
Register of Deeds	3,720	1,500	10,000	1,500	1,500	
Non-Departmental	377,724	1,000,000	5,088,000	5,250,000	5,250,000	
Total Earnings on Invest.	381,444	1,001,500	5,098,000	5,251,500	5,251,500	-
OTHER REVENILES						
OTHER REVENUES	1 601 072	1 707 202	1 265 200	1 021 750	1 021 750	
Emergency Services Sheriff	1,601,972 632,834	1,797,303 522,590	1,265,300 709,089	1,831,758 544,340	1,831,758 542,590	
Youth Services	29,743	522,590	709,089	544,540	542,590	
Family Justice Center	100	-	-	-	-	
Environmental Assistance &	100	_	_	_	_	
Protection	16,639	300	2,613	300	300	
Social Services	308,883	332,975	273,460	776,458	292,775	
Public Health	2,343,173	3,602,485	3,001,689	1,472,443	1,472,443	
Behavioral Health	-	-	-	2,157,160	2,157,160	
NC Cooperative Extension	72,826	93,390	22,281	76,581	76,581	
Library	63,041	78,765	61,518	66,715	66,715	
Parks and Recreation	583,728	551,429	509,261	526,620	539,620	
Airport	3,221,548	3,270,609	3,635,365	3,903,765	3,903,765	
Community and Economic Development	27,842	-	2,531	160,000	160,000	
Finance	_	_	46,175	_	_	
General Services	- 4,359,073	- 812,101	745,116	675,400	- 675,400	
Human Resources	3,293	6,400	-	6,400	6,400	
Haman Nesources	3,233	0,400	-	0,400	0,400	

	FY 21-22 FY 22-23			FY 23-24		
	Actual	Original	Estimate	Request	Recommend	Adopted
OTHER REVENUES (Continued)						
Management Information Services	431,501	-	-	-	-	
MapForsyth	1,062	-	-	-	-	
Attorney	745,898	-	-	-	-	-
Board of Elections	24	-	-	-	-	-
Co. Commissioners & Mngr.	281	-	300	-	-	-
Register of Deeds	2,098	2,500	24,003	2,607	2,607	
Tax Administration	285,454	305,100	-	305,000	305,000	
Non-Departmental	512,266	770,000	735,701	770,000	770,000	
Total Other Revenues	15,243,279	12,145,947	11,034,402	13,275,547	12,803,114	-
OTHER FINANCING SOURCES						
Debt	_	-	-	3,650,000	3,650,000	
Emergency Services	60,000	456,280	456,280	867,736	456,280	
Sheriff	-	261,780	-	461,670	332,670	
Non-Departmental	90,034,282	12,821,430	9,171,430	13,029,890	13,029,890	
Total Otr Financing Sources	90,094,282	13,539,490	9,627,710	14,359,296	13,818,840	-
FUND BALANCE						
Debt Service	-	-	-	8,147,577	8,147,577	
Animal Shelter	-	541,384	-	-	-, ,-	
Sheriff	-	104,438	-	178,824	178,824	
Emergency Services	-	-	-	-	-	
Family Justice Center	_	50,000	-	_	-	
Behavioral Health Services	_	649,400	-	1,307,085	1,307,085	
Public Health	_	615,000	-	-	-	
Social Services	-	-	-	1,163,970	1,163,970	
Youth Services	-	-	-	-	-	
NC Cooperative Extension	-	4,000	-	-	-	
Community and Economic						
Development	-	-	-	-	-	
Register of Deeds	-	45,659	-	45,659	45,659	
Non-Departmental	-	21,119,353	-	15,031,271	15,031,271	
Total Fund Balance	-	23,129,234	-	25,874,386	25,874,386	-
TOTAL GENERAL FUND	552,799,727	<u>535,553,551</u>	513,774,067	605,374,386	569,204,417	

GENERAL FUND TABLE OF CONTENTS

County Organizational Chart

Forsyth County Personnel Positions by Service Areas

Public Safety Service Area Charts

Emergency Management

Interagency Communications

Sheriff

Emergency Services

Family Justice Center

Environmental Management Service Area Charts

Environmental Assistance and Protection

Inspections

Health Services Area Charts

Behavioral Health Services

Public Health

Social Services Area Charts

Health and Human Services

Social Services

Aging Services

Youth Services

Education Services Area Charts

NC Cooperative Extension

Forsyth Technical Community College

Winston-Salem/Forsyth County Schools

Culture & Recreation Service Area Charts

Library

Parks

Community and Economic Development Service Area Charts

Community and Economic Development

Planning

Airport

Administration & Support Service Area Charts

Budget and Management

Management Information Services

Finance

General Services

Human Resources

Purchasing

MapForsyth

Attorney

County Commissioners & Manager

Communications

General Governmental Service Area Charts

Board of Elections

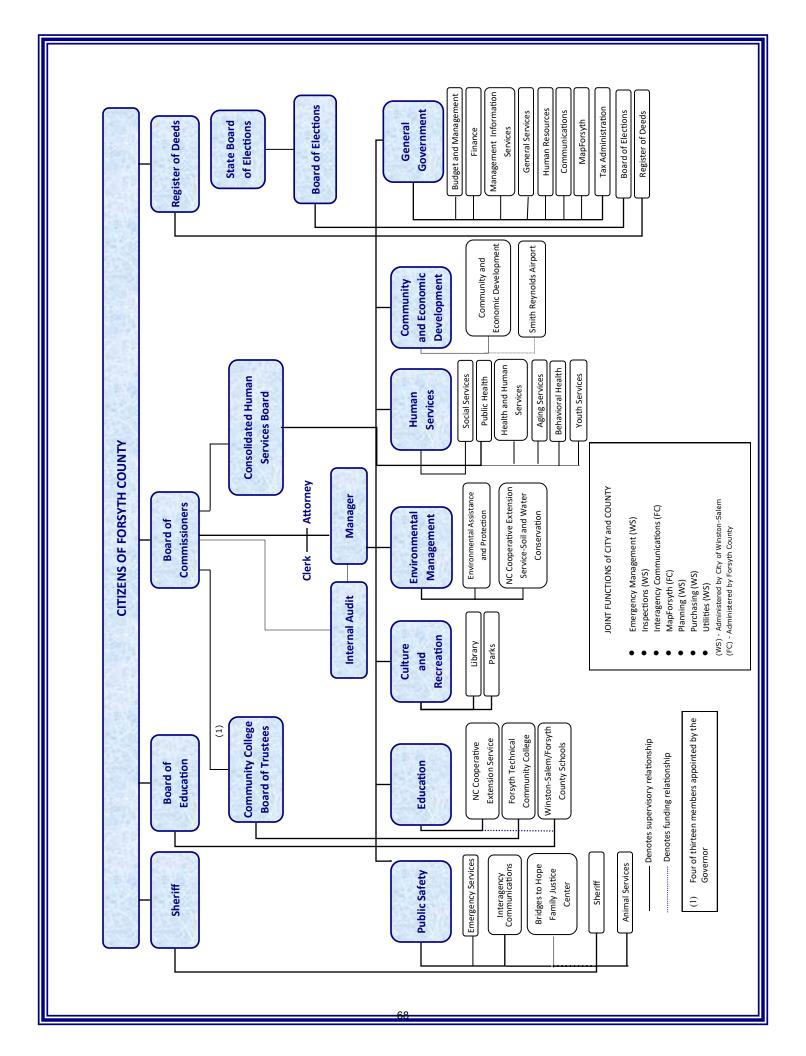
Register of Deeds

Tax Administration

Non-Departmental

Special Appropriations

Debt Service

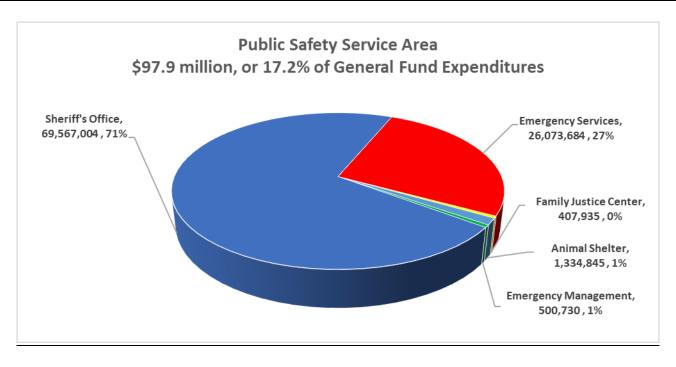


	FY 21-22	FY 22	FY 22-23		FY 23-24	
_	Actual	Budget	Estimate	Request	Recommend	Adopted
Public Safety						
Animal Services						
Full	0	0	15	15	15	
Part	0	0	2	2	2	
Interagency Communications						
Full	2	2	2	0	0	
Part	0	0	0	0	0	
Sheriff						
Full	614	612	601	624	610	
Part	22	21	25	20	20	
Emergency Services						
Full	247	266	266	295	267	
Part	17	15	15	15	15	
Court Services						
Full	5	5	5	5	5	
Part	0	0	0	0	0	
Total Service Area - Full	868	885	889	939		
Total Service Area - Part	39	36	42	37	37	
Environmental Management						
Environmental Assistance & Protection						
Full	24	25	25	25	25	
Part	1	1	1	1	1	
Total Service Area - Full	24	25	25	25	25	
Total Service Area - Part	1	1	1	1	1	
<u>Health</u>						
Public Health						
Full	281	276	281	269	266	
Part	25	15	25	26	26	
Behavioral Health						
Full	1	8	9	13	13	
Part	0	0	0	0		
Total Service Area - Full	282	284	290	282	279	
Total Service Area - Part	25	15	25	26	26	

	FY 21-22	FY 22-23			FY 23-24	
_	Actual	Budget	Estimate	Request	Recommend	Adopted
Social Services						
Health and Human Services						
Full	0	5	5	5	5	
Part	0	0	0	0	0	
Social Services						
Full	518	516	516	552	516	
Part	0	0	0	0	0	
Total Service Area - Full	518	521	521	557	521	
Total Service Area - Part	0	0	0	0	0	
Education						
N.C. Cooperative Extension Service						
Full	17	18	19	20	19	
Part	2	2	2	1		
Total Service Area - Full	17	18	19	20	19	
Total Service Area - Part	2	2	2	1	2	
Culture & Recreation Library						
Full	91	94	94	94	94	
Part	46	46	46	46	46	
Parks & Recreation						
Full	67	67	67	67	67	
Part	115	119	119	119	119	
Total Service Area - Full	158	161	161	161		
Total Service Area - Part	161	165	165	165	165	
Community & Economic Development						
Community and Economic Development						
Full	8	8	8	8		
Part	1	1	1	1	1	
Smith Reynolds Airport						
Full	10	10	10	10	10	
Part	0	0	0	0		
Total Service Area - Full	18	18	18	18		
Total Service Area - Part	1	1	1	1	1	

	FY 21-22	FY 22	2-23		FY 23-24	
	Actual	Budget	Estimate	Request	Recommend	Adopted
Administration & Support						
Budget & Management						
Full	7	7	7	7	7	
Part	0	0	0	0	0	
Management Information Services						
Full	39	37	35	35	35	
Part	0	0	0	0	0	
Finance						
Full	23	24	21	21	21	
Part	0	0	0	0	0	
General Services						
Full	116	117	117	117	117	
Part	1	1	1	1	1	
Human Resources						
Full	12	13	13	17		
Part	0	4	5	5	5	
MapForsyth						
Full	7	9	9	9		
Part	0	0	0	0	0	
Attorney						
Full	15	15	15	15		
Part	0	0	0	0	0	
County Commissioners & Manager						
Full	8	11	7	7	7	
Part	2	2	2	0	0	
Communications						
Full	0	0	5	5	5	
Part	0	0	0	0	0	
Total Service Area - Full	227	233	229	233		
Total Service Area - Part	3	7	8	6	6	
General Government						
Board of Elections						
Full	10	10	10	10	10	
Part	28	28	28	28		
Register of Deeds						
Full	20	20	20	20	20	
Part	2	2	2	0		

	FY 21-22	FY 21-22 FY 22-23		FY 23-24				
	Actual	Budget	Estimate	Request	Recommend	Adopted		
Tax Administration								
Full	73	74	75	75	5 75			
Part	1	1	1	1	. 1			
Total Service Area - Full	103	104	105	105	105			
Total Service Area - Part	31	31	31	29	29			
Grand Total								
Full-Time Positions	2,215	2,249	2,257	2,340	2,258			
Part-Time Positions	263	258	275	266	267			
Departmental Changes:								
Departmental changes.	The decision by	the Humane	Society to ter	minate its ag	reement with t	he County		
Animal Shelter	The decision by the Humane Society to terminate its agreement with the County led to the shifting of four positions from the Sheriff's Office and the creation of							
	other positions in order to operate the Animal Shelter.							
	As mentioned above, the Sheriff's Office had four positions shifted out of the							
	department for Animal Shelter operations. The Sheriff's Office has also							
Sheriff	requested several positions through Alternative Service Level requests with							
	additional information available in the Appendices.							
	Emergency Services is absorbing Interagency Communications in the FY24							
Emergency Services	budget, resulting in two additional positions. Emergency Services has also							
Emergency Services	requested several positions through Alternative Service Level requests with							
	additional information available in the Appendices.							
	Public Health's	s positions ar	e impacted b	y the shift o	f the Pharmacy	to		
Public Health	Behavioral Health as well as the FROST program. Additionally, several							
r ubile Health	temporary positions that were created to assist with vaccination efforts are							
	not funded in FY24.							
Social Services	DSS has requested several positions through Alternative Service Level requests							
	with additional information available in the Appendices. Medicaid expansion is							
	the most significant of these requests.							
MIS	The FY23 Adopted Budget included funds to establish a Communications							
	Department for the County. Three positions shifted out of MIS into this new							
	department. The new ERP system also created the need for additional							
	positions.							
Finance	Risk Management is shifting to Human Resources in FY24, resulting in three							
i mance	positions shifting from Finance to Human Resources.							



Operating Goals & Objectives:

Create a community that s safe, healthy, convenient and pleasant. This will be accomplished by:

- a. Meeting the law enforcement needs of the unincorporated areas of the County, as well as several municipalities through the Sheriff's Office which patrols, investigates crime, executes court orders, serves papers and eviction notices, and collects judgments.
- b. Providing School Resource Officers in middle and high schools throughout the County.
- c. Meeting space needs for detention facilities for the adult populations of the County.
- d. Providing adequate security services for the State-administered Court system.
- e. Providing responsive and professional fire protection to unincorporated areas of the County.
- f. Providing assistance related to animal services through picking up strays, unwanted, sick or injured animals, and dangerous and aggressive animals.
- g. Providing safe, humane housing for strays, abandoned, abused and impounded animals.
- h. Enforcing state and local laws concerning animals and investigating animal bites and reports of animal cruelty.
- i. Providing special financial support to endeavors of the State-administered District Attorney's office.
- j. Maintaining responsive and professional emergency ambulance services throughout all areas of the County, both incorporated and unincorporated.
- k. Providing the rabies quarantine program
- I. Aiding the community before, during, and after disasters both natural and man-made.
- m. Administering programs related to animals, including responsible adoption program, lost and found program, and microchip ID program.

ANIMAL SERVICES

Mission: To protect the public's health and safety and to support the welfare of animals in our community. Animal Services provides a safe haven to stray, injured, and homeless pets within Forsyth County. The animal shelter follows a model where the largest impact for the community and their animals is through collaborative efforts and community relationships. Animal Services works to place healthy and safe animals either in adoptive homes or transfer out to a partner organization and sister shelters. Animal Services promotes responsible pet ownership in Forsyth County.

Program Descriptions:

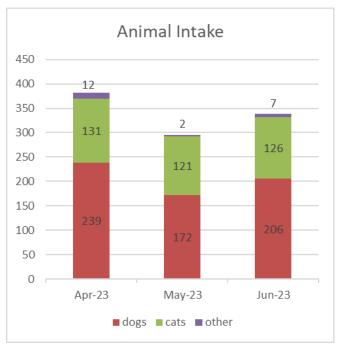
Custody & Care — responsible for providing safe, humane housing and care for stray, unwanted, abandoned, abused, and impounded animals. Responsibilities include feeding, cleaning, health evaluation and treatment, behavior evaluation, vaccinations, micro-chipping and humane euthanasia. The Custody & Care staff cares for an average of 200 animals daily while maintaining the standards,

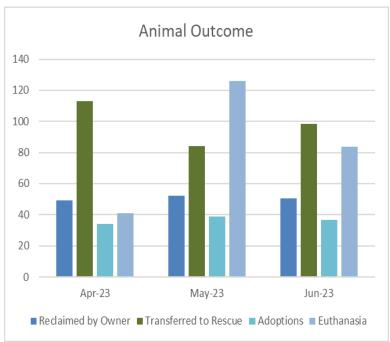
certifications and licenses required by the NC Animal Welfare Act.

In conjunction with the Animal Protection & Control Advisory Board, this program facilitates communication and coordination of animal interest organizations. Provides public/private partnership programs which benefit the people and animals of the community.

Accomplishments: Forsyth County resumed custody and care responsibilities of dogs and cats in the Animal Shelter on Sturmer Park Circle in April 2023. The County had been in an agreement with the Forsyth County Humane Society to provide custody and care services since January 2018. The County received necessary licenses for operations, became fully staffed in May 2023. In FY24, Animal Services staff will continue to protect the public health and safety of the community while strengthening relationships, and building new ones, in the animal welfare community of Forsyth County and beyond.

Key Performance Measures:





Budget Highlights: The FY24 Recommended Budget for Animal Services is a net county dollar amount of \$1,193,845. FY24 represents the first full year of Forsyth County performing all animal custody and care services since 2018. The County had been in contract with the Forsyth County Humane Society to provide the custody and care of all dogs and cats at the animal shelter on Sturmer Park Circle, but the agreement ended on March 31, 20223. The Forsyth County Sheriff's Office will continue to provide animal enforcement services, but all shelter operations will be managed by the new Animal Services Department.

ANIMAL SERVICES

PROGRAM SUMMARY						
	FY 21-22	FY 22-23			FY 23-24	
_	Actual	Amended	Estimate	Request	Recommend	Adopted
Animal Services	-	664,345	254,859	1,334,845	1,334,845	-
Total	-	<u>664,345</u>	<u>254,859</u>	<u>1,366,367</u>	<u>1,366,367</u>	
	FY 21-22	FY 22-23			FY 23-24	
	Actual	Amended	Estimate	Request	Recommend	Adopted
EXPENDITURES Personal Services						
Salaries and Wages	_	289,501	8,207	635,701	635,701	_
Employee Benefits	_	127,897	205	178,512	178,512	-
Total Personal Services	-	417,398	8,412	814,213	814,213	-
On southing Forman diturns						
Operating Expenditures Professional & Technical Fees		55,682	55,682	209,104	209,104	
Froiessional & recinical ree:	_	33,082	33,082	209,104		terinary Fees
Other Purchased Services	_	82,300	82,300	194,650	194,650	termary rees
other raremasea services		02,300		· ·	erating, Insurai	nce nremiums
Training & Conference	-	2,500	2,000	3,000	3,000	-
Materials & Cumplies		102.065	102.065	144 100	144 100	
Materials & Supplies	-	103,965	103,965	144,100	144,100	- Ipplies, Food
Other Operating Costs	_	2,500	2,500	1,300	1,300	ipplies, roou -
Other Operating Costs		2,300	2,300	1,300	1,300	_
Payments to Other Agencies	-	-	-	-	-	
Total Operating Exps.	-	246,947	246,447	552,154	552,154	-
Capital		-	-	-	-	-
TOTAL EXPENDITURES	-	664,345	<u>254,859</u>	1,366,367	<u>1,366,367</u>	
Cost-Sharing Expenses						-
REVENUES		<u>541,384</u>	<u>541,384</u>	141,000	<u>141,000</u>	
Positions	-	15/0	15/2	15/2	15/2	

EMERGENCY MANAGEMENT

Department Mission: The mission of the Winston-Salem/Forsyth County Office of Emergency Management is to aid the community before, during, and after unusual events and major disasters through educational services, open communications, and cooperative efforts.

Program Descriptions:

Emergency Management - Coordinates the preparation of City/County agencies and other community resources for response to and recovery from disasters and unusual events on a 24-hour basis. It also manages the Forsyth County Homeland Security/Preparedness Task Force that consists of more than 20 local emergency response agencies and coordinates the implementation and maintenance of the

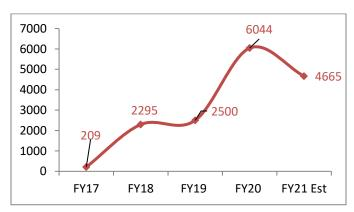
National Incident Management System (NIMS) for municipal and county emergency response and recovery.

HAZMAT - Provides hazardous material support services in Forsyth County. Conducts pre-incident surveys of businesses with hazardous materials and provides training to outside agencies and emergency responders.

Emergency Management is a joint City/County agency administered by the City of Winston-Salem. For more information, please visit:

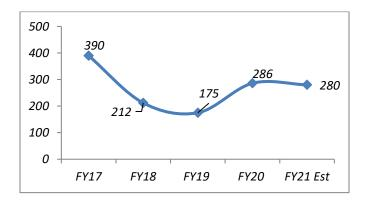
http://www.cityofws.org/departments/emergencymanagement

Key Performance Measures:



Training Hours Provided





National Incident Management System Responders Trained

316
Number of Incident Responses
11
Total Multi-Agency Disaster Simultaions

PROGRAM SUMMARY

	FY 21-22	FY 22-23		FY 23-24			
	Actual	Original	Estimate	Request	Recommend	Adopted	
Emergency Management	333,833	480,180	-	500,730	500,730	-	
Total County Share	333,833	480,180		500,730	500,730		



INTERAGENCY COMMUNICATIONS

Department Mission: To coordinate and manage the infrastructure, assets, and resources associated with the 800 MHz digital trunked radio system that is jointly owned by Forsyth County and the City of Winston-Salem. To guide both public safety and non-emergency agencies in the coordinated use of the system as they respond to the needs of the public and to assist them in addressing their interoperable communication needs.

Goals:

- Continue to maintain existing system operation until cutover to new system occurs.
- Select vendor and award contract for a new radio system and migrate to new system.
- Develop plan to create a comprehensive internal technical/service/maintenance staff to support new radio system moving into the future.

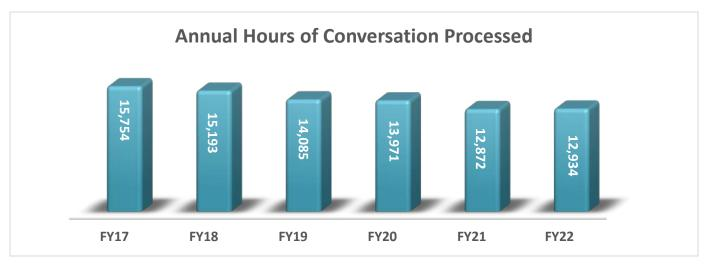
Program Descriptions:

Interagency Communications - assist County and City departments with planning and usage of two-way radios to increase departmental efficiency; maintain compliance with the Federal Communications Commission rules and technical parameters; manage radio system security and operational integrity.

Current Initiatives:

- Make necessary repairs to system support equipment.
- Repair subscriber equipment "as needed".

- Continue to prove responsive to system user's issues.
- Work with third party providers to ensure timely resolution of system problems.
- Procurement of spare parts needed to keep the system running.
- Negotiate with bidders to obtain the best new system for the least cost.
- Communicate with each city and county radio system user group/agency on exact types and quantities of subscriber equipment needed.
- Work with awarded bidder to review and finalize new system design.
- Maintain constant dialog with radio system users on project status/progress.
- Attend training offered by new system vendor during implementation to establish system support needs.
- Secure funding for additional staff to include new system training, needed equipment and salaries.
- Work with industry peers and HR to develop PDQs for in-house system technicians.
- Develop and continuously update competitive salary and benefit packages via already established job reclassification measures in order to remain competitive and attract the best talent in the industry of radio communications.
- Define desired educational levels and prior experience for prospective employees to ensure selection of competent personnel with good working ethics and a spirit of cooperation.



Budget Highlights: The FY24 Recommended Budget reflects a decrease of \$533,142 or -50.4% in expenditures over the FY23 Adopted Budget and a decrease of \$78,140 or -17.3% in revenue over the FY23 Adopted Budget. These changes result in a decrease of \$455,002 or -75.2% in net County dollars for FY24. The primary driver of this budget is a reduction in a contract for an equipment maintenance as the new Communications system comes online in FY24.

INTERAGENCY COMMUNICATIONS

PROGRAM SUMMARY						
	FY 21-22	FY 22	-23		FY 23-24	
	Actual	Original	Estimate	Request	Recommend	Adopted
Interagency Communications	855,400	1,057,719	989,600	564,777	524,577	-
TOTAL EXPENDITURES	<u>855,400</u>	<u>1,057,719</u>	<u>989,600</u>	<u>564,777</u>	<u>524,577</u>	_
	FY 21-22	FY 22		_	FY 23-24	
Francis ditarias	Actual	Original	Estimate	Request	Recommend	Adopted
Expenditures Personal Services						
Salaries & Wages	147,670	138,514	158,552	148,844	148,844	_
Other	813	312	812	312	312	_
Employee Benefits	49,209	53,212	52,851	57,557	57,557	_
Total Personal Services	197,692	192,038	212,215	206,713	206,713	
	,,,,,	,,,,,,,	,			
Operating Expenditures						
Maintenance Service	506,565	597,762	608,235	105,000	100,500	-
,	Maintenance contro	act for radio syst	em. Non-warran	ity maintenance	e @ tower sites &	on equipment
Rent	70,100	72,700	72,695	75,345	75,345	-
	C	ommunication to	ower site leases o	at Walkertown,	Kernersville, and	Old Richmond
Construction Services	8,250	-	19,500	20,000	20,000	-
						C Installation
Other Purchased Services	17,308	21,100	17,930	22,800	22,800	-
T	Insurance pr		-		mote tower sites,	teleprocessing
Training & Conference	-	3,700	3,250	4,000	3,800	-
General Supplies	21,473	35,200	21,135	22,200	22,200	_
General Supplies	21,473				nt, uniforms, and o	office sunnlies
Energy	30,985	42,000	28,500	39,000	39,000	-
	33,333	,000	20,000	,	natural gas costs	at tower sites
Operating Supplies	2,951	9,000	1,950	7,000	6,000	-
				Ge	nerator batteries,	UPS modules
Other Operating Costs	75	10,300	4,190	300	300	-
				Insurai	nce claims; membe	erships & dues
Other Financing Uses	-	-	-	-	-	-
					rm upgrade projec	t costs to CPO
Total Operating Exps.	657,707	791,762	777,385	295,645	289,945	-
Capital Outlay	-	46,000	-	34,500	-	-
		HVAC uni	t replacement at	tower sites, str	obe tower lighting	replacement
Tfr to County Facilities Capital Projects	-	27,919	-	27,919	27,919	-
TOTAL EXPENDITURES	<u>855,399</u>	1,057,719	989,600	564,777	524,577	<u>=</u>
Cost-sharing Expenses	-	-	-	-	-	-
REVENUES	322,631	<u>452,775</u>	404,092	<u>374,635</u>	<u>374,635</u>	-
				-		_
POSITIONS(FT/PT)	2/0	2/0	2/0	2/0	2/0 🔽	2/0

SHERIFF'S OFFICE

Department Mission: To ensure the security of life and property, prevent crime and disorder, and enforce the laws of North Carolina and the United States.

Goals:

- Meet the citizens' expectations of living in a safe and secure community by serving as the primary Law Enforcement Agency in the unincorporated areas of Forsyth County as well as those municipalities that do not provide Law Enforcement Services.
- Promote a safe, healthy, diverse, and highly trained workforce.
- Enhance the image of and confidence in the Forsyth County Sheriff's Office to become a local and state leader of effective public safety services.
- Provide a safer community by securing individuals deemed to be a threat to public safety by a Court.
- Ensure individuals in custody, as well as staff, are safe at all times.
- Comply with State and Federal requirements pertaining to the management and operations of the Law Enforcement Detention Center.
- Develop and maintain user capability that provides quality assurance, awareness of existing or new processes and technologies, and identification of opportunities for efficiencies.

Program Descriptions:

Administrative Support/Support Services Bureau — includes special teams such as SWAT, tactical/high risk apprehension team, highway interdiction team and representation on Federal task forces such as the FBI, ATF, Homeland Security, U.S. Marshalls and DEA. Also includes narcotics, professional standards, internal affairs, training, human resources and public affairs. Support Services executes court orders, serves papers and eviction notices, and collects judgments countywide. Also includes agency leadership, permitting, 911 communications, information technology, fiscal management (financial and purchasing) and facilities maintenance.

Enforcement Bureau - provides patrol, investigation and realtime intelligence services to all of Forsyth County except Winston-Salem and Kernersville. The program also includes school resource officers for all of Forsyth County except Kernersville, court security at the Forsyth County Hall of Justice, animal services, sex offender registry, community outreach and victim services.

Detention Operations - maintains the jail, provides detention officers, and provides medical and food services for County

inmates. The program also provides transportation of inmates and the mentally challenged to various facilities.

Governor's Highway Safety Program - grant that supports a multi-jurisdiction DWI task force in Forsyth County.

DEA Forfeiture Purchasing - accounts for the spending of illegal drug seizure funds. Expenditures typically include equipment, training and other activities that enhance and support law enforcement in the community.

Current Initiatives:

Administrative Support/Support Services Bureau

- Obtain and maintain full staffing through enhanced recruitment efforts, competitive compensation, with concentration on detention.
- Minority recruitment initiatives to mirror EEOP and Sworn Officer Recruitment Plan.
- Build bridges with community through community outreach and enhanced agency branding.
- Assume the building security of the Hall of Justice.
- Improve employee safety and wellness.
- Administer the requirements of Concealed-Carry Permitting and employment background checks as required by State Law.

Enforcement Bureau

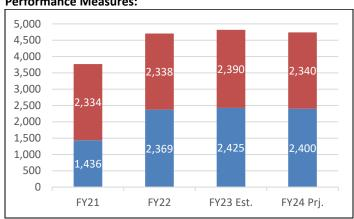
- Invest in People & Technology to increase emergency response capabilities and provide for a safe and secure community.
- While coordinating with State, Federal, and other local law enforcement agencies, provide School Resource Officers to the Winston-Salem/Forsyth County School System.
- Expand intelligence capabilities and task forces and increase emergency response capabilities.
- Suppress juvenile violence in the County (linked with SRO program)
- Educate the public to be responsible pet owners by connecting citizens with welfare groups for assistance and increasing awareness of laws and ordinances related to animals.

Detention Operations

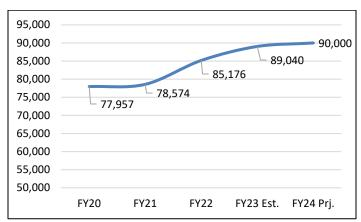
- Reduce inmate population at the Law Enforcement Detention Center.
- Maintain a safe and secure detention facility for staff, inmates, and guests.
- Improve conditions for individuals detained at the Detention Center.

SHERIFF'S OFFICE

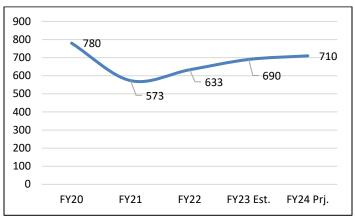
Performance Measures:



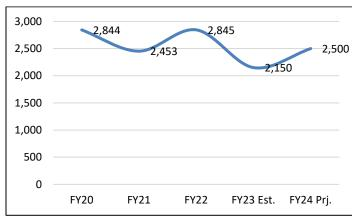
Crimes Against Property (blue)/Crimes Against Persons (red)



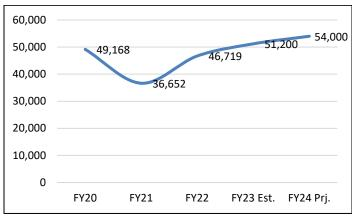
Patrol - Field Service Calls for Service



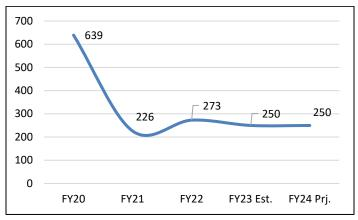
Detention - Average Daily Inmate Population



Patrol - Triple Zeros (No deputy available)



Judicial - # of Legal Processes Served



Animal Services - Citations Issued

Budget Highlights: The FY24 Recommended Budget reflects an expenditure increase of \$240,283, or .3%, over CYO and an increase in revenues of \$768,671, or 7.5%, over CYO. The FY24 Recommended budget is a net county dollar decrease of \$598,388, or .9%. Drivers of the change in expenditures are a decrease in Animal Services, as custody and care costs are moved to a new County Department, a reduction for a detention staffing contract which will now be reflected in the general budget ordinance to authorize the use of salary savings, decreases for claims no long being reflected on the department level, and in several contract increases, including the jail medical contract and the jail food service agreement. Increases in revenue include a \$549,370 increase for the School Resource Office agreement with WS/FCS, largely due to overtime and fleet increases. Jail Fees are also increasing in FY24, as are permit fees for concealed carry licenses. Personal Services are increasing by \$2,675,954, or 5.4%, in FY24, but high vacancies and the high turnover rate in detention mean lower than expected increases in Salaries and Benefits. The Sheriff's Office is requesting thirteen Alternate Service Level requests totaling \$5,542,923 of net county dollars.

SHERIFF'S OFFICE

PROGRAM SUMMARY FY 21-22 FY 22-23 FY 23-24 Actual Original Estimate Request Recommend Adop Admin/Support Bureau 7,607,448 8,935,957 7,719,465 10,109,061 9,072,021 Law Enforcement 20,275,615 22,388,839 23,401,047 23,740,728 22,767,979 Animal Services 2,377,322 2,435,015 2,643,680 1,429,878 1,429,878 Detention 29,622,823 35,289,276 28,410,767 38,879,445 35,758,150 Governor's Highway Safety 83,517 161,634 211,589 169,357 169,357 DEA Forfeiture Purchasing 67,317 116,000 208,839 332,670 332,670 JAG Grants 29,325 - 36,211 36,949 36,949 FY 21-22 FY 22-23 FY 23-24 Actual Original Estimate Request Recommend Adop EXPENDITURES Personal Services 31,490,061	- - - - -
Admin/Support Bureau 7,607,448 8,935,957 7,719,465 10,109,061 9,072,021 Law Enforcement 20,275,615 22,388,839 23,401,047 23,740,728 22,767,979 Animal Services 2,377,322 2,435,015 2,643,680 1,429,878 1,429,878 Detention 29,622,823 35,289,276 28,410,767 38,879,445 35,758,150 Governor's Highway Safety 83,517 161,634 211,589 169,357 169,357 DEA Forfeiture Purchasing 67,317 116,000 208,839 332,670 332,670 JAG Grants 29,325 - 36,211 36,949 36,949 Total 60,063,367 69,326,721 62,631,598 74,698,088 69,567,004 EXPENDITURES Personal Services Salaries & Wages 31,490,061 33,063,541 31,787,665 34,975,834 34,975,834 Employee Benefits 13,816,707 16,605,642 10,996,334 17,369,303 17,369,303	- - - - -
Law Enforcement 20,275,615 22,388,839 23,401,047 23,740,728 22,767,979 Animal Services 2,377,322 2,435,015 2,643,680 1,429,878 1,429,878 Detention 29,622,823 35,289,276 28,410,767 38,879,445 35,758,150 Governor's Highway Safety 83,517 161,634 211,589 169,357 169,357 DEA Forfeiture Purchasing 67,317 116,000 208,839 332,670 332,670 JAG Grants 29,325 - 36,211 36,949 36,949 Total 60,063,367 69,326,721 62,631,598 74,698,088 69,567,004 FY 21-22 FY 21-22 FY 22-23 FY 23-24 Recommend Adoption	- - - - - :ed
Animal Services 2,377,322 2,435,015 2,643,680 1,429,878 1,429,878 Detention 29,622,823 35,289,276 28,410,767 38,879,445 35,758,150 Governor's Highway Safety 83,517 161,634 211,589 169,357 169,357 DEA Forfeiture Purchasing 67,317 116,000 208,839 332,670 332,670 JAG Grants 29,325 - 36,211 36,949 36,949 Total 60,063,367 69,326,721 62,631,598 74,698,088 69,567,004 FY 21-22 FY 22-23 FY 23-24 Recommend Adop EXPENDITURES Personal Services Request Recommend Adop Salaries & Wages 31,490,061 33,063,541 31,787,665 34,975,834 34,975,834 Employee Benefits 13,816,707 16,605,642 10,996,334 17,369,323 17,369,303	- - - - :ed
Detention 29,622,823 35,289,276 28,410,767 38,879,445 35,758,150 Governor's Highway Safety 83,517 161,634 211,589 169,357 169,357 DEA Forfeiture Purchasing 67,317 116,000 208,839 332,670 332,670 JAG Grants 29,325 - 36,211 36,949 36,949 Total 60,063,367 69,326,721 62,631,598 74,698,088 69,567,004 EXPENDITURES Personal Services Salaries & Wages 31,490,061 33,063,541 31,787,665 34,975,834 34,975,834 Employee Benefits 13,816,707 16,605,642 10,996,334 17,369,323 17,369,303	- - - :ed
Governor's Highway Safety 83,517 161,634 211,589 169,357 169,357 DEA Forfeiture Purchasing JAG Grants 67,317 116,000 208,839 332,670 332,670 JAG Grants 29,325 - 36,211 36,949 36,949 Total 60,063,367 69,326,721 62,631,598 74,698,088 69,567,004 EXPENDITURES Personal Services Salaries & Wages 31,490,061 33,063,541 31,787,665 34,975,834 34,975,834 Employee Benefits 13,816,707 16,605,642 10,996,334 17,369,323 17,369,303	:ed
DEA Forfeiture Purchasing JAG Grants 67,317 116,000 208,839 332,670 332,670 Total 60,063,367 69,326,721 62,631,598 74,698,088 69,567,004 EXPENDITURES Personal Services Salaries & Wages 31,490,061 33,063,541 31,787,665 34,975,834 34,975,834 Employee Benefits 13,816,707 16,605,642 10,996,334 17,369,323 17,369,303	
JAG Grants 29,325 - 36,211 36,949 36,949 Total 60,063,367 69,326,721 62,631,598 74,698,088 69,567,004 EXPENDITURES Personal Services Salaries & Wages 31,490,061 33,063,541 31,787,665 34,975,834 34,975,834 Employee Benefits 13,816,707 16,605,642 10,996,334 17,369,323 17,369,303	
Total 60,063,367 69,326,721 62,631,598 74,698,088 69,567,004 EXPENDITURES Personal Services Salaries & Wages 31,490,061 33,063,541 31,787,665 34,975,834 34,975,834 Employee Benefits 13,816,707 16,605,642 10,996,334 17,369,323 17,369,303	ed
FY 21-22 FY 22-23 FY 23-24 Actual Original Estimate Request Recommend Adop EXPENDITURES Personal Services Salaries & Wages 31,490,061 33,063,541 31,787,665 34,975,834 34,975,834 Employee Benefits 13,816,707 16,605,642 10,996,334 17,369,323 17,369,303	ted
EXPENDITURES Personal Services Salaries & Wages 31,490,061 33,063,541 31,787,665 34,975,834 34,975,834 Employee Benefits 13,816,707 16,605,642 10,996,334 17,369,323 17,369,303	- - -
EXPENDITURES Personal Services Salaries & Wages 31,490,061 33,063,541 31,787,665 34,975,834 34,975,834 Employee Benefits 13,816,707 16,605,642 10,996,334 17,369,323 17,369,303	- - -
Personal Services Salaries & Wages 31,490,061 33,063,541 31,787,665 34,975,834 34,975,834 Employee Benefits 13,816,707 16,605,642 10,996,334 17,369,323 17,369,303	
Salaries & Wages 31,490,061 33,063,541 31,787,665 34,975,834 34,975,834 Employee Benefits 13,816,707 16,605,642 10,996,334 17,369,323 17,369,303	- - -
Employee Benefits 13,816,707 16,605,642 10,996,334 17,369,323 17,369,303	<u>-</u> -
Total Personal Services 45.306.768 49.669.183 42.783.999 52.345.157 52.345.137	-
,,,,	
Operating Expenditures	
Professional Fees 6,218,698 7,535,873 7,402,839 7,765,403 7,688,503	-
Maintenance Service 258,807 330,126 398,475 416,441 299,308	-
FCSO Comm. Center & fingerprint equip maintenance, software & hardware support on various systems, Const. Se	rvices
Rent 6,002 17,870 16,640 17,870 13,950	-
Space Rental for Joint City-County 911 Challenge and Dixie Classic Fairgr	ounds
Utility Services 751,878 997,420 957,670 936,570 913,290	-
Water/sewer costs at Administrative Building & Detention (enter:
Other Purchased Services 4,445,559 6,481,643 6,672,596 7,967,474 4,618,700	-
Detention staffing contract, Inmate food contract, OSSI maintenance, Insurance Prer	าiums
Training & Conference 199,554 196,821 230,135 489,064 225,750 -	
Specialty training, certifications, state mandated training, BLET training, BLE	ining
General Supplies 1,029,330 1,741,655 1,621,128 2,060,650 1,691,725 -	
Ballistic vests, specialty equipment, weapons, uniforms, computer replace	nents
Energy 658 8,050 7,889 8,100 8,100 -	
Electricity & natural gas costs for Detention Center and Sheriff Administration Bui	dings
Operating Supplies 718,391 693,111 787,366 736,219 684,605 -	
Ammunition, targets, training supplies, protective gloves, spit shields, inmate clothing, bedding, mattresse	s, etc.
Other Operating Costs 500,111 766,236 799,223 213,006 86,776 -	
Informant pay, memberships & dues, FY24 no insurance claims in depar	ment
Total Operating Exps. 14,128,988 18,768,805 18,893,961 20,610,797 16,230,707	-
Capital Outlay 188,893 209,563 285,731 1,063,374 312,400 -	
Payments T/O Agencies 438,717 679,170 667,908 678,760 678,760 -	
Payments to City of W-S for property/evidence management and arrestee processing set 60,063,366 69,326,721 62,631,599 74,698,088 69,567,004	rvices
Cost-Sharing Expenses	
<u>9,024,254</u> <u>10,281,383</u> <u>11,096,804</u> <u>11,096,804</u> <u>11,050,054</u>	<u></u>
POSITIONS (FT/PT) 601/25 599/25 601/25 624/20 610/20	



Department Mission: The mission of the Forsyth County Emergency Services Department is to: 1) coordinate, supervise, and manage the fire & rescue protection program in Forsyth County; 2) manage the operation of the 9-1-1 Communications Center; 3) provide support & training to the volunteer fire and rescue departments; 4) provide required fire protection to Smith Reynolds Airport; and 5) provide emergency medical and ambulance services as well as field level EMT Paramedic care, within Forsyth County in an effective, timely, and efficient manner.

- Goals:
 - Provide effective EMS, Fire and 911 Communication services to the residents and visitors of Forsyth County
 - Recruit, retain and develop a high-quality workforce.

Program Descriptions:

<u>Fire Operations</u> - conducts inspections to ensure fire code compliance, plans review for new construction, investigates fires to determine origin and cause, supports county fire fighting operations, and provides fire protection for Smith Reynolds Airport.

<u>EMS Operations</u> - provides medical care transportation at the "Advanced Life Support" Paramedic level, organizes training for County and City personnel who respond to medical emergencies, processes billing and enforces collections of ambulance bills.

<u>911 Communications</u> - receives calls via 9-1-1 and dispatches emergency agencies to fire, EMS, and rescue incidents. Provides technical support and maintains the 9-1-1 database and CAD/AVL systems for Emergency Services.

Current Initiatives:

 Respect, develop and maintain our existing staff. Continue to advocate for additional staffing as needed in all divisions within Emergency Services to address system wide demand.

- Develop career paths, employee incentives and include a pay structure for specific achievements/certifications.
- Incentivize education and certification process. Also, provide additional professional/leadership development and succession plans for officers at all levels.
- Coordinate and provide training activities to the emergency services division along with expanding training opportunities across departmental and career/volunteer lines for the county fire departments.
- Ensure all mandated certifications are maintained/recertified for ES employees. This includes remaining compliant with federal/state/local safety and training requirements.
- Improve recruitment and retention of volunteers countywide and develop strategies to assist the administration of volunteer departments.
- Assist VFD's in locating and applying for local, state and Federal Grants to decrease burdens on budgets and tax rates.
- Provide fire suppression services to the county fire departments and to Smith Reynolds Airport.
- Reduce the occurrence and/or minimize the impact of fire through code enforcement and develop strategies to increase quality control for the code inspection process.
- Review all building plans submitted for code compliance prior to construction within two weeks or less.
- Investigate for the origin and cause of fires occurring within the county fire department districts. When a fire is determined as an arson case, clear these cases with an arrest better than the national average.

Budget Highlights: The FY24 Recommended Budget for Emergency Services reflects an increase of 6.08% or \$1,464,300. The Recommended Budget reflects a 1.17% or \$126,323 increase in Net County Dollars and focuses on keeping the department operating at its current service level while minimizing County costs. The most notable increase is a \$165,089 increase in Purchased Services for the EMS Billing Contract. Emergency Medical Services, including everything but the Fire OCAs, has a recommended increase of 7.26% or \$1,478,478, while Fire Services has a recommended decrease of 0.38% or \$14,178. The primary driver of the revenue increase of 10.05% or \$1,337,977 is the increase in EMS Cost Recovery from EMSMC. There are a total of 6 Alternative Service Level requests; including a request for 16 Advanced EMTs with Equipment, 2 Paramedic FTOs with Equipment, 2 EMS Shift Supervisors with Equipment, 4 Equipment Technicians, 3 Firefighters, and a Deputy Fire Marshal.

PROGRAM SUMMARY						
	FY 21-22	FY 22	-23		FY 23-24	
	Actual	Original	Estimate	Request	Recommend	Adopted
Emergency Services Admin.	1,069,262	1,308,319	810,401	1,007,787	1,001,412	-
Fire Operations	3,331,038	3,721,868	3,721,066	3,987,190	3,707,690	-
9-1-1 Communications	2,040,286	2,646,878	2,416,388	2,996,377	2,978,077	-
EMS Operations	12,542,945	16,007,742	13,238,854	17,518,651	17,471,228	-
COVID-19	30,411	-	-	-	-	-
Medical Examiner	446,800	400,000	389,950	390,700	390,700	
Total	19,460,742	24,084,807	20,576,659	<u>25,900,705</u>	25,549,107	<u>-</u>
	FY 21-22	FY 22	2-23		FY 23-24	
	Actual	Original	Estimate	Request	Recommend	Adopted
EXPENDITURES						
Personal Services						
Salaries & Wages	11,819,127	14,474,877	12,277,174	15,394,907	15,394,907	-
Other Employee Benefits	12,313	-	74	-	-	-
Employee Benefits	4,526,591	5,799,664	5,062,450	6,365,627	6,365,627	-
Total Personal Services	16,358,031	20,274,541	17,339,698	21,760,534	21,760,534	-
Operating Expenditures						
Professional Fees	505,439	525,000	495,950	558,603	558,603	-
	Med	dical Director con	itract, random e	employee drug s	creens, pre-empl	oyment exams
Maintenance Service	84,131	184,640	168,677	259,730	259,730	-
CAD Sy	ıstem maintenar	nce, maintenance				, gas detectors
Rent	51,997	58,000	45,000	56,200	56,200	-
		Oxygen tank			rental, ePro Sch	eduling System
Utility Services	76,996	83,796	65,200	76,270	75 <i>,</i> 895	-
					er/sewer service	at all locations
Other Purchased Services	569,967	1,035,573	693,848	1,203,820		-
					Iling contract, Co	mmunications
Training & Conference	38,685	68,113	67,865	118,300	•	-
					tinuing educatio	n requirements
Materials and Supplies	1,160,061	1,303,405		1,215,146		-
					nitorial supplies,	office supplies
Other Operating Costs	207,846	238,775	20,200	24,300	•	-
					general & admir	nistrative costs
Total Operating Expenditures	2,695,122	3,497,302	2,812,665	3,512,369	3,435,771	-
Capital Outlay	174,848	74,000	185,332	386,762	111,762	-
Payments T/O Agencies	232,742	238,964	238,964	241,040	241,040	_
r dyments 17 & Agendies	232,742	230,504	230,304	-	funds to volunted	er denartments
				Starraby J	arias to voluntee	er acpartments
TOTAL EXPENDITURES	19,460,743	24,084,807	20,576,659	25.900.705	25,549,107	-
				-		
Cost-Sharing Expenses	-	-	-	-	-	-
- '	10 775 730	12 24 6 402	12.070.202	14 670 270	14 (54 272	
REVENUES	<u>10,775,728</u>	<u>13,316,402</u>	<u>12,978,292</u>	<u>14,679,379</u>	<u>14,654,379</u>	
POSITIONS (FT/PT)	250/14	265/15	265/15	293/15	265/15	-

	FY 21-22	FY 22	-23		FY 23-24	
_	Actual	Original	Estimate	Request	Recommend	Adopted
EXPENDITURES - Administrat	<u>ion</u>					
Personal Services						
Salaries & Wages	380,844	457,330	358,169	432,341	432,341	-
Other Employee Benefits	563	_	74	-	-	-
Employee Benefits	135,161	195,206	143,530	136,431	136,431	-
Total Personal Services	516,568	652,536	501,773	568,772	568,772	-
Operating Expenditures						
Professional Fees	_	17,000	2,500	3,000	3,000	-
	Ra	ndom employe	e drug screens; p	ore-employmer	nt exams; psycho	logical exams
Maintenance Service	17,331	16,500	16,308	17,500	17,500	-
Rent	77	-	-	-	-	_
Utility Services	76,442	83,796	65,200	76,270	75,895	-
				Water	/sewer service at	EMS facilities
Other Purchased Services	223,290	270,762	172,320	279,770	279,770	-
Insurance pre		nication, contro	-	agers, iSP line	s at outlying EMS	S stations, etc.
Training & Conference	7,383	10,400	10,400	16,500	13,000	-
General Supplies	27 <i>,</i> 884	34,700	34,700	37,950	35,450	-
Operating Supplies	3,393	2,625	2,600	2,625	2,625	-
Operating Supplies	196,895	220,000	4,600	5,400	5,400	-
Total Operating Expenditures	552,695	655,783	308,628	439,015	432,640	-
Capital Outlay	-	-	-	-	-	-
Total Expenditures	1,069,263	1,308,319	<u>810,401</u>	1,007,787	1,001,412	
Cost-Sharing Expenses	224,945	176,308	99,290	176,308	176,308	-
REVENUES	1,467,622	202,500	197,350	252,500	227,500	
POSITIONS (FT/PT)	5/0	5/0	5/0	5/0	5/0	

	FY 21-22	FY 2	2-23		FY 23-24	
	Actual	Original	Estimate	Request	Recommend	Adopted
EXPENDITURES - Fire Protect	tion (include	es Suppressi	on. Prevent	ion. and Vo	lunteer Fire Su	upport)
Personal Services	,					<u> </u>
Salaries & Wages	2,145,435	2,277,911	2,272,987	2,209,215	2,209,215	-
Other employee benefits	3,250	-	-	-	-	-
Employee Benefits	834,412	951,157	988,488	1,009,813	1,009,813	
Total Personal Services	2,983,097	3,229,068	3,261,475	3,219,028	3,219,028	-
Operating Expenditures						
Professional Fees	12,165	19,000	14,500	22,500	22,500	
		-			ion & preventio	n employees
Maintenance Service	24,300	30,500	35,769	43,500	43,500	-
				_	detectors, othe	er equipment
Other Purchased Services	13,498	83,400	73,028	74,750	74,750	-
				•	s for Fire-relate	ed employees
Training & Conference	8,485	9,500	10,315	18,500	14,000	-
•			-		ing education i	requirements
Materials and Supplies	124,813	141,400	120,648	142,650	142,650	-
					olies and opera	ting supplies
Other Operating Costs	6,380	9,000	6,000	8,500	8,500	=
Total Operating Exps.	189,641	292,800	260,260	310,400	305,900	_
	·	ŕ	·	•	•	
Payments T/O Agencies	117,100	126,000	126,000	126,000	126,000	-
					Standby fu	nds for VFDs
Capital Outlay	41,200	74,000	73,331	331,762	56,762	-
TOTAL EXPENDITURES	3.331.038	3.721.868	3.721.066	<u>3,987,190</u>	3.707.690	-
					<u> </u>	
Cost-Sharing Expenses	-	-	-	-	-	-
REVENUES	446,052	<u>1,054,927</u>	521,632	<u>1,102,980</u>	1,102,980	
POSITIONS (FT/PT)	250/14	265/15	265/15	269/15	265/15	-

	FY 21-22	FY 22	2-23		FY 23-24	
	Actual	Original	Estimate	Request	Recommend	Adopted
EXPENDITURES - EMS (inclu	des Operatio	ns, Billing, Log	istics, Trainin	g, Quality M	anagement, N	ИIHP <u>)</u>
Personal Services						
Salaries & Wages	7,972,420	10,050,027	8,135,122	10,886,689	10,886,689	-
Other employee benefits	7,500	-	-	-	-	-
Employee Benefits	3,060,674	3,951,681	3,305,589	4,377,993	4,377,993	_
Total Personal Services	11,040,594	14,001,708	11,440,711	15,264,682	15,264,682	-
0 5						
Operating Expenditures	46 474	00.000	00.000	4.42.402	4.42.402	
Professional & Technical Fee	46,474	89,000	89,000	142,403	142,403	-
Donale a and Compile	242 540	677.254	205 400		edical fees and	arug screens
Purchased Services	243,518	677,351	385,400	874,030	874,030	-
Tarining O. Canfarana		on communicat		-		vL equipment
Training & Conference	16,489	38,213	37,150	71,300	49,280	-
	-	d re-certification		•		ment training
Materials and Supplies	981,190	1,090,880	1,064,177	1,000,021	974,618	-
Other Operating Costs		hers, long spine	-			replacements
Other Operating Costs	1,539	1,275	1,100	1,900	1,900 Mamba	rships & dues
Total Operating Exps.	1,289,210	1,896,719	1,576,827	2,089,654	2,042,231	isilips & dues
Total Operating Exps.	1,209,210	1,030,713	1,370,827	2,009,034	2,042,231	_
Capital Outlay	109,142	-	112,001	55,000	55,000	-
Payments T/O Agencies	104,000	109,315	109,315	109,315	109,315	-
TOTAL EXPENDITURES	<u>12,542,946</u>	16,007,742	13,238,854	<u>17,518,651</u>	<u>17,471,228</u>	
Cost-Sharing Expenses	-	-	-	-	-	-
REVENUES	<u>8,850,363</u>	<u>11,619,575</u>	12,259,310	13,000,000	13,000,000	
POSITIONS (FT/PT)	178/7	185/10	185/10	209/10	185/10	-

	FY 21-22	FY 22	2-23		FY 23-24	
	Actual	Original	Estimate	Request	Recommend	Adopted
EXPENDITURES - 911						
Personal Services						
Salaries & Wages	1,320,428	1,689,609	1,510,896	1,866,662	1,866,662	-
Other employee benefits	1,000	-	-	-	-	-
Employee Benefits	496,345	701,620	624,843	841,390	841,390	
Total Personal Services	1,817,773	2,391,229	2,135,739	2,708,052	2,708,052	-
Operating Expenditures						
Purchased Services	184,634	199,700	224,700	230,200	212,200	-
	Maintenand	ce service, rent,	utility services	, communicat	ions, operating	services, etc.
Training & Conference	6,329	10,000	10,000	12,000	12,000	-
Cert	ified instructor	training for te	lecommunicato	ors, re-certifica	ation of telecom	nmunications
Materials and Supplies	16,877	33,800	33,800	31,900	31,600	-
				Supplies	s, small equipm	ent, uniforms
Other Operating Costs	3,032	8,500	8,500	8,500	8,500	-
				Other ge	neral & admini	strative costs
Total Operating Exps.	210,872	252,000	277,000	282,600	264,300	-
Payments to Other Agencies	11,642	3,649	3,649	5,725	5,725	-
Capital Outlay	-	-	-	-	-	-
TOTAL EXPENDITURES	2,040,287	2.646,878	2,416,388	2,996,377	<u>2,978,077</u>	
Cost-Sharing Expenses	-	-	-	-	-	-
REVENUES	<u>11,691</u>	439,400		323,899	<u>323,899</u>	
POSITIONS (FT/PT)	28/5	36/5	36/5	36/5	36/5	-

	FY 21-22	FY 22	2-23		FY 23-24				
	Actual	Original	Estimate	Request	Recommend	Adopted			
EXPENDITURES - Medical Examiner									
Professional Fees	446,800	400,000	389,950	390,700	390,700	-			
TOTAL EXPENDITURES	446,800	400,000	389,950	390,700	390,700				

FAMILY JUSTICE CENTER

Mission: The Bridges to Hope Family justice Center brings organizations together in one space to provide services at no cost to individuals and families experiencing domestic violence, sexual assault, child maltreatment, elder abuse, and human trafficking.

Purpose:

- to decrease the number of visits to organizations in multiple locations for individuals and families experiencing crisis and trauma; and
- to provide navigation of multiple resources for safety and support, both onsite and offsite; and
- to Increase partner collaboration and decrease barriers between systems working on behalf of families.

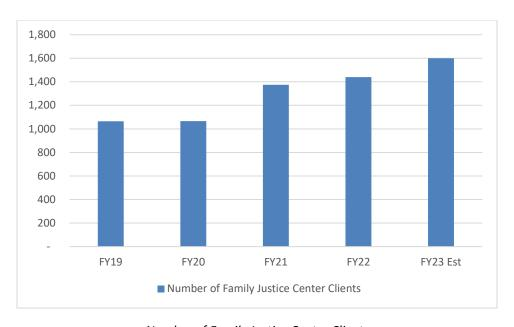
Family Justice Center Model: The family justice center model is identified as a best practice in the field of domestic violence intervention and prevention services by the US Department of Justice, developed by Alliance for Hope International, both in the United States and abroad.

Types of Services/Assistance Offered: Law enforcement, criminal and civil proceedings, Victim support, advocacy, safety planning, Legal consultation and support, Electronic filing of applications for Domestic Violence Protective Orders, Counseling for adults and children

Additional referrals will be provided for: Financial education, Parenting support, Screening for public benefits, Housing, Vocational skills, training and education.

Partners: (inclusive of, but not limited to) Children's Law Center of Central North Carolina, City of Winston-Salem, Family Services, Inc., Financial Pathways of the Piedmont, Forsyth County Clerk of Court, Forsyth County District Attorney's Office, Forsyth County Government, Forsyth County Magistrate's Office, Forsyth County Department of Social Services, Forsyth County Sheriff's Office, Kernersville Police Department, Legal Aid of North Carolina, North Carolina NC Department of Public Safety-Adult Correction, Survivors, Winston-Salem Police Department, and World Relief Triad.

Key Performance Measures:



Number of Family Justice Center Clients

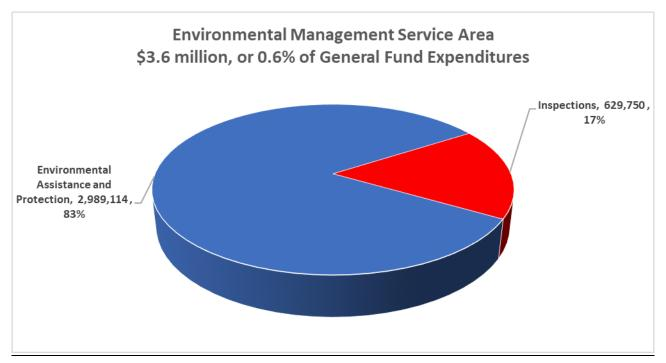
Budget Highlights: The FY24 Recommended Budget for the Family Justice Center is a net county dollar increase of \$31,425, or 8.3%, due largely to increases in Person Services and a decrease in revenue associated with a pass-through Domestic Violence Coordinator Grant from the State of North Carolina. The grant funded a position in Fiscal Year 2023 in the District Attorney's Office to support and enhance the work of the Domestic Violence Unit by working through pandemic paperwork backlogs, ensuring victims are contacted and questions answered, and working with prosecutors to ensure necessary witnesses and information are ready for court. Additionally, Salaries and Benefits increased for Bridges to hope Family Justice Center Staff in FY24.

FAMILY JUSTICE CENTER

PROGRAM SUMMARY						
	FY 21-22	FY 22	-23		FY 23-24	
<u>-</u>	Actual	Original	Estimate	Request	Recommend	Adopted
Family Justice Center	258,548	426,510	398,925	407,935	407,935	-
	252542	406 540	200.025	407.007	407.005	
Total	<u>258,548</u>	<u>426,510</u>	<u>398,925</u>	<u>407,935</u>	<u>407,935</u>	
	FY 21-22	FY 22	-23		FY 23-24	
	Actual	Original	Estimate	Request	Recommend	Adopted
<u>EXPENDITURES</u>				•		•
Personal Services						
Salaries and Wages	174,694	259,314	229,386	258,253	258,253	-
Employee Benefits	59,851	94,546	101,593	130,128	130,128	-
Total Personal Services	234,545	353,860	330,979	388,381	388,381	-
Operating Expenditures						
Purchased Property Services	-	_	-			-
Other Purchased Services	20 E10	53,850	F2 106	4.020	4.920	
Other Purchased Services	20,510	55,850	53,106	4,020	4,820	-
Training & Conference	424	3,000	1,000	3,000	3,000	_
Training & conference	727	3,000	1,000	3,000	3,000	
Materials & Supplies	3,070	11,000	10,640	9,734	9,734	_
тастато стоприте	3,0.0	,	_0,0 .0	5,7.5.	3,7.0.	
Other Operating Costs	-	4,800	3,200	2,800	2,000	-
		•		•	•	
Payments to Other Agencies	-	-	-	-	-	
Total Operating Exps.	24,004	72,650	67,946	19,554	19,554	-
Capital		-	-	-	-	-
TOTAL EXPENDITURES	<u>258,549</u>	426,510	<u>398,925</u>	407,935	<u>407,935</u>	
Coat Charina Francis						
Cost-Sharing Expenses						-
<u>REVENUES</u>						
City of Winston-Salem	_	_	_	_	_	_
Reserved Fund	_	50,000	50,000	_	_	_
State of North Carolina	50,000	50,000	50,000			
State of Horar Carolina	30,000					
TOTAL REVENUES	50,000	50.000	50.000	<u>-</u>	<u>-</u> _	<u>-</u>
Positions	5/0	5/0	5/0	5/0	5/0	



ENVIRONMENTAL MANAGEMENT SERVICE AREA



Operating Goals & Objectives:

Create a community that is healthy, convenient and pleasant. This will be accomplished by:

- a. Enforcing the Zoning and Erosion Control Ordinances.
- b. Supporting strategies that will ensure clean air and water.
- c. Providing awards to local farmers for the installation of "Best Management Practices".
- d. Preserving farmland through the purchase of development rights.
- e. Enforce laws related to illegal dumping of solid waste.
- f. Support and promote recycling efforts County-wide.
- g. Monitor solid waste franchise contracts for compliance with agreements.

ENVIRONMENTAL ASSISTANCE AND PROTECTION

Department Mission: To protect public health and the environment of Forsyth County by minimizing the impacts of environmental contaminants, educating the public about pollution prevention and promoting conservation of natural resources in the community.

Goals:

- Promptly review applications and take action on air quality permits, modifications and renewals, as required, in substantially less time than required by applicable federal, state, and local regulations.
- Monitor outdoor ambient air pollution levels in the County and exceed federal, state, and local regulatory requirements for data capture and reporting.
- Protect the rights of Forsyth County citizens and visitors to enjoy a healthy local environment by promptly and professionally investigating complaints and reported concerns.
- Assist residents and businesses in understanding, achieving, and maintaining compliance with federal, state, and local environmental regulations.
- Provide accurate information and practical guidance on best practices for minimizing environmental hazards and associated public health risks in the community.
- Collaborate with other county departments, local/regional subject matter experts and other appropriate entities to facilitate development of a strategic plan to transition county facilities and operations toward increased utilization of energy from clean and renewable sources.

Program Descriptions:

Air Quality Control - operates ambient air pollution monitoring network, enforces emission standards and regulations prohibiting open burning to maintain healthy air quality, responds to complaints from citizens, assists with local transportation planning, provides compliance

assistance services to the regulated community and radon consultative services to homeowners.

Solid Waste and Other Programs - performs inspections and maintains asbestos management plans for County facilities, administers asbestos regulatory program, responds to solid waste complaints, requires clean-up of illegal dump sites, inspects private landfills, administers franchise ordinances governing solid waste and recycling collection services, and responds to complaints regarding surface waters.

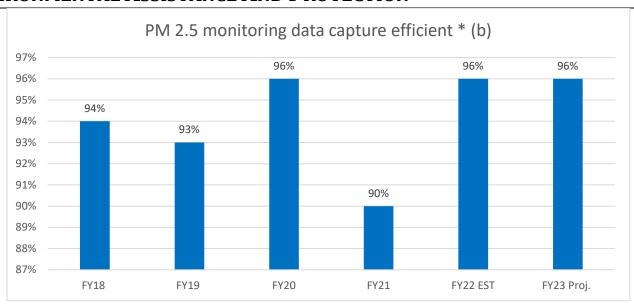
Current Initiatives:

- Provide excellent customer service while minimizing the potential for negative impacts and inconvenience for regulated businesses and local industry.
- Ensure uninterrupted operation of all components of the ambient air pollution monitoring network and compliance with all related requirements including equipment maintenance and repair, data capture efficiency, required quality assurance/quality control (QA/QC) data verification procedures and required reporting of certified pollutant data.
- Provide prompt, thorough investigative assessment
 of each complaint and environmental concern
 reported by citizens, businesses, and referrals from
 other federal, state and local agencies. Provide
 professional compliance assistance services and
 expertise at every opportunity to promote pollution
 prevention and regulatory compliance; to carry out
 equitable enforcement of environmental regulations,
 as necessary, to mitigate violations and minimize
 risks; and to collaborate with other federal, state and
 local agencies, as appropriate, to identify solutions to
 environmental issues and risks to public health.
- Review and analyze data and information regarding energy usage and costs for county facilities and operations, including electricity and fossil fuels, to establish benchmarks, identify opportunities for improved energy management and to inform the strategic planning process for an incremental transition to increased utilization of energy from clean and renewable source

PROGRAM SUMMARY

	FY 21-22	FY 22-23		FY 23-24		
	Actual	Original	Estimate	Request	Recommend	Adopted
Air Quality Control	1,451,612	1,537,778	1,669,431	1,619,081	1,613,097	-
Triad Air Awareness	-	74,000	8,846	69,759	69,759	-
Solid Waste & Other Progs.	426,447	632,580	633,078	654,410	652,993	-
Administration	521,793	555,974	417,819	583,522	582,232	-
Sustainability	1,017	76,426	68,376	71,033	71,033	-
Total	<u>2,400,869</u>	<u>2,876,758</u>	<u>2,797,550</u>	<u>2,997,805</u>	<u>2,989,114</u>	<u> </u>

ENVIRONMENTAL ASSISTANCE AND PROTECTION



^{*}EPA requires >75%/quarter % of correct air quality forecasting for PM 2.5 & ozone season



Budget Highlights: The FY 2023-2024 Recommended budget for Environmental Assistance and Protection (EAP) is \$2,989,114 in expenditures, reflecting a budget-to-budget increase of \$112,356 or 3.9% over the Current Year Original (CYO) budget, and revenues of \$995,105 which represent an increase of \$50,305 or 5.3% over CYO. The result is an FY24 net County dollar impact of \$1,994,009 which reflects an increase of \$62,051 or 3.2% over the CYO Budget.

The main cost drivers of the Budget are Personal Services due to the mid-year Lockton implementation as well as annualized increases, and Operating Services driven by increases in the Waste Management contract to manage the three recycling sites in the County. These cost drivers are offset somewhat by revenue increases in the US EPA Sec. 105 Air Quality Grant as well as the Air Quality Mobile Source Program reimbursement funds that EAP receives from the local portion of the gasoline tax collected in Forsyth County.

ENVIRONMENTAL ASSISTANCE AND PROTECTION

	FY 21-22	FY 22-2	23		FY 23-24	
	Actual	Original	Estimate	Request	Recommend	Adopted
EXPENDITURES						
Personal Services						
Salaries & Wages	1,543,021	1,666,773	1,578,131	1,713,378	1,713,378	
Other Employee Benefits	5,059	2,300	1,882	2,305	2,305	-
						hone stipend
Employee Benefits	588,789	683,188	649,298	723,850	723,850	-
Total Personal Services	2,136,869	2,352,261	2,229,311	2,439,533	2,439,533	-
Operating Expenditures						
Professional Fees	891	1,710	1,401	3,200	3,110	-
						& medical fees
Purchased Property Services	6,643	9,620	8,580	10,650	10,650	<u>-</u>
					s, Air Awareness	Space Rentals
Other Purchased Services	110,294	388,105	371,102	415,225	414,702	
T					hone lines @ mo	onitoring sites
Training & Conference	3,395	26,131	15,566	29,977	25,581	-
General Supplies	15,364	22,005	18,519	25,080	23,635	-
0 11 6 11	7.605				Il equipment & r	epair supplies
Operating Supplies	7,685	19,716	12,051	20,955	20,455	- 1:
Claima		6.000	2.000		Open	ating supplies
Claims	-	6,000	3,000	-	-	-
Other Consul & Administrative	1 1 2 4	2 210	2 522	4 105		urance claims
Other General & Administrative	1,134	3,210	2,523	4,185	3,448 aberships & dues	- ronowal foos
Total Operating Exps.	145,406	476,497	432,742	509,272	501,581	, renewar jees
Total Operating Exps.	143,400	470,437	432,742	303,272	301,381	_
Capital Outlay	28,000	36,000	123,497	37,000	36,000	_
capital Satiay	20,000	30,000	-	•	tors, analyzers a	nd calibrators
Payment T/O Agencies	90,593	12,000	12,000	12,000	12,000	-
. ayment i, a rigenties		-	•		convenience site	s and Schools
TOTAL EXPENDITURES	2,400,868		2.797.550			-
	<u> </u>	<u> </u>	<u> </u>	<u> 2,337,003</u>	<u> </u>	_
Cost-Sharing Expenses	_	_	_	_	_	_
COST SHATTING EXPENSES						
REVENUES	1.049.733	<u>944,800</u>	922,837	<u>995,105</u>	<u>995,105</u>	-
	2,0-15,7-55	5-1-1000	<u> </u>	2221272	<u> </u>	
Positions (FT/PT)	24/1	24/1	24/1	25/1	25/1	_
· · ·	•	•	•	•	•	



INSPECTIONS

Department Mission: The Inspections Department is a subdivision of Winston-Salem/Forsyth County Planning & Development Services.

Program Descriptions:

Construction Control - Provides for the enforcement of the North Carolina State Building Code and local building and sign ordinances through a comprehensive plan review, permit, and inspections process; inspects all electrical, plumbing, heating, and refrigeration work associated with building construction in Forsyth County, excluding Kernersville; provides initial building inspections and evaluations of day care and family group home facilities.

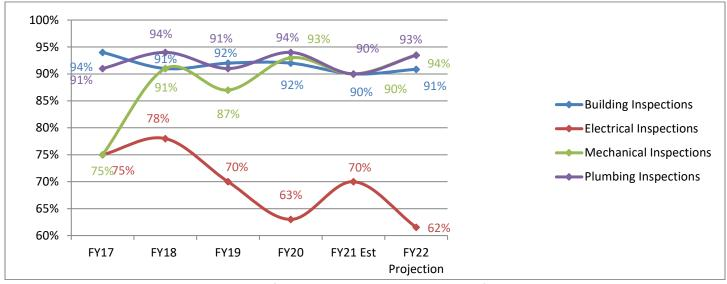
Zoning Enforcement - Provides for the administration and enforcement of the zoning sections for the *Unified Development Ordinances* (UDO) of Winston-Salem, Forsyth County, Lewisville, Clemmons, and Walkertown to ensure that

required parking, tree save and landscaping, sign enforcement, and setbacks are provided, and that the use and dimensional requirements of the zoning district regulations are followed; provides staff support to the respective City and County Zoning Boards of Adjustment.

Erosion Control - Erosion Control is administered through the City of Winston-Salem's Stormwater Department. All land-disturbing activities involving an area greater than one acre (except mining, forestry, or agriculture) are required by the State to operate under an approved erosion control plan. The division enforces regulations pertaining to watershed and floodplain requirements by reviewing development plans and issuing grading permits.

The Inspections Department is a joint City-County agency administered by the City of Winston-Salem: http://www.cityofws.org/departments/inspections

Performance Measures:

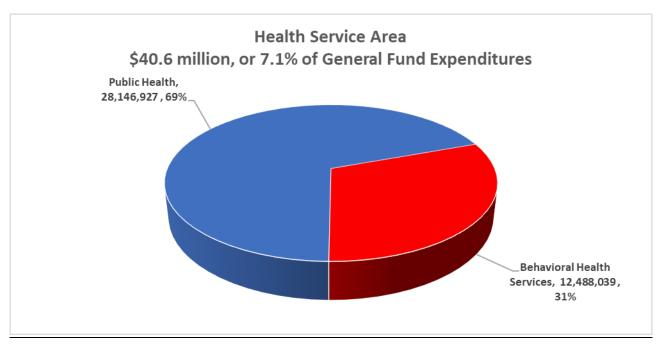


Percentage of Inspections Completed within 1 Day of Request

PROGRAM SUMMARY

	FY 21-22	FY 22-23				
	Actual	Original	Estimate	Request	Recommend	Adopted
Administration	2,256	3,100	2,275	3,100	3,100	-
Zoning Enforcement	322,080	444,950	444,950	514,660	514,660	-
Erosion Control	87,848	170,600	170,600	111,990	111,990	-
Construction Control	-	(508,520)	(508,520)	(359,930)	(359,930)	-
Total County Share	412,184	110,130	109,305	269,820	269,820	<u>-</u>

^{*}The expenses of the Inspections Division, including the cost of administration related to these programs. It excludes expenses related to the enforcement of any City Ordinance for which the County has no counterpart ordinance. Any general program generated revenues (not permit revenues) are apportioned to the City and the County based upon the percentage of permit revenues received from permits issued outside the City limits. Actual permit fees collected outside of the City are subtracted from the County-share.



Operating Goals & Objectives:

Create a community that is health. This will be accomplished by:

- a. Providing services for the treatment of mental illness, developmental disabilities, and alcohol and drug abuse.
- b. Supporting strategies that reduce teen pregnancy, infant mortality, HIV and other sexually transmitted diseases, substance abuse, dental disease, and other other negative forces in the community.
- c. Providing nutrition counseling, dental hygiene, and speech/hearing services.
- d. Providing nutrition education and food vouchers to breast=feeding and pregnant women as well as infants and children.
- e. Supporting strategies that will ensure sanitary food handling establishments, hotels, motels, and other institutions as specified by state law.
- f. Providing adult health services, maternal and child health services, and communicable disease services.

BEHAVIORAL HEALTH SERVICES/PARTNERS HEALTH MANAGEMENT

Mission: To assess community needs and develop appropriate response systems; to engage providers for community-based services of the highest quality within the limits of available resources to Forsyth County residents.

Goals:

- Provide access to crisis & safety net services.
- Improve access to care.
- Provide access to services to divert clients from hospitals, emergency departments, and jails.
- Support services to enhance quality of life/stabilization/recovery.
- Direct preventive/treatment services.

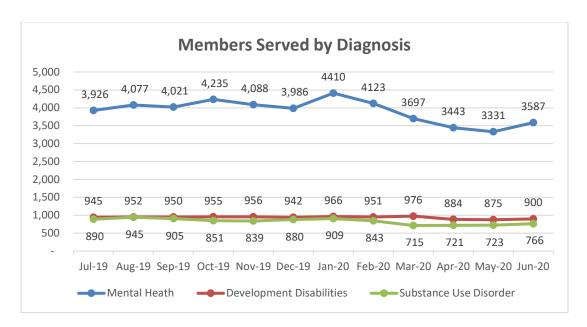
Program Description:

Partners Health Management supports publicly funded behavioral health services for Forsyth County residents. A comprehensive, contracted provider network includes outpatient clinicians and psychiatrists, behavioral health agencies, residential treatment programs and hospitals. Services include clinical assessment, outpatient therapies and medication management, Medicaid Enhanced Services, residential care, respite, substance abuse detoxification and treatment, and partial hospitalization and inpatient care. Services are provided to individuals aged three and above with mental health, intellectual/developmental disabilities, and/or substance use conditions. Partner's total funding comes through Medicaid, County and State funds, and federal block grant allocations.

Current Initiatives:

- Key collaborations between managed care organization (Partners Health Management) and various community programs
 - o EMS Paramedicine Program
 - o Public Health Stepping Up Program
 - Sheriff's Office Mental Health Professional and the Jail-Based Behavioral Health Unit Pilot Program.

Performance Measures:



Budget Highlights: For FY24, the recommended budget for Behavioral Health Services is \$12,488,039. This is an increase over the FY23 Budget of \$3,951,176. This increase is largely due to the transition of the Pharmacy from Public Health over to Behavioral Health. Forsyth County's allocation of \$2,335,077 for the provision of mental health, substance use, and developmental disability services within the County is allocated to several County-managed initiatives for direct service provision. As of FY23, the County manages all programs and projects. Internal County programs and projects include the Mobile Integrated Healthcare program in Emergency Services; Stepping Up and a Health Educator position for Substance Use; a mental health professional added to the medical contract for the Law Enforcement Detention Center; DSS efforts including adult emergency placements and child protective services placements. Other allocations include the Mental Health Association, Financial Pathways, Greentree Peer Center, NAMI Northwest, YWCA's Hawley House, Daymark, Horizons, Monarch, School Health Alliance, Family Services, and MOJI Coffee; Mental Health First Aid Training to County employees; and funds held in reserve.

BEHAVIORAL HEALTH SERVICES/PARTNERS HEALTH MANAGEMENT

PROGRAM SUMMARY						
	FY 21-22	FY 22-23		FY 23-24		
	Actual	Original	Estimate	Request	Recommend	Adopted
Stepping Up Initiative	-	530,994	-	662,580	662,580	-
Behavioral Health Services	1,914,473	3,420,176	3,569,662	8,701,343	8,701,253	-
Pharmacy	-	-	-	3,124,206	3,124,206	
Total	<u>1,914,473</u>	<u>3,951,170</u>	<u>3,569,662</u>	<u>12,488,129</u>	<u>12,488,039</u>	
	FY 21-22	FV 2	2-23	FY 23-24		
	Actual	Original	Estimate	Request	Recommend	Adopted
<u>EXPENDITURES</u>	710000	011gu.	Lotimate	nequest	ne comment	7.uopteu
Personal Services						
Salaries and Wages	5,567	456,758	525,403	990,009	990,009	-
Employee Benefits	1,223	175,089	114,899	406,463	406,463	-
Total Personal Services	6,790	631,847	640,302	1,396,472	1,396,472	
·						
Operating Expenditures						
Purchased Services	9,172	1,555,210	155,090	2,043,987	2,043,987	-
		Mai	ntenance Serv	rices, Communic	cations, Opoerati	ing Services
Training & Conference	-	7,000	2,600	17,674	17,584	-
				7	ravel and persoi	nal mileage
Materials and Supplies	-	14,500	13,000	2,616,891	2,616,891	-
		Genera	ıl Supplies, Op	erating Supplie	s, and Inventory	Purchases
Operating Supplies	-	12,940	19,740	9,105	9,105	
		Ot	her General &	Administerativ	e and Support &	Assistance
Other Operating Costs	53,648	134,443	40,633	39,641	39,641	
				Memberships a	& dues, insuranc	e claims
Capital Assests	29,261	30,000	_	-	-	_
cupital 7 63 63 to	23,201	30,000				Equipment
Aid to Other Agencies	1,898,510	1 108 670	1,338,930	385,000	385,000	-
Ald to Other Agencies	1,030,310	1,130,073	1,550,550	303,000	303,000	
Budget Reserve	-	-	-	6,019,000	6,019,000	
Total Operating Expenditures	1,990,591	2,952,772	1,569,993	11,131,298	11,131,208	
	<u></u>	,, <u>-</u>	, ,	,,		
POSITIONS (FT/PT)				15/1	15/1	
<u>REVENUES</u>	<u>117,577</u>	769,400	<u>769,400</u>	9,603,245	9,603,245	

PUBLIC HEALTH

Department Mission: To prevent disease and promote a healthy community through engagement, education, regulation and partnerships.

Goals:

- Ensure diverse training opportunities are available and a well credentialed workforce.
- Communicate clearly and effectively to our workforce and community.
- Provide consistent and quality services in a customer friendly environment.
- Strengthen and expand collaboration and partnership engagement.
- Continue to identify and create solutions that promote health and stop the spread of disease utilizing the FCDPH community health assessment.
- Create positive and effective employee engagement opportunities.

Program Descriptions:

Administration - provides management of the Budget/Finances of the department as well as Computer Operations, Vital Records, Epidemiology & Surveillance, Medical Records & Clinic Registration, Interpretive Services, Public Health Preparedness and Public Information.

Lab Services - provides specialized diagnostic testing procedures necessary to detect, control, or eliminate disease.

Environmental Health - provides plan review, permitting and inspection to over 2,200 facilities; investigates communicable disease outbreaks; inspects septic tanks and water supplies; and provides vector control.

Preventive Health Services - promotes health and improves lives by providing culturally competent, culturally sensitive and evidence based health education, health advocacy, health promotion and disease prevention services.

Nursing - provides adult health services, school nurses, and communicable disease services. Nursing also provides case management services that include Pregnancy Care Management, Care Coordination for Children and Nurse Family Partnership.

WIC - federally funded health and nutrition program for women, infants and children. Helps families by providing

vouchers to buy health supplemental foods from WIC authorized vendors, nutrition education and helps identify health care and other community services for WIC clients. *Pharmacy* - provides pharmacy services to Mental Health, Public Health, and other County departments.

Dental Clinic - provides comprehensive dental services to adults and children.

Current Initiatives:

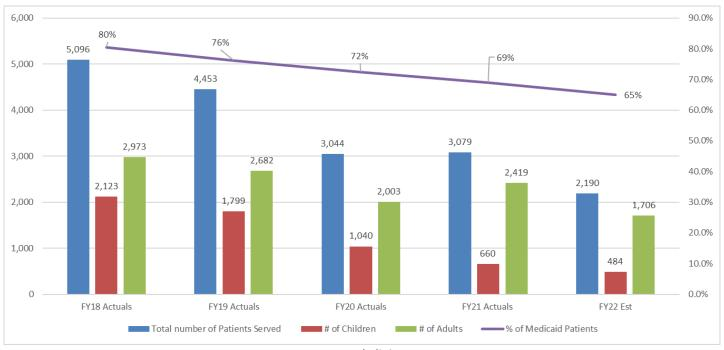
- Conduct a full strategic plan every three years for the Forsyth County Department of Public Health.
- Engage General Services regarding future space needs
- Conduct five sealant projects with WS/FCS.
- Conduct a team-building exercise (or service project) for Public Health Leadership.
- Achieve or exceed an average of 70% compliance with the frequency rate of all inspections over a three-year period.
- Increase productivity across all clinics by 5%.
- Improve WIC participation rate to state assigned baseline.
- Integrate the Forsyth County WeCare Guiding Principles and countywide goals into the department.
- Establish Public Health as a professional, informed, and responsive agency with continuous community outreach efforts.
- Study FCDPH Dental Clinic financial impact on organization and determine ways to improve efficiency.
- Increase Employee Engagement within all levels of the agency.
- Work with MapForsyth to develop Dashboard with metrics to drive employee performance and highlight Public Health performance in the community.
- Move WIC staff from the Cleveland Clinic to DSS 3rd Floor.
- Pay for added/utilized authorizations for Environmental Health employees.
- Explore telecommuting for staff.
- Space Study for Clinic.

Budget Highlights:

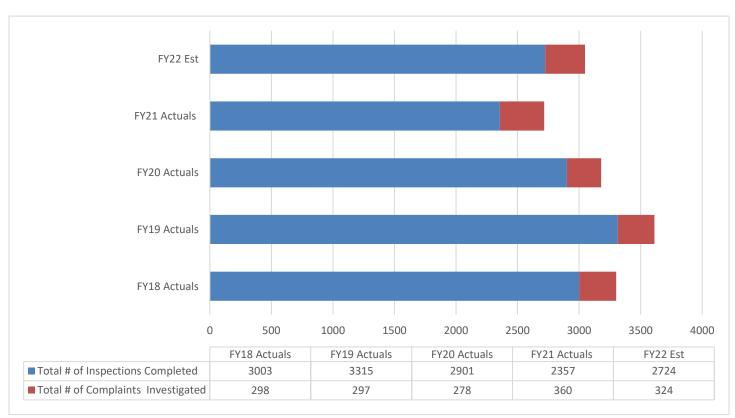
The FY24 Recommended Budget reflects a net County dollar decrease of \$4,568,955, or -13.9%. Personal Services are decreasing \$199,234 or -1% due the transition of Pharmacy over to Behavioral Health as well as the removal of some COVID Temporary Positions. Operating expenses decreased \$4,344,854 or -43.6% compared to the FY23 budget. This large decrease in operating supplies is due to no longer having Inventory Purchase expense, due to Pharmacy transition as well as the end of a number of COVID AA's as well as the expenses associated with them. The FY24 Budget for Public Health includes three Alternate Service Level requests for 3 Full-time Environmental Health Specialists. The Alternate Service Levels total \$227,288.

PUBLIC HEALTH

Performance Measures:



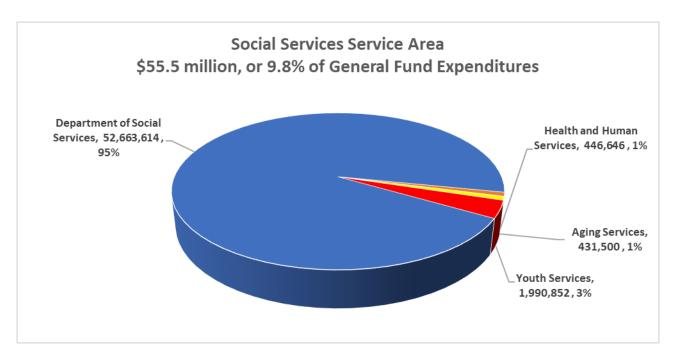
Dental Clinic



Food and Lodging Inspections

Public Health PROGRAM SUMMARY

PROGRAM SUMMARY	EV 24 22	FY 22-23		FV 22-24			
	FY 21-22			D	FY 23-24	A dames d	
	Actual	Original	Estimate	Request	Recommend	Adopted	
Public Health	23,067,214	32,763,877	22,700,931	28,219,792	28,194,922	-	
Total	23,067,214	<u>32,763,877</u>	22,700,931	28,219,792	28,194,922		
	FY 21-22	FY 22	2-23		FY 23-24		
	Actual	Original	Estimate	Request	Recommend	Adopted	
EXPENDITURES				•		<u> </u>	
Personal Services							
Salaries & Wages	11,579,873	16,265,921	12,485,964	15,958,113	15,958,113	-	
Other Employee Comp.	19,813	-	275	-	-	-	
Employee Benefits	4,460,566	6,528,687	5,285,362	6,637,261	6,637,261	-	
Board Compensation	1,800	4,250	1,800	4,250	4,250	-	
Total Personal Services	16,062,052	22,798,858	17,773,401	22,599,624	22,599,624	-	
0							
Operating Expenditures Professional Fees	2 020 101	1 210 226	C14 01 F	1 420 020	1 410 420		
Professional Fees	2,039,181	1,210,226	614,915	1,420,930 Temporo	1,418,430 ry Help, lab fee	s medical fees	
Maintenance Service	43,227	72,262	60,693	79,020	77,995	-	
Warnenance Service	73,227	72,202	00,033	73,020	77,555		
Purchased Services	1,013,754	1,281,693	660,728	1,215,206	1,214,181	_	
	nce Service, Rent					ince premiums	
Training & Conference	53,177	163,760	129,946	214,061	204,791	-	
J	,	,	,	,		rsonal mileage	
General Supplies	362,208	482,137	166,432	379,371	374,321	-	
		supplies, small	equipment, bo	ooks & subscrip		plies, postage	
Operating Supplies	1,376,045	2,642,163	1,154,183	2,271,939	2,265,939	-	
		Software, audio	o visual supplie	rs, medical supp	olies, other oper	rating supplies	
Inventory Purchases	1,944,064	2,500,000	2,100,000	-	-	-	
					Pharr	nacy inventory	
Other Operating Costs	53,648	134,443	40,633	39,641	39,641	-	
				Memberships	& dues, insura	nce claims	
Capital Assests	29,261	30,000	-	-	-	-	
						Equipment	
Aid to Other Agencies	90,597	94,915	-	-	-	-	
Budget Reserve		1,353,420					
Total Operating Exps.	7,005,162	9,965,019	4,927,530	5,620,168	5,595,298	-	
TOTAL EXPENDITURES	23,067,214	32,763,877	22,700,931	28,219,792	28,194,922		
<u>REVENUES</u>	11,028,138	18,097,798	11,209,029	13,133,312	13,133,312		
POSITIONS (FT/PT)	278/12	278/25	278/25	269/26	266/26	-	
	•	*	•	•	•		



Operating Goals & Objectives:

Create a community that is safe/health. This will be accomplished by:

- a. Providing child welfare programs including child protective services, foster care, and adoptions.
- b. Providing employment services, assistance with medical services, and daycare for families to help them become gainfully employed.
- c. Providing assistance to elderly members of the community through Medicaid, adult protective services, adult daycare and congregate meals.
- d. Facilitating in-home aid services to help elderly clients stay at home instead of relocating to assisted living facilities and providing trustee services for some adult clients as well as juvenile wards of the County.
- e. Providing low income energy assistance and crisis intervention services.
- f. Meeting space needs for detention facilities for the youth population of the County.
- g. Providing educational, counseling, and other supervised services for youthful offenders while they are in detention.

HEALTH AND HUMAN SERVICES

Health and Human Services was a new department formed in Fiscal Year 2022-2023. The goal of the department is to improve service delivery integration and coordination across Forsyth County's Health and Human Services agencies, programs, and projects. This includes Public Health, Social Services, Behavioral Health, the Family Justice Center, and Community and Economic Development.

Health and Human Services aims to develop a consensus on a standardized set of policies, procedures, and processes that will influence how human services agencies deliver services and exchange information.

For FY24, this department will comprise of five positions that will focus on Human Services Planning, Business Analysis, and Evaluation.

Budget Highlights: The FY24 Recommended Budget for Health & Human Services reflects an overall decrease of \$16,127 in net County dollars from the FY23 Adopted Budget. Expenditures from Personal Services decreased \$24,167, yet Purchased Services, Travel, and Materials & Supplies increased \$8,040. There is currently no revenue to list for this department.

PROGRAM SUMMARY						
	FY 21-22 FY 22-23		FY 23-24			
	Actual	Original	Estimate	Request	Recommend	Adopted
Health & Human Services	4,584	452,773	277,082	446,646	446,646	-
Total	<u>4,584</u>	<u>452,773</u>	<u>277,082</u>	<u>446,646</u>	<u>446,646</u>	=
	FY 21-22	FY 22-	-23		FY 23-24	
	Actual	Original	Estimate	Request	Recommend	Adopted
EXPENDITURES						
Personal Services						
Salaries & Wages	3,756	309,920	194,083	297,378	297,378	-
Employee Benefits	828	142,853	77642	131,228	131,228	
Total Personal Services	4,584	452,773	271,725	428,606	428,606	-
Operating Expenditures						
Other Purchased Services	-	-	5,357	10,540	10,540	-
	ı	Includes Telepl	hone & Othei	Contractud	al Services	
Materials and Supplies	-	-	-	3,500	3,500	-
Training and Conference	-	-	-	4,000	4,000	-
TOTAL EXPENDITURES	<u>4,584</u>	<u>452,773</u>	<u>277,082</u>	<u>446,646</u>	<u>446,646</u>	<u>-</u>
		, ,			•	
POSITIONS (FT/PT)	0	5/0	2/0	5/0	5/0	



SOCIAL SERVICES

Department Mission: To protect vulnerable children and adults, strengthen and preserve families, and enhance economic stability while encouraging personal responsibility.

Goals:

- Employee engagement and positive workplace culture.
- Operational accountability.
- All residents achieve self-sufficiency and safety.

Program Descriptions:

Economic Services - provides food benefits; day care subsidies; Work First cash assistance, energy programs, and Medicaid.

Family & Children Services - provides Children's Protective Services; In-Home Services; Foster Care placement; recruitment, licensure, training and inspection of Foster Homes; social work and treatment for children who have experienced trauma, or who have behavioral problems; and Adoption Services.

Adult Services - provides Adult Protective Services; intake assistance; in-home care, counseling, case management,

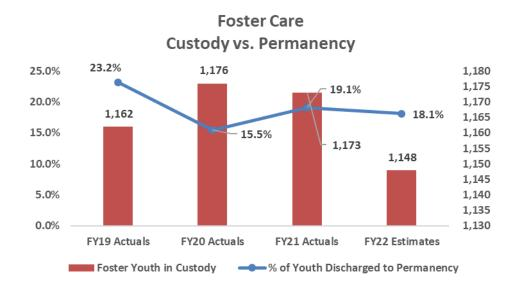
and personal aide; placement with families or assisted living; guardianship of those determined to be wards by the Clerk of Court; inspection and monitoring of all licensed adult care facilities, and complaint investigation; and employment services.

Child Support - enforces State and Federal regulations involving Child Support.

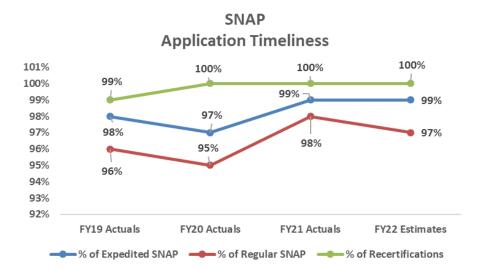
Current Initiatives:

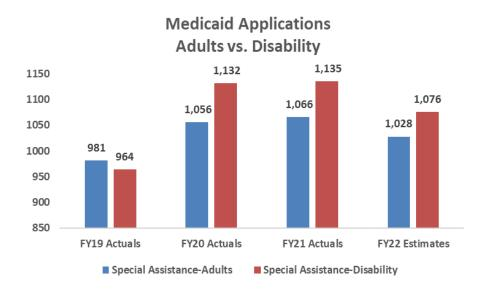
- Implement Agency-wide strategies to improve retention rate of employees.
- Ensure Internal Accountability of Assets, Resources, Productivity and Performance.
- Enhance serve delivery intersection FCDSS and Public Health to promote access to services and a continuum of care model.
- Continue to promote Child Support Services as a family-centered with an emphasis on fatherhood engagement and/or incarcerated parents.
- Enhance and increase services and to improve MOU and secondary performance measures for FNS E&T Services and Work First Services.
- Reduce the FCDSS In-Home Aide Services Waiting List.

Performance Measures:



DDOCDAM CLIMMADV





Budget Highlights: The FY24 Recommended Budget for Social Services represents an overall \$985,403 increase in net County dollars over the FY23 Adopted Budget. FY24 Expenditures are increasing by \$1,183,268 over FY23 expenditures, and projected Revenues are increasing \$197,865 over FY23 revenues. Increases in FY24 Expenditures are driven significantly by Personal Services. Other increased expenditures for FY24 include Travel, Professional & Technical Services, and Materials & Supplies. Projected FY24 Revenue increases are driven significantly by Intergovernmental revenues.

FY 21-22	FY 22	2-23	FY 23-24		
Actual	Original	Estimate	Request	Recommend	Adopted
3,181,795	4,073,907	3,833,348	4,473,626	4,448,626	-
16,147,991	17,742,636	15,214,438	20,049,372	20,049,372	-
12,273,156	16,375,981	13,953,263	16,452,062	16,452,062	-
5,879,735	7,599,428	7,391,860	7,624,103	7,624,103	-
2,792,502	3,557,904	3,484,725	4,104,451	4,089,451	-
<u>40,275,179</u>	<u>49,349,856</u>	<u>43,877,634</u>	<u>52,703,614</u>	<u>52,663,614</u>	
	Actual 3,181,795 16,147,991 12,273,156 5,879,735 2,792,502	Actual Original 3,181,795 4,073,907 16,147,991 17,742,636 12,273,156 16,375,981 5,879,735 7,599,428 2,792,502 3,557,904	Actual Original Estimate 3,181,795 4,073,907 3,833,348 16,147,991 17,742,636 15,214,438 12,273,156 16,375,981 13,953,263 5,879,735 7,599,428 7,391,860 2,792,502 3,557,904 3,484,725	Actual Original Estimate Request 3,181,795 4,073,907 3,833,348 4,473,626 16,147,991 17,742,636 15,214,438 20,049,372 12,273,156 16,375,981 13,953,263 16,452,062 5,879,735 7,599,428 7,391,860 7,624,103 2,792,502 3,557,904 3,484,725 4,104,451	Actual Original Estimate Request Recommend 3,181,795 4,073,907 3,833,348 4,473,626 4,448,626 16,147,991 17,742,636 15,214,438 20,049,372 20,049,372 12,273,156 16,375,981 13,953,263 16,452,062 16,452,062 5,879,735 7,599,428 7,391,860 7,624,103 7,624,103 2,792,502 3,557,904 3,484,725 4,104,451 4,089,451

	FY 21-22	FY 22-23		FY 23-24		
	Actual	Original	Estimate	Request	Recommend	Adopted
EXPENDITURES						
Personal Services						
Salaries & Wages	19,970,325	23,809,168	20,436,162	25,103,032	25,103,032	-
Employee Benefits	-	-	-	-	-	-
Other Employee Benefits	8,489,032	10,896,436	9,623,178	11,417,890	11,417,890	-
Board Compensation	-	-	-	-	-	
Total Personal Services	28,459,357	34,705,604	30,059,340	36,520,922	36,520,922	-
Operating Expenditures						
Professional Fees	205,359	242,500	226,750	369,928	369,928	-
	Med	ical tests & ten	nporary help fo	or Food & Nutri	tion, Medicaid,	LIEAP & CPS
Maintenance Service	11,503	13,745	18,000	20,000	20,000	-
Rent	-	3,000	22,509	15,000	15,000	-
					Parking fo	r court cases
Utility Services	24,547	30,000	30,000	31,000	31,000	-
•		•		•	•	
Other Purchased Services	1,208,528	2,408,000	2,827,000	2,909,571	2,909,571	-
	, ,				food stamp sei	rvice charges
Training & Conference	39,097	93,900	124,000	204,600	164,600	-
0	,				onal mileage fo	r care-aivers
General Supplies	214,509	227,980	348,710	664,521	664,521	-
	,	,	- · · · / · - ·	,	.,	
Energy	197,993	270,000	270,000	281,750	281,750	_
2116181	137,333	270,000	270,000	201,730	202,730	
Operating Supplies	26,342	34,500	29,500	56,500	56,500	_
operating supplies	20,542	34,300	23,300	30,300	30,300	
Support & Assistance	9,741,643	10,886,627	9,442,039	11,229,460	11,229,460	_
Support & Assistance					cts, Medicaid ac	dmin /transn
Other Operating Costs	146,301	434,000	479,786	400,362	400,362	
other operating costs	140,501	434,000	475,700	•	remiums and o	ther sunnlies
Total Operating Exps.	11,815,822	14,644,252	13.818.294	16,182,692	16,142,692	-
Total Operating Exps.	11,013,022	14,044,232	13,010,234	10,102,032	10,142,032	
Capital Outlay	_	_	_	_	_	_
cupital Gatlay	_	_	_	_	_	_
TOTAL EXPENDITURES	<i>1</i> 0 275 170	10 210 856	12 277 621	52,703,614	52 662 614	_
TO TAL EXITENDITORES	40,273,173	45,545,650	45,877,034	32,703,014	<u> </u>	
Cost Sharing Evnonsos						-
Cost-Sharing Expenses	-	-	_	_	-	-
<u>REVENUES</u>	25 400 254	27.685.283	24 054 702	<u>29,097,118</u>	29,097,118	
IVE A EIA OEZ	<u> </u>	<u> </u>	<u> </u>	<u> </u>	<u> </u>	-
POSITIONS (FT/PT)	501/0	520/0	514/0	520/0	520/0	
FUSITIONS (F1/P1)	201/0	520/0	514/0	520/0	520/0	-



AGING SERVICES

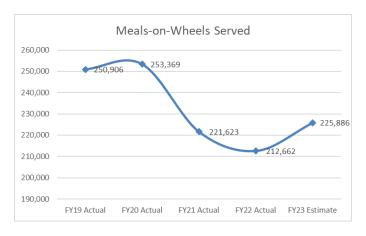
Department Mission: To ensure the vulnerable elderly citizens of Forsyth County receive quality assistance and services; to help them gain a more meaningful and independent life when possible; and to render those services efficiently.

Program Descriptions:

Aging Services – Ensures high-quality independent living for Forsyth County's vulnerable elderly through contracting with area non-profit agencies to provide services including: Adult Daycare; Meals-on-Wheels; In-Home Care; and Group Lunches. The County's funding helps pay for the support of approximately 230,000 meals annually for elderly residents through its contract with Senior Services, Inc.

Trans-Aid/Rural Operating Assistance Program (ROAP) Grant – Allocates funding to WSTA and sub recipients in accordance with the Elderly and Disabled Transportation Assistance Program funding formula through the NC Department of Transportation. The County, through its Cooperative Service Agreement with the City of Winston-Salem, funds a proportional share of Trans-Aid's regular operating costs.

Performance Measures:



Meals on Wheels Served

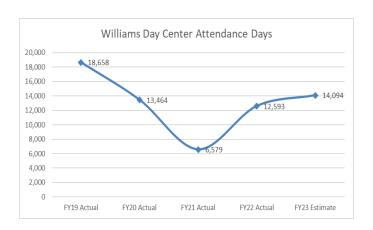
Current Initiatives:

Meals on Wheels – Senior Services, Inc. provides Meals on Wheels services to homebound Forsyth County residents age 60 and over who are unable to obtain and prepare meals for themselves. Meals on Wheels services may include home-delivered hot meals, groceries, and frozen meals.

Adult Daycare – Senior Services provides Adult Daycare services through the Tab Williams Center. Additional funding, which passes through DSS, supports Adult Daycare services via Senior Services, and the Mount Zion Life Enrichment Center. None of the County's allocation to Senior Services supports the Adult Daycare program.

Shepherd's Center – The Shepherd's Center of Greater Winston-Salem provides transportation services, respite and visitation services, and minor home repairs. The Shepherd's Center of Kernersville provides senior fitness and enrichment programs, dental clinics, and tax preparation services.

In-Home Aides – Senior Services and Forsyth County DSS provide In-Home Aide Services, albeit at different levels of services. Both programs are funded, in part, through the Home and Community Care Block Grant.



Williams Center Attendance

PROGRAM SUMMARY

	FY 21-22 Actual Orig		FY 22-23 riginal Estimate		FY 23-24 Request Recommend		
	7,000	Original	Lotimate	ricquest	recommend	Adopted	
Aging Services	611,781	436,500	802,904	471,500	431,500	-	
Total	<u>611,781</u>	<u>436,500</u>	<u>802,904</u>	471,500	<u>431,500</u>	-	

AGING SERVICES

	FY 21-22	FY 22-23		FY 23-24		
	Actual	Original	Estimate	Request	Recommend	Adopted
EXPENDITURES						
Other Operating Costs	-	1,500	-	1,500	1,500	-
				Costs fo	r Senior TarHee	l Legislature
Payments T/O Agencies						
Senior Services, Inc.	375,000	380,000	580,000	400,000	375,000	-
Shepherd's Center	65,000	55,000	55,000	70,000	55,000	-
Trans-Aid - EDTAP Grant	171,781	-	167,904	-	-	-
TOTAL EXPENDITURES	<u>611,781</u>	<u>436,500</u>	<u>802,904</u>	<u>471,500</u>	<u>431,500</u>	-
REVENUES	<u> 172,157</u>	-	<u>167,904</u>	-		-

Budget Highlights: The FY24 Recommended Budget for Aging Services includes \$55,000 for the Shepherd's Centers of Winston-Salem and Kernersville and \$375,000 for Senior Services, Inc. (\$325,000 of which is for the Meals-on-Wheels program). \$1,500 is included for the Forsyth County representative to the Senior Tar Heel Legislature, which was created by the North Carolina General Assembly in 1993 to provide information to senior citizens on the legislative process, promote citizen involvement and advocacy concerning aging issues, and assessing the legislative needs of older citizens.

YOUTH SERVICES

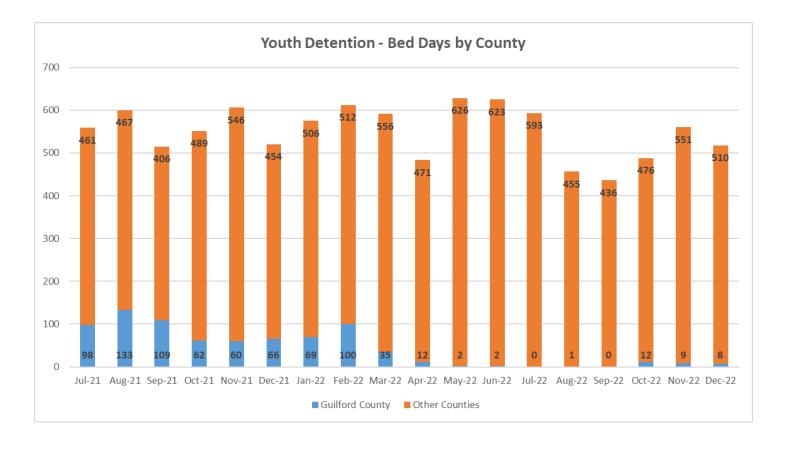
Department Mission: To provide secure short-term care to juveniles who are accused or adjudicated pending court action.

Program Descriptions:

Youth Services represents the cost to place Forsyth County juveniles in secure detention facilities throughout the State pending court action.

Juvenile Crime Prevention Council Administration includes the funds sent from the State to the Forsyth County Juvenile Crime Prevention Council which helps plan programs and services at the local level for youth delinquency, gang prevention and substance abuse.

Performance Measures:



Budget Highlights:

Youth Services includes two components – the cost to the County for housing youth who have been remanded to a youth detention facility and the pass-through funding for the Juvenile Crime Prevention Council. Expenditures are increasing while revenue is staying the same as compared to FY23.

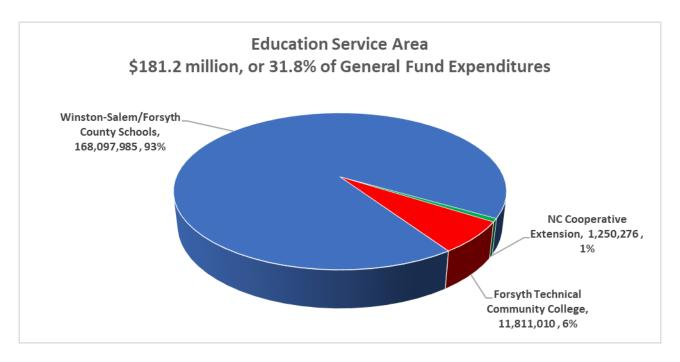
On December 1, 2019, Raise-the-Age went into effect across North Carolina, which impacted youth alleged to have committed nonviolent offenses and ensures that youth up to 18 years old will be heard in juvenile court. The cost to house Forsyth County juveniles in various youth detention facilities doubled in fiscal year 2021, increasing from \$507,154 in FY20 to an estimated \$1,090,924.00 in FY21. Costs were slightly lower than projected in FY22, however, so expenditures will decrease in FY23.

The Juvenile Crime Prevention Council is 100% pass-through funding, received applications totaling \$1,079,041 and will allocate the full \$940,852 received from the State of North Carolina.

YOUTH SERVICES

PROGRAM SUMMARY						
	FY 21-22	FY 22-	-23		FY 23-24	
	Actual	Original	Estimate	Request	Recommend	Adopted
Youth Services	673,562	945,000	835,920	1,050,000	1,050,000	-
JCPC Administration	1,027,278	940,852	925,852	940,852	940,852	-
Total	1,700,840	1,885,852	<u>1,761,772</u>	1,990,852	<u>1,990,852</u>	
	5) (0.4	51/00			51/ 22 24	
	FY 21-22	FY 22-		_	FY 23-24	
	Actual	Original	Estimate	Request	Recommend	Adopted
<u>EXPENDITURES</u>						
Personal Services						
Salaries & Wages	4,480	15,000	15,000	10,000	10,000	-
Employee Benefits	2,960	-		5,000	5,000	
Total Personal Services	7,440	15,000	15,000	15,000	15,000	-
Operating Expenditures						
Other Purchased Services	691,837	945,000	1,090,924	1,050,000	1,050,000	-
	ŕ	· ·			of-county place	ement costs
Materials and Supplies	468	500	-	500	500	-
Other Operating Costs	6,611	-	-	-	-	-
Total Operating Exps.	698,916	945,500	1,090,924	1,050,500	1,050,500	-
Contingency	-	925,352	925,352			
Payments T/O Agencies	971,352	-		925,352	925,352	-
				Po	ayments for JCF	PC Vendors
TOTAL EXPENDITURES	1,677,708	1,885,852	<u>2,031,276</u>	1,990,852	1,990,852	
Cost-Sharing Expenses	-	40	-	-	-	-
REVENUES	970,595	940,852	940,852	940,852	940,852	





Operating Goals & Objectives:

Create a community with educational opportunities for everyone. Create a community that is healthy, convenient, and pleasant. This will be accomplished by:

- a. Providing facilities that are conducive to learning for the Winston-Salem/Forsyth County School System and Forsyth Technical Community College.
- b. Providing additional teachers beyond the number that the State of North Carolina provides for the elementary, middle, and high school environments.
- c. Providing supplements to salaries of teachers and other personnel in the Winston-Salem/Forsyth County School System.
- d. Providing training and advice to improve farm and agri-business profitability, environmental quality and urban horticultures.
- e. Administering the 4-H Program which teaches science and technology, and their application to young people.
- f. Supporting strategies that will ensure clean air and water.
- g. Providing awards to local farmers for the installation of "Best Management Practices".

N.C. COOPERATIVE EXTENSION

Department Mission: Cooperative Extension partners with communities to deliver education and technology that enrich the lives, land, and economy of Forsyth County Citizens.

Program Descriptions:

Soil and Water – provides educational support to the Soil and Water Conservation District, provides state cost share assistance to local farmers and urban residents for installation of Best Management Practices, and works to preserve the county's working farmland.

Economic Assistance - provides training and advice to improve farm profitability, sustainability and environmental quality; educates and assists urban horticulture clients, large field crop, small farmers and urban farmers.

Family and Consumer Science - helps improve quality of living in the areas of food safety, preservation, nutrition and financial management, child development elder care, home management and indoor pest management.

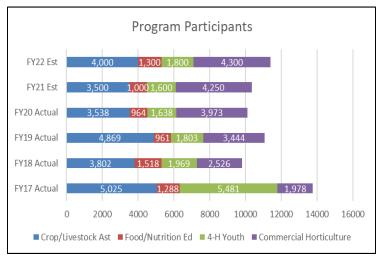
Community and Rural Development - teaches leadership and community development to build community through community gardens, service on local boards and presenting at community events in an effort to increase access to healthy, local food.

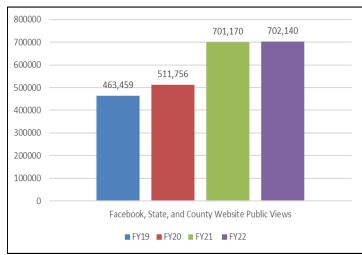
Youth Development - teaches science, technology, life skills and community service to youth ages 5-18.

Current Initiatives:

- Provide technical and educational assistance to community and home gardeners, landscapers and growers in the greenhouse/nursery business
- Provide education, training and technical support to landscapers and growers in the greenhouse/nursery business.
- Increase profitability, sustainability and environmental quality for farmers and urban horticulture clients.
- Develop community leadership and capacity through an asset-based community model such as the community gardening program.
- Support resident-led community gardening efforts to increase access to healthy food, improve environmental stewardship, cooking and nutrition, health, leadership, and career readiness.
- Promote positive behavior changes while elevating youth knowledge and skills in gardening, environmental stewardship, cooking and nutrition, health, leadership, career readiness, STEM, robotics, and large/small livestock.
- Provide Family and Consumer Sciences, researchbased education and assistance to families in Forsyth County focused on improving their quality of life.
- Livestock program established as a unique opportunity to utilize animals and educational projects to enhance producer knowledge.

Performance Measures:





Budget Highlights: The FY24 Recommended Budget for Cooperative Extension is a net county dollar increase of \$53,847, or 6.8%. This increase is largely driven by increases Salaries and Benefits for County and State employees, and by a decrease in anticipated revenue for Consumer Horticulture projects. Revenue for these projects is identified by agents and requested from the NC Farm Bureau each year. The FY24 Recommended Budget for Conservation of Natural Resources (CNR) includes funding for Soil & Water activities and Forestry. The FY24 Recommended budget for CNR is a net county decrease of \$3,228, or -1.7%. The largest change in the CNR budget is the addition of \$80,000 in revenue and expenditures for a NC Department of Agriculture grant for streamflow rehabilitation assistance at the Town Fork watershed.

N.C. COOPERATIVE EXTENSION

PROGRAM SUMMARY						
	FY 21-22	FY 22	2-23		FY 23-24	
	Actual	Original	Estimate	Request	Recommend	Adopted
NC Cooperative Extension	640,016	909,362	735,907	940,644	940,644	-
Soil & Water	479,998	156,392	165,639	231,832	231,832	-
Forestry	54,593	75,200	77,588	77,800	77,800	-
TOTAL	1,174,607	<u>1,140,954</u>	<u>979,134</u>	<u>1,250,276</u>	<u>1,250,276</u>	
	FY 21-22	FY 22	2-23		FY 23-24	
	Actual	Original	Estimate	Request	Recommend	Adopted
EXPENDITURES :						
Personal Services	424.200	402.044	446647	400.020	100.020	
Salaries & Wages	134,208	182,911	146,647	188,928	188,928	-
Employee Benefits Total Personal Services	109,152	121,738	87,918 234,565	126,293 315,221	126,293	-
Total Personal Services	243,360	304,649	234,303	313,221	315,221	-
Operating Expenditures						
Professional Fees	_	_	_	_	_	_
Maintenance Service	3,419	4,150	3,785	4,350	4,350	-
Rent	354	1,320	400	1,320	1,320	-
				Spa	ce rental at Tan	glewood Park
Utility Services	21,933	36,805	36,255	38,457	38,457	-
						Vater & sewer
Other Purchased Services	773,810	551,284	521,284	654,777	654 <i>,</i> 777	-
Includes salary/fringe for "se				_	=	ns, telephone
Training & Conference	5,740	18,765	11,984	23,953	23,953	-
General Supplies	22,230	51,303	27,044	46,603	46,603	-
					ral supplies, sm	all equipment
Operating Supplies	29,948	55,969	33,796	49,389	49,389	-
	4 4 4 5	45.000	2.402	44.454	44.454	
Other Operating Costs	4,445	15,009	2,483	11,454	11,454	-
Total Operating Exps.	861,879	734,605	637,031	830,303	ration costs, ins 830,303	urance ciaims
Total Operating Exps.	801,879	734,603	637,031	030,303	830,303	-
Capital	19,740	33,000	29,950	26,952	26,952	
Payments T/O Agencies	54,593	75,200	77,588	77,800	77,800	-
TOTAL EXPENDITURES	1,179,572	1,147,454	979,134	1,250,276	1,250,276	-
Cost-Sharing Expenses						
REVENUES	500,339	159,620	159,620	218,323	218,323	
POSITIONS (FT/PT)	17/2	17/2	17/2	18/2	17/3	

FORSYTH TECHNICAL COMMUNITY COLLEGE

Department Mission: To provide continuing education and technical/vocational training for individuals and industries to aid them in their response to changing economic conditions.

Accomplishments: Forsyth Technical Community College partnered with Atrium Health Wake Forest Bapitst and Novant Health for apprenticeships for magnetic resonance imaging (MRI) as part of FTCC's Learn and Earn Apprenticeship Program (LEAP).

Forsyth Technical Community College will receive nearly \$2 million over a three-year period from the federal Build Back

Better Regional Challenge Grant to support life science programs.

FTCC began exploring the possibility of adding an intercollegiate athletic program.

Dr. Janet Spriggs was elected as the Vice President of Membership for the American Association of Women in Community Colleges (AAWCC).

For more information about the operations of the Forsyth Technical Community College please visit: https://www.forsythtech.edu/

Budget Highlights: The FY24 Recommended Budget for Forsyth Technical Community College (FTCC) is \$317,422, or 2.8% higher than the FY23 Adopted Budget. There are no new openings this fiscal year which contributes to the lower increase in the budget.

	FY 22-23		FY 23-24	
	Budget	Request	Recommend	Adopted
Personal Services				
Salaries	1,957,500	1,997,512	1,997,512	
Longevity	163,994	169,500	169,500	
Salary Supplements	1,701,034	1,932,000	1,816,517	
Fringe Benefits	1,372,890	1,602,042	1,487,466	
Training & Conference	15,350	19,000	15,350	
Work Study	75,000	75,000	75,000	
Total Personal Services	5,285,768	5,795,054	5,561,345	-
Contractual Services				
Legal Fees	25,000	25,000	25,000	
Maintenance Service	576,571	658,500	658,500	
Space Rental	73,000	75,000	75,000	
Telephone	319,000	194,000	194,000	
Electricity	1,330,000	1,300,000	1,300,000	
Water	325,000	135,000	135,000	
Natural Gas	364,800	355,000	355,000	
Insurance	734,500	690,000	690,000	
Janitorial	1,012,493	1,102,665	1,102,665	
Grounds	176,500	257,500	257,500	
Security	190,956	132,000	132,000	
Total Contractual Services	5,127,820	4,924,665	4,924,665	-
Supplies & Materials				
Custodial Supplies	345,000	398,000	398,000	
Maintenance Supplies	245,000	410,000	410,000	
Auto Parts & Supplies	35,000	62,000	62,000	
Total Supplies & Materials	625,000	870,000	870,000	-
Total Direct Expense	<u>11,038,588</u>	11,589,719	<u> 11,356,010</u>	<u>-</u>
Capital Outlay (ongoing)	455,000	455,000	455,000	
TOTAL	<u>11,493,588</u>	<u>12,044,719</u>	<u>11,811,010</u>	<u>-</u>



WINSTON-SALEM/FORSYTH COUNTY SCHOOLS

Department Mission: To provide students with an educational program that will ensure they become academically proficient, responsible citizens and productive workers in a rapidly changing world.

Program Descriptions:

Instructional Programs - 1) regular instruction covers instructional activities designed to prepare students as citizens, family members and employees; 2) special instruction covers pupils with special needs; 3) co-curricular instruction provides school sponsored activities; 4) student services covers social work, guidance and psychological services; and 5) other instructional programs include employee benefits and additional pay for instructional programs.

Support Services - 1) pupil support includes the direction and management of pupil support services as a group; 2) instructional staff support includes improvement in instructional, educational media, and career development services; 3) administrative staff support includes executive and general administration; 4) business support includes fiscal services, transportation, child nutrition, and plant maintenance; 5) central support includes research and development, informational, statistical and data processing services; and 6) other support services provides for employee benefits.

Capital Outlay - divided into specific purposes by program area: regular programs, co-curricular, school based support, technology support, operational support, and system-wide support.

Non-Programmed Charges - funds anticipated to be transferred to qualified charter schools by law and contingency funds.

Ancillary Services - includes the cost of daycare services at schools hosting the magnet express bus stop.

For more information about the operations of the Winston-Salem/Forsyth County Public Schools please visit: www.wsfcs.k12.nc.us

Budget Highlights: The FY24 Recommended Budget for WSFCS provides an increase of \$7,239,704, or 4.5% over the FY23 Adopted Budget. This amount was determined using the funding formula that had been used for several years. A chart detailing the formula is in the Overview of Changes in the Financial Section of this document.

Also listed in the Program Summary is a line detailing the amount of Debt Service to be paid by the County for debt on past bond referenda as well as the November 2016 School Bond Referendum that will have its final debt issued in 2023, along with an increased issuance of 2/3rds General Obligation bonds for WSFCS projects. This provides a truer accounting of the County's commitment to assist WSFCS with its mission.

SAT RESULTS								
Total Reading/Writing & Math	<u>2020</u>	<u>2021</u>	<u>2022</u>					
WSFCS Average	1,091	1,149	1,140					
NC Average	1,089	1,147	1,130					
US Average	1,030	1,038	1,028					

2021-2022 End of Grade Test Results									
Reading/Math <u>Grade 3</u> <u>Grade 5</u> <u>Grade 8</u>									
WSFCS - All Students	40.2/47.9	36.1/41.7	39.8/31.7						
NC - All Students 46.5/57.2 45.7/51.1 50.7/42.1									
% of Students	who scored at	least Level 3							

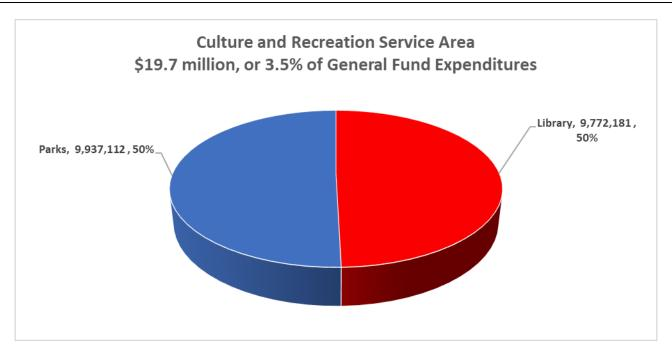
	FY 21-22	FY 2:	2-23		FY 23-24	
	Actual	Original	Estimate	Request	Recommend	Adopted
Instructional Programs	100,516,717	99,184,733	101,110,432	109,638,237	103,812,748	
Support Services	44,008,172	46,418,520	46,418,520	51,310,765	48,584,434	
Ancillary Services	69,767	73,588	73,588	81,344	77,022	
Non-Programmed Charges	8,987,722	9,479,984	9,479,984	10,479,120	9,922,325	
Capital Program	5,701,456	5,701,456	5,701,456	5,701,456	5,701,456	
Total	159,283,834	160,858,281	162,783,980	<u>177,210,922</u>	168,097,985	
Current Expense	153,582,378	155,156,825	157,082,524	171,509,466	162,396,529	
Capital Outlay	5,701,456	5,701,456	5,701,456	5,701,456	5,701,456	
Debt Service	52,403,049	51,764,008	50,612,234	62,350,629	62,350,629	
Total	211,686,883	212,622,289	213,396,214	239,561,551	230,448,614	<u>-</u>

WINSTON-SALEM/FORSYTH COUNTY SCHOOLS

	FY 21-22	FY 2	2-23			
	Actual	Original	Estimate	Request	Recommend	Adopted
Instructional Programs						
Regular	54,718,594	50,878,228	52,803,927	56,240,502	53,252,234	
Special Population	7,878,039	8,309,522	8,309,522	9,185,298	8,697,249	
Alternative	2,331,890	2,459,609	2,459,609	2,718,838	2,574,376	
School Leadership	14,505,395	15,299,862	15,299,862	16,912,380	16,013,762	
Co-Curricular	4,057,362	4,279,585	4,279,585	4,730,629	4,479,273	
School Based Support	17,025,437	17,957,927	17,957,927	19,850,590	18,795,854	
Total Instructional Programs	100,516,717	99,184,733	101,110,432	109,638,237	103,812,748	-
Support Services						
Support & Development	2,116,369	2,232,283	2,232,283	2,467,553	2,336,443	
Special Population Support	531,395	560,500	560,500	619,573	586,653	
Alternative Programs Support	349,597	368,745	368,745	407,609	385,951	
Technology Support	2,202,323	2,322,945	2,322,945	2,567,770	2,431,335	
Operational Support	27,739,522	29,258,828	29,258,828	32,342,540	30,624,061	
Financial & HR	5,640,751	5,949,698	5,949,698	6,576,762	6,227,314	
Accountability	899,180	948,429	948,429	1,048,388	992,683	
System-Wide Pupil Support	1,258,162	1,327,072	1,327,072	1,466,938	1,388,994	
Policy, Leadership & PR	3,270,873	3,450,020	3,450,020	3,813,632	3,611,000	
Total Support Services	44,008,172	46,418,520	46,418,520	51,310,765	48,584,434	-
Ancillary Services						
Community Services	57,573	60,726	60,726	67,126	63,560	
Nutrition Services	12,194	12,862	12,862	14,218	13,462	
Total Anciallary Services	69,767	73,588	73,588	81,344	77,022	-
Non-Programmed Charges						
Charter Schools	8,987,722	9,479,984	9,479,984	10,479,120	9,922,325	
Total Non-Programmed Charges	8,987,722	9,479,984	9,479,984	10,479,120	9,922,325	-
Total Current Expense	153,582,378	155,156,825	157,082,524	171,509,466	162,396,529	-
Capital Outlay						
Regular	857,208	857,208	857,208	857,208	857,208	
Special Population	135,000	135,000	135,000	135,000	135,000	
Operational Support	2,970,748	2,970,748	2,970,748	2,970,748	2,970,748	
Accountability	1,500	1,500	1,500	1,500	1,500	
System Wide	2,000	2,000	2,000	2,000	2,000	
Tfr to Schools Maint. CPO	1,735,000	1,735,000	1,735,000	1,735,000	1,735,000	
Total Capital Outlay	5,701,456	5,701,456	5,701,456	5,701,456	5,701,456	-
Total	<u>159,283,834</u>	<u>160,858,281</u>	<u>162,783,980</u>	<u>177,210,922</u>	<u>168,097,985</u>	
	2021-2022		2022-2023		2023-2024	
State Current Expense Fund	377,924,336		372,541,684		418,373,046	
Local Current Expense Fund	155,182,377		156,756,825		163,996,529	
Capital Outlay Fund	3,966,456		4,166,456		3,966,456	
Federal Grants Fund	291,499,667		202,733,628		144,796,301	
Child Nutrition Fund	28,030,071		31,026,215		31,026,215	
Total	<u>856,602,907</u>		767,224,808		762.158.547	



CULTURE & RECREATION SERVICE AREA



Operating Goals & Objectives:

Create a community in which to live that is convenient and pleasant. This will be accomplished by:

- a. Preserving and expanding its parks and libraries.
- b. Providing a variety of materials, through the main library and nine (9) branch libraries and outreach programs, including research, genealogy, pleasure reading, audio-video, children's, career, education, and job related services, as well as public access computers and typewriters.
- c. Providing recreation programs at all County parks.
- d. Providing recreation programs at school sites and other County locations throughout the year.

FORSYTH COUNTY PUBLIC LIBRARIES

Department Mission: We equip, empower, and connect the community through library services.

Goals:

- Be an effective leader and integral partner in our community's future.
- Strengthen Library collections, service and programs to support community needs and interests.
- Create inspiring Library facilities that are valued as a source of community pride.
- Integrate appropriate technologies to improve services and information access.

Program Descriptions:

Central Library - provides research, genealogy, leisure reading, audio/visual, children's materials, and career education resources. The Library also offers public access computers, inter-library loans, and a number of on-line resources.

Extension Division – consists of nine branch libraries and the Outreach Services Departments which include Hispanic Services, Children's Outreach, and Homebound and Institutional services.

Current Initiatives:

- Identify and evaluate opportunities for collaboration or partnership.
- Evaluate current collections, services, programs and staff development in support of the community's needs and interests.
- Work collaboratively with other departments to provide state of the art libraries by planning, and/or updating all library facilities.
- Maximize existing and emerging technology so that it complements traditional library services while strengthening staff competencies and infrastructure to support technology.
- Continue to implement the Library's Strategic Plan.

Budget Highlights: The FY24 Recommended Budget reflects an increase in expenditures of \$833,273 or 9.32% increase over CYO, and an increase in revenues of \$101,532 or 24.24% resulting in an overall increase in the Net County Dollar amount of \$731,741 or 8.59%. Personal Services accounts for 91.90% of the total increase of Expenditures due to the Lockton Study salary increases and other increasing employee benefits. increase. Other increases came from Materials & Supplies and Capital Assets, while Purchased Services, Travel, and Other Operating Costs decreased.

	FY 21-22	FY 22-23			FY 23-24		
_	Actual	Original	Estimate	Request	Recommend	Adopted	
Library Administration	1,667,707	2,353,098	2,099,181	2,632,855	2,611,105	-	
Headquarter	650,383	723,625	631,691	836,909	826,369	-	
Extension	387,879	401,883	405,250	364,304	364,304	-	
Branches	4,723,788	5,460,302	4,944,724	5,985,210	5,970,403	-	
TOTAL	7,429,757	8,938,908	8,080,846	9,819,278	9,772,181	<u>-</u>	

FORSYTH COUNTY PUBLIC LIBRARIES

	FY 21-22		FY 22-23		FY 2:	3-24
	Actual	Original	Estimate	Request	Recommend	Adopted
EXPENDITURES						
Personal Services						
Salaries & Wages	3,959,876	4,659,514	4,235,118	5,167,059	5,167,059	-
Other Employee Benefits	7,750	-	-	-	-	-
Employee Benefits	1,608,352	2,017,007	1,880,518	2,275,219		-
Total Personal Services	5,575,978	6,676,521	6,115,636	7,442,278	7,442,278	-
On avating Franco ditures						
Operating Expenditures Maintenance Service	62.062	66,950	26.025	72,797	71,395	
Maintenance Service	63,063	66,930	36,935	-	vaste svcs., equi	inmont rongir
Pont	5,562	8,275	4,119	6,105	6,105	ртет терип
Rent	3,362	0,275	•	•	o,105 ranch and other	- mice rentals
Utility Services	331,243	415,587	379,000	428,238	418,518	misc. remais
Othrty Services	331,243	415,567	379,000	420,230	•	- ater & sewer/
Other Purchased Services	404,390	599,995	564,620	562,260	547,610	-
	nse, printing, boo	•	•	•	•	hone services
Training & Conference	9,543	31,195	28,945	31,060	31,060	-
General Supplies	61,304	80,065	71,999	91,200	80,330	-
		Office su	upplies, small e	equipment, re	pair supplies &	subscriptions
Operating Supplies	868,319	1,021,520	858,277	1,039,460	1,029,005	-
		Books, pe	eriodicals, A/V	supplies, soft	ware and opera	iting supplies
Other Operating Costs	30,143	38,800	21,315	20,660	20,660	-
						memberships
Total Operating Exps.	1,773,566	2,262,387	1,965,210	2,251,780	2,204,683	-
Capital Outlay	80,213	_	_	125,220	125,220	_
Cupitul Outlay	80,213	_	_	123,220	123,220	-
Total Expenditures	7,429,757	8,938,908	<u>8,080,846</u>	9,819,278	9,772,181	<u>-</u>
Cost-Sharing Expenses	-	-	-	-	-	-
<u>REVENUES</u>	<u>395,222</u>	418,855	415,515	<u>520,637</u>	<u>520,387</u>	
DOCUTIONS (FT/DT)	04/45	04/40	04/40	04/40	04/40	
POSITIONS (FT/PT)	91/46	94/46	94/46	94/46	94/46	-

PARKS

Department Mission: To operate, develop, and maintain a park system to meet the recreational needs of park visitors.

Goals:

- Provide extraordinary, safe, and well-maintained facilities to ensure that recreational and leisure opportunities are available for park visitors.
- Provide economic development impact through facilities with provision of leisure activities, such as Festival of Lights, golf, and events at amphitheaters.
- Actively look to retain open space and develop county assets to expand recreational and leisure opportunities for park visitors.

Program Descriptions:

Administration - provides human resources support, financial controls and reporting, and management of the parks system.

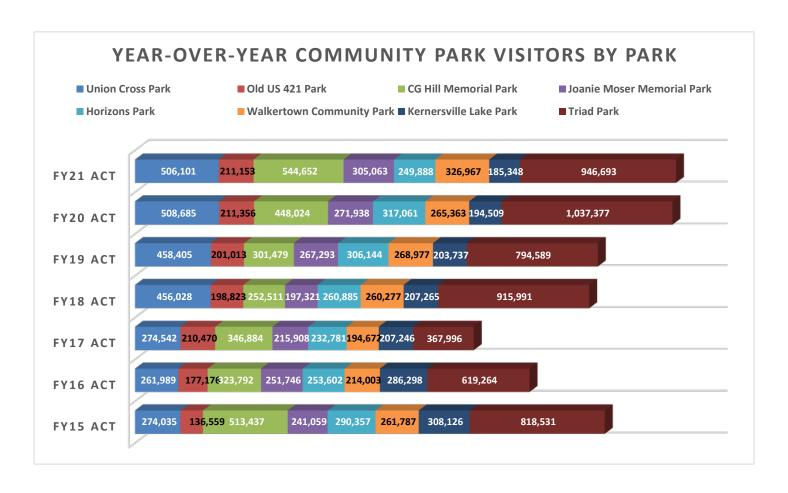
Park Maintenance - provides maintenance at parks and their associated facilities.

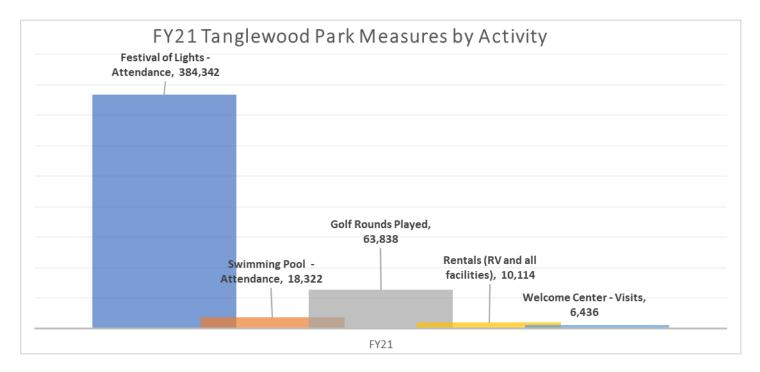
Park Operations - provides improvements and recreational programming at all County Parks.

Current Initiatives:

- Continue renovations of park facilities using 2/3rds bonds funds completing by designated priority.
- Complete park projects designated with 2016 bond referendum funds.
- Complete Belews Lake site development.
- Meet/exceed Tanglewood \$1.5 million net subsidy.
- Achieve a high level of customer satisfaction with facility reservations.
- Maintain/improve visitation levels at County parks.
- Implement new facilities reservation system.
- Maintain/improve facility and shelter utilization rate at Tanglewood and Triad parks.
- Maintain adequate level of recreational and leisure activities.

Performance Measures:





Budget Highlights: The FY24 Recommended budget consists of \$9,933,472 in expenditures and \$5,785,668 in revenue, resulting in a net County dollar impact of \$4,148,394. Compared with the Current Year Original (CYO) budget, the FY24 Recommended budget reflects an increase of \$878,359 or 9.7% in expenditures and \$325,548, or 6.0% in revenue, increasing the net County dollar impact by \$552,811 or 15.4%.

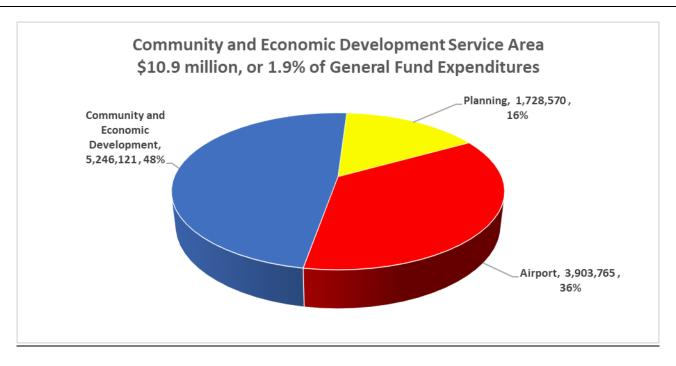
The primary budget driver is Personal Services which increased \$797,447, or 14.4% over the CYO Budget and includes annualized salaries, compensation, and benefits. The increase in Personal Services is impacted by two unusual factors: 1. Mid-year implementation of the Lockton pay study, and 2. Fifty percent 50% staffing at the new Belews Lake Park assuming a mid-year opening.

Secondary drivers include a Transfer to the Capital Facilities Project Fund which includes several projects at Triad Park. The main offsets to the increases are Tanglewood Park revenues – driven by increases in Golf Course fees for FY24, Other Operating Costs due to the departmental Claims elimination, and Guilford County's contribution to the net operating agreement at Triad Park.

- 110 O.D. 1111 O.D. 1111 III III II						
	FY 21-22	FY 22	-23	FY 23-24		
	Actual	Original	Estimate	Request	Recommend	Adopted
Administration	618,503	772,357	728,436	635,702	635,552	-
Park Maintenance	526,875	556,697	226,600	598,969	598,969	-
Tanglewood Park	5,128,113	6,007,657	2,896,953	6,674,424	6,433,010	-
Triad Park	865,063	1,158,517	454,400	1,423,045	1,420,445	-
Horizons Park	63,525	68,935	27,424	91,431	91,431	-
Old US 421 River Park	24,236	27,805	4,450	52,199	37,199	-
Joanie Moser Memorial Park	53,918	57,506	8,045	89,510	89,510	-
C G Hill Memorial Park	65,512	59,038	6,900	88,298	88,298	-
Walkertown Community Park	53,870	81,966	33,000	90,523	90,523	-
Kernersville Lake Park	90,108	102,525	42,600	181,383	181,298	-
Fred Sturmer Memorial Park	-	150	-	-	-	-
Union Cross Park	124,805	134,430	114,485	210,224	204,589	-
Belews Lake Park	647,618	27,530	15,000	66,288	66,288	-
TOTAL	<u>8,262,146</u>	9,055,113	4,558,293	10,201,996	9,937,112	

	FY 21-22	FY 22-	-23		FY 23-24	
	Actual	Original	Estimate	Request	Recommend	Adopted
<u>EXPENDITURES</u>						
Personal Services						
Salaries & Wages	3,399,212	4,031,626	965,247	4,278,642	4,278,642	-
Other Employee Benefits	7,248	450	878	450	450	-
Employee Benefits	1,233,191	1,516,612	303,741	2,067,043	2,067,043	
Total Personal Services	4,639,651	5,548,688	1,269,866	6,346,135	6,346,135	-
Operating Expenditures						
Professional Fees	185,456	248,780	248,460	315,405	299,720	-
				-	recreation facilitie	es and events
Maintenance Service	490,903	310,143	283,635	325,922	325,922	-
		-			goose abatement	t, fence repair
Rent	179,135	205,266	201,316	215,240	215,240	-
			_	•	ital, specialty equ	ipment rental
Utility Services	453,361	587,366	473,869	606,010	602,975	-
					arious Parks sites	and facilities
Other Purchased Services	505,328	822,970	794,400	863,612	812,600	-
Training 8 Conference		_		=	hone, life guards,	tree removai
Training & Conference	5,020	12,435	12,400	13,275	13,275	-
General Supplies	366,031	389,965	394,931	447,965	432,815	- .ff:
Energy	29,087	32,000	28,000	37,000	mall equipment, o 32,000	-
Operating Supplies	<i>Fuel oil,</i> 425,791	electricity, gaso 439,150	line, diesel, and 447,900	natural gas for 480,600	Parks facilities ar 480,600	nd equipment -
	Mulch,	seed, fertilizer, r	ange balls, pain	nt, lumber, weed	l killer, locks, shin	gles, concrete
Inventory Purchases	110,202	142,400	133,400	128,400	128,400	-
					Merchand	dise for resale
Other Operating Costs	130,530	225,950	178,116	10,950	10,950	-
		Claims, p	ermit fees, audi	ometric testing :	services, members	hip and dues
Total Operating Exps.	2,880,844	3,416,425	3,196,427	3,444,379	3,354,497	-
Capital Outlay	741,651	90,000	92,000	260,001	85,000	-
			Land In	nprovements, Lij	fecycle replaceme	nt equipment
Payments T/O Agencies	623,279	535,000	-	-	-	-
Transfer to other funds	-	-	-	151,480	151,480	-
TOTAL EXPENDITURES	<u>8,885,425</u>	9,590,113	4,558,293	<u>10,201,995</u>	9,937,112	<u>-</u>
Cost-Sharing Expenses	-	-	-	-	-	-
Contra-expense	_	_	_	_	_	_
•						
<u>REVENUES</u>	<u>6,058,236</u>	5,460,120	<u>5,377,557</u>	<u>5,785,368</u>	<u>5,785,668</u>	-
POSITIONS (FT/PT)	67/115	67/119	67/119	67/119	67/119	

COMMUNITY & ECONOMIC DEVELOPMENT SERVICE AREA



Operating Goals & Objectives:

Create a community with economic opportunities for everyone. This will be accomplished by:

- a. Assisting and expanding existing businesses, as well as recruiting targeted new industry to Forsyth County.
- b. Providing affordable housing for low and moderate-income residents.
- c. Developing a comprehensive plan to guide land use, development and public investment decisions in the County.
- d. Providing planning and zoning information to the public.
- e. Managing, operating, maintaining, and developing Smith Reynolds Airport to meet the current and future aviation facilities and service needs of the Piedmont Triad.
- f. Transforming Smith Reynolds Airport to become a catalyst for community and economic development.

COMMUNITY AND ECONOMIC DEVELOPMENT

Department Mission: To provide affordable housing for low and moderate income residents in unincorporated areas and small municipalities by effective use for State and Federal Grant Programs; and to attract new industries and businesses which diversify and expand the economic base and create quality job opportunities; and to promote existing business expansion and new business formation.

Goals:

- Provide services to citizens in a caring and efficient manner.
- Collaborate with community partners to increase the impact of work and create navigable systems to serve citizens.
- Foster an economic environment where all citizens have opportunities to lead prosperous, rewarding lives through partnering with & funding community agencies.
- Work with partners to establish Forsyth County as a community that is desirable to create, grow, and locate businesses.
- Increase the overall health and wealth of the community and its citizens.
- Develop a passionate, creative, and knowledgeable staff dedicated to serving the citizens of Forsyth County.
- Leverage dollars from other governmental, nonprofit, and private sources to maximize the impact of Forsyth County dollars.
- Use data to analyze community economic needs and trends and identify programs and strategies to address them.

Economic Development – working with community partners to increase the number of new businesses and jobs as well as workforce development efforts.

Rehabilitation and Home Ownership - rehabilitation of existing homes; building of new houses where appropriate; down payment assistance to first time homebuyers.

Rental Construction Financing – provide subordinate, gap financing for tax credit multi-family affordable housing.

Minimum Housing Code Enforcement – protect the health and safety of residents while strengthening the values of surrounding property.

Current Initiatives:

- Provide quality housing rehabilitation services for low- and moderate-income homeowners.
- Recruit and maintain professional general and subcontractors to bid on rehabilitation projects.
- Market activities and programs to County citizens.
- Continue providing CPLP & HOME Down Payment Assistance to Low & Moderate Income Households.
- Provide increased assistance to County Loan Officer and create mechanisms for efficiencies in the loan process such as online applications.
- Partner with W-S to develop new affordable homes to low/moderate income households.
- Increase capacity of the IDA program through staffing, outreach to Latino community, and engaging additional funders, including City of WS.
- Meet with municipalities served by County MHC to review the Code and answer questions.
- Increase community knowledge of MHC and CED department services.
- Expand number of inspections, hearings, orders, and dwellings brought into compliance & increase number of dilapidated dwellings cleared in the County primarily through volunteer demolition or where necessary by the County.
- Develop community grants as requested.
- Create a greater knowledge of economic and workforce development resources to existing and recruited businesses.
- Identify and assist with the funding of critical economic development infrastructure projects
- Build business collaborative in targeted industries to address critical workforce issues
- Identify & apply for grant programs that assist in economic and workforce development efforts
- Research & implement strategies that address economic mobility with community partners
- Support & develop entrepreneurship among low and-moderate-income individuals.

	FY 21-22	FY 21-22 FY 22-23		FY 23-24		
	Actual	Original	Estimate	Request	Recommend	Adopted
Administration	516,703	690,683	566,511	607,021	607,021	-
Emergency Rehab.	17,000	15,000	15,000	15,075	15,075	-
Minimum Housing Code	2,500	50,000	40,000	53,650	53,650	-
Economic Development	4,630,375	2,618,915	2,705,913	4,570,375	4,570,375	-
TOTAL	5,166,578	3,374,598	3,327,424	5,246,121	5,246,121	

COMMUNITY AND ECONOMIC DEVELOPMENT

Budget Highlights The Community and Economic Development (CED) Recommended Budget for FY24 is \$5,246,121 in expenditures and \$2,137,000 in revenues, reflecting a Net County cost of \$3,109,121. This budget reflects a net increase of \$552,025, or 21.59% above the Current Year Original budget.

The Recommended Budget reflects an expenditure increase of \$1,871,523 or 55.46% over the CYO budget. The main budget driver on the expenditure side is Payments to Other Agencies, reflecting an increase of \$1,772,028 over the CYO, making up approximately 94.68% of the total expenditure increase. Other additional FY24 expense drivers include Purchased Services, due to a \$160,000 contract which is offset by an equal revenue, as well as a \$10,000 increase for Historic Architecture Manuscript.

The primary drivers of the 161.4% revenue increase are state grant funds, Winston Salem Foundation funds, and NC Department of Commerce funds.

There is an Alternative Service Level request for an additional \$115,000 for Greater Winston-Salem, Inc. (GWSI). This is to fund Economic Development Services, in addition to its current \$235,000 annual allocation.

	FY 21-22	FY 22-	-23	FY 23-24		
	Actual	Original	Estimate	Request	Recommend	Adopted
<u>EXPENDITURES</u>						
Personal Services						
Salaries & Wages	369,937	534,080	467,197	493,338	493,338	-
Other Employee Benefits	500	-	-	-	-	-
Employee Benefits	130,361	209,103	193,106	200,807	200,807	-
Total Personal Services	500,798	743,183	660,303	694,145	694,145	-
Operating Expenditures						
Professional & Technical Services	2,500	10,000	3,000	5,000	5,000	-
					to code enforcen	nent actions
Purchased Services	96,966	108,792	89,500	280,475	280,475	-
	_	=	_	-	gs, AmeriCorps Vis	sta, ESR IDA
Training & Conference	6,161	8,700	8,700	8,700	8,700	-
		-			ng, conferences, ai	nd certification
Materials and Supplies	2,674	7,900	6,700	3,150	3,150	-
					Office supplies, sm	all equipment
Other Operating Costs	20,052	71,165	47,890	57 <i>,</i> 765	57,765	-
		ing rehab, housi	ing demo, loan a	pplication prod	cessing fees, mem	berships/dues
Aid to Other Gvr. Agencies	375,200	-	-		- 	-
			•	-	and Fourth Street	Parking Deck
Other Contracts, Grants	4,110,036	2,372,668	2,459,141	4,144,696	4,144,696	-
				•	centive and service	ce agreements
Transfer to Housing GPO	52,190	52,190	52,190.0	52,190	52,190	-
					nsfer of matching	funds to GPO
Total Operating Exps.	4,665,779	2,631,415	2,667,121	4,551,976	4,551,976	-
Capital Outlay	-	-	-	-	-	-
Table	F 466 F77	2 274 500	2 227 424	F 246 424	5 246 424	
Total Expenditures	<u>5,166,577</u>	3,374,598	<u>3,327,424</u>	5,246,121	<u>5,246,121</u>	
DEVENI IEC	200 742	917 502	800,033	2,137,000	2,137,000	
<u>REVENUES</u>	209,742	<u>817,502</u>	000,033	<u> </u>	<u> </u>	_
POSITIONS (FT/PT)	9/1	8/1	8/1	8/1	8/1	_
1 03/110/03 (1 1/ 1 1)	3/1	0/1	6/1	8/1	3/1	_

COMMUNITY AND ECONOMIC DEVELOPMENT

	FY 21-22	FY 22	-23		FY 23-24	
	Actual	Original		Request	Recommend	Adopted
Economic Development	4,630,375	2,618,915	2,705,913	4,570,375	4,570,375	-
TOTAL	4,630,375	2,618,915	2,705,913	4,570,375	4,570,375	
	EV 24 22	FY 22	22		FV 22 24	
	FY 21-22 Actual	Original	-23 Estimate	Request	FY 23-24 Recommend	Adopted
EXPENDITURES	7101001	Original	Estimate	nequest	Recommend	naoptea
Grantee Agencies:						
Downtown W-S Partnership	20,000	20,000	20,000	20,000	20,000	-
KVL Chamber of Commerce	5,172	5,172	5,172	5,172	5,172	-
Greater Winston-Salem, Inc.	185,000	235,000	235,000	235,000	235,000	-
Film Commission	30,000	35,000	35,000	35,000	35,000	-
Center for Creative Economy	25,000	25,000	25,000	25,000	25,000	
Subtotal Grantee Agencies 	265,172	320,172	320,172	320,172	320,172	-
Incentives City of WS (parking dock)	275 200					
City of WS (parking deck) Wake Forest Univ. HIth Sci.	375,200 385,763	- 273,500	254652	- 355,000	355,000	-
wake Forest Univ. Hith Sci.	385,763	273,500	354,652		5 of 13 on Buildii	- na OOs South
Caterpillar, Inc/Progress Rail	2,535,014	381,572	314,895	735,000	735,000	ig 903 30utii. -
caterpinar, me, rrogress nam	2,333,014	301,372	314,033		24 Agreement sta	tus: 11 of 15.
United Furniture Industries	21,500	21,500	_	-		-
	,	,		ı	FY23 Agreement s	tatus: 7 of 7.
Wexford WFU	205,580	225,000	215,920	225,000	225,000	-
				FY2	24 Agreement stat	tus: 11 of 21.
Inmar Inc.	510,119	-	-	-	-	-
Corning	_	76,974	76,974	76,974	76,974	_
		70,371	, 0,5,1	•	FY24 Agreement :	status: 5 of 5.
Grass America (Year 2 Payment)	-	33,100	33,060	50,000	50,000	-
, , ,		,	,	,	•	ar 3 Payment.
The Clearing House	-	23,100	23,045	35,000	35,000	-
					FY24 Agreement :	status: 4 of 5.
Bunzl Distribution	36,888	35,550	35,523	36,750	36,750	-
					FY24 Agreement :	status: 4 of 5.
Johnson Controls	-	158,900	158,900	160,000	160,000	_
					FY24 Agreement	status: 4 of 5.
Whitaker Park	-	-	176,000	-	-	-
Ardagh Metal Beverage USA, Inc.	-	750,000		253,800	253,800	-
		FY21 .	Agreement Statu	ıs: 1 Year Pass-	Through Building	Re-Use Grant
National General	_	63,300	_	_	_	_
National Scheral		03,300				
ARCA	130,000	-	-	-	-	-
					Through Building	Re-Use Grant
Ardagh Metal Beverage - NC Commerce	-	-	750,000	750,000	750,000	-
Nelipak - NC Commerce	-	-	_	72,000	72,000	-
Ziehl Abegg - NC Commerce				•	•	
55	-	-	-	400,000	400,000	-
Cathtek - NC Commerce	-	-	-	300,000	300,000	-
Frank L. Blum - NC Commerce	-	-	-	250,000	250,000	-
Tex-Tech Engineered Composites - NC Co	_	_	_	125,000	125,000	_
			2 4 2 2 2 2 2			
Subtotal Incentives	4,200,065	2,042,496	2,138,969	3,824,524	3,824,524	-
ADMINISTRATIVE COSTS						
Personal Services	165,138	256,247	246,772	261,779	261,779	_
Operating Expenses	-		, , ,	163,900	163,900	-
Subtotal Administrative Costs	165,138	256,247	246,772	425,679	425,679	-
	-	-	-	•	-	
Total Expenditures	4,630,375	2,618,915	2,705,913	4,570,375	<u>4,570,375</u>	
REVENUES	27,842	750,000	752,531	2,057,000	2,057,000	



CITY/COUNTY PLANNING AND DEVELOPMENT SERVICES

Department Mission: The mission of the Planning and Development Services Department is to assist the community and its decision makers in preparing for future growth and improvement and to administer in a fair, consistent and efficient way the development regulations and building codes where applicable in our county.

Program Descriptions:

Comprehensive Planning and Implementation - Develops a comprehensive plan to guide land use, development and public investment decisions in Winston-Salem and Forsyth County. Works with citizens to create area plans to translate the comprehensive plan (currently Legacy 2030) into sitespecific recommendations.

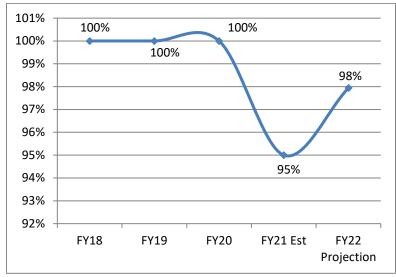
Land Use Administration - Provides planning and zoning information, maps and aerial photography to the public via customer service counter, telephone, website and/or email. Processes and reviews zoning request changes, proposed subdivisions and site plans in the City of Winston-Salem and for most of Forsyth County. Prepares or reviews proposed amendments to the Unified Development Ordinances (UDO). Provides recommendations to the City-County Planning Board and elected bodies through staff reports, presentations, and recommendations.

Community Character - Provides planning for activities that have a city/countywide scope, including transportation; parks, greenways, and open spaces; environmental planning/review; community appearance and historic resources. Provides staff support to the Transportation Advisory Committee. Supports the Historic Resources Commission in its promotion, preservation and appreciation of our historic resources. Supports the Community Appearance Commission in its review of public and private projects and in its work to enhance community appearance through advocacy, education, and recognition.

Mapping and Graphics - Produces a wide variety of map, data, graphic and information services to enable and support planning decisions and recommendations. Provides technical support to the Census on behalf of the City and County. Provides map, graphic and production support for planning efforts and departmental publications.

The Planning & Development Services Department is a joint City-County agency administered by the City of Winston-Salem. For more information, please visit: http://www.cityofws.org/departments/planning

Key Performance Measures:



Approved Plans Meeting Goals & Policies of Legacy Comprehensive Plan

	FY 21-22	FY 22-23				
	Actual	Original	Estimate	Request	Recommend	Adopted
Planning Board	922,373	1,572,500	1,572,500	1,728,570	1,728,570	-
Transportation Planning	216,953	-	-	-	-	-
County Share	<u>1,139,326</u>	<u>1,572,500</u>	<u>1,572,500</u>	<u>1,728,570</u>	1,728,570	



AIRPORT

Department Mission: To manage, operate, maintain and develop Smith Reynolds Airport to meet the current and future aviation facility and service needs of the Piedmont Triad and North Carolina.

Goals:

- Utilize Forsyth County resources to capitalize upon the existing and future assets at Smith Reynolds Airport.
- Transform Smith Reynolds Airport to become a catalyst for community and economic development.
- Focus on integrating the airport staff by stressing the WeCare Principles and involving them in the established County culture.

Program Descriptions:

Airport Administration – provides management support to airport operations through the implementation of human resource, financial, project, and grant management.

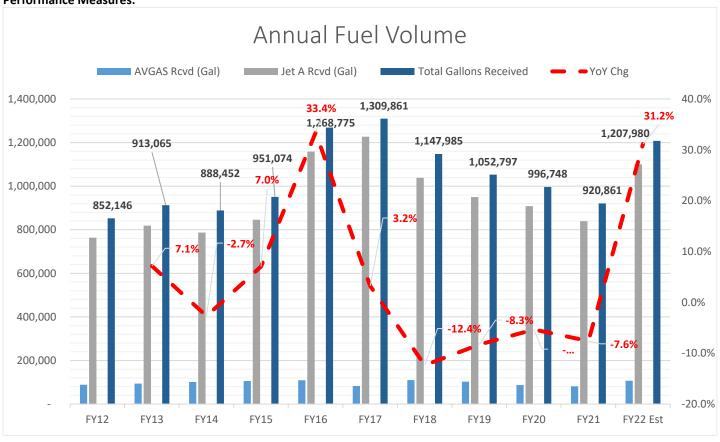
Facilities – maintains and repairs airport buildings to ensure a safe and pleasant environment for tenants, the public, and staff.

Airfield Maintenance – provides safe aircraft movement surfaces, roads, walkways, and other exterior airport infrastructure through efficient and effective inspections, repairs, and maintenance management procedures. Duties include grounds maintenance, snow, and wildlife removal.

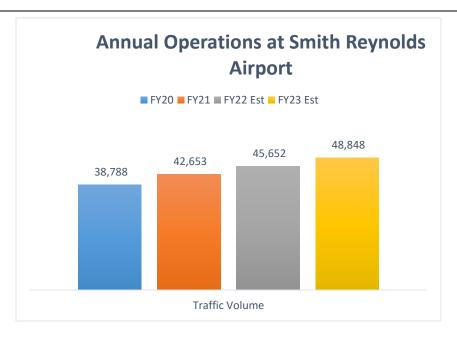
Current Initiatives:

- To maintain safety, the Airport Department will keep approaches clear of obstacles and take measures to ensure the Airport keeps its Federal Aviation Regulation (FAR) Part 139 certificate.
- Coordinate with the Aerotropolis Task Force and Working Group to implement vision and share the importance of the Airport to the community while developing it as an economic engine.
- Identify the needed airside, landside, and airspace improvements and establish a schedule for short, intermediate, and long-term improvements to ensure that they are financially feasible.
- Identify and incubate new business at the Airport to expand aviation related business clusters.
- Foster and maintain good relationships with internal and external customers, stakeholders and community neighbors. Communicate information in a timely and accurate manner.

Performance Measures:



AIRPORT



Recommended Budget Highlights:

The FY24 Recommended Budget consists of \$3,903,765 in revenue and \$3,331,496 in expenditures, resulting in \$572,269 in Net Operating Income, which is budgeted in Reserves to balance the budget at \$3,903,765. This reflects a \$536,214 increase in Net Operating Income over the FY23 Budget and is driven by a \$633,156 increase in revenue, offset by a \$96,942 increase on the expenditure side.

FY24 Recommended expenditures consist of \$2,110,084 in operational expenditures, and \$1,221,412 in debt service obligation. This reflects an increase of \$96,942, or 3.0% over FY23 budgeted expenditures, driven primarily by an increase in Personal Services with the mid-year implementation of the Lockton study, as well as capital outlay for a piece of slope mowing equipment at the Airfield which will reduce contracted service costs.

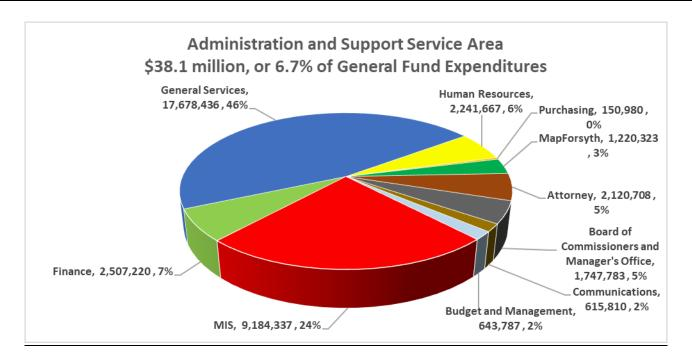
FY24 revenue reflects an increase of \$633,156 or 19.4% over the FY23 Budget, with the primary driver reflected in Lease Income from the Terminal Area Improvements project due to both lowering the revenue in FY23 based on potential construction disruptions as well as a new income source from the Corporate Hangars. Secondary drivers include space rental increases from Piedmont Propulsion, North State Aviation, Epes Transportation.

	FY 21-22	FY 22-23				
	Actual	Original	Estimate	Request	Recommend	Adopted
Airport Administration	448,793	1,790,307	1,726,349	2,235,106	2,324,527	-
Airport Maintenance	498,288	541,586	551,498	592,087	587,921	-
Airport Facilities	1,025,010	938,716	871,205	1,076,572	991,317	-
Total	<u>1,972,091</u>	3,270,609	3,149,052	<u>3,903,765</u>	<u>3,903,765</u>	

AIRPORT

	FY 21-22	FY 22-	-23	FY 23-24		
	Actual	Original	Estimate	Request	Recommend	Adopted
EXPENDITURES						
Personal Services						
Salaries & Wages	600,988	629,069	652,908	684,737	684,737	-
Other Employee Benefits	3,392	2,496	2,822	2,500	2,500	-
Employee Benefits Total Personal Services	189,173 793,553	210,216 841,781	226,292 882,022	244,655 931,892	244,655 931,892	<u>-</u>
Total Personal Services	793,333	041,701	882,022	931,892	931,892	_
Operating Expenditures						
Professional Fees	5,500	13,000	960	100	100	-
	, ,			•	or commissions, sto	rmwater plans
Maintenance Service	179,334	280,280	193,085	280,747	233,630	-
Dank					al, elevator maint.,	drain cleaning
Rent	15,123	9,190	4,990	9,130	9,130	-
Utility Services	679,248	eia ana iviaintena 591,665	nce snops: lighting 624,810	i, excavator, equi 623,440	pment to cut slope 619.916	s, water cooler -
Othicy Services					ed accounts at Airp	ort properties.
Construction Services	9,765	_	, -	-	, -	· ·
construction services	3,703		Со	sts budgeted for	fence repair and de	molition costs.
Other Purchased Services	85,754	116,178	105,185	119,761	119,761	-
	Insurance prem	iums, alarm moni		de, Quick Books, F	AR Part 139 compl	iance software
Training & Conference	5,429	11,600	11,535	22,600	11,600	-
	Tr	aining & travel for	r professional deve	lopment and ma	intenance of contin	uing education
General Supplies	81,370	58,200	46,950	65,750	60,150	-
_		•		-	ffice supplies, ID bo	adges, cleaners
Energy	11,257	12,000	10,340	12,360	12,360	-
Operating Supplies	31,324	naturai gas servici 42,420	e to Airport propei 31,495	_	e and diesel service 40,720	Jor equipment
Operating Supplies	•	•	,	45,000	,	s hird hangars
Other Operating Costs	Ballasts & bulbs, sno 1,104	34,637	nt tires for mowers 8,677	3,825	an ngriting, wriistie 3,825	s, bira bangers -
	·	,	•	•	dues in professiona	l organizations
Total Operating Exps.	1,105,208	1,169,170	1,038,027	1,182,713	1,111,192	-
Contingency	-	36,055	-	471,848	572,269	-
0 " 10 "	72.222		- 400		for future capital a	viation projects
Capital Outlay	73,329	-	5,400		67,000	improvements
Other Financing Uses	_	1,223,603	1,223,603	ına equipment re 1,221,412	placement, capital 1,221,412	improvements
Other rindhellig Oses		, ,			rvice on Limited Ol	nligation Ronds
		rransjersn	no capital neserve	e rana jor debe se	TVICE ON EMMICE OF	inguition bonus
TOTAL EXPENDITURES	1,972,090	3,270,609	3,149,052	3,903,765	3,903,765	_
TOTAL EXPENDITORES	1,372,030	3,270,003	3,149,032	3,903,703	3,903,703	
Cost-Sharing Expenses	-	-	-	-	_	-
coot onarma Expenses						
REVENUES	3,221,549	3,270,609	3,635,365	3,903,765	3,903,765	
				_		<u>-</u>
POSITIONS (FT/PT)	10/0	10/0	10/0	10/0	10/0	

ADMINISTRATION & SUPPORT SERVICE AREA



Operating Goals & Objectives:

To provide a sound basis for all budgeting, accounting and financial reporting, and to maintain County facilities, technology and staffing procedures. This will be accomplished by:

- a. Maintaining the County's Aaa/AAA bond ratings (Moody's Investors Service, Standard & poor's, Fitch Investors' Service).
- b. Maintaining a Fund Balance available for appropriation in the General Fund of at least 14% of the subsequent year's budget.
- c. Annually updating projections of revenues, expenditures and fund balances for the next five years and developing longer range projections as appropriate.
- d. Annually updating the Capital Improvement Plan, which includes anticipated capital projects and related debt service and operating costs for the subsequent five years.
- e. Limit (as preferred by Commissioners) the growth in the annual operating budget to an amount which can be accommodated by growth in the tax base as well as other local, state, and federal revenues, without a tax rate increase, whenever possible.
- f. Undertaking no major new programs, projects or expansion of services without substantial public support for both the services and the tax rate increase, if necessary, to support them.
- g. Maintaining aggressive safety and risk management programs to protect employees and minimize financial exposure to the County.
- h. Regularly and professionally maintaining grounds, buildings, and HVAC systems.
- i. Regularly and professionally maintaining computer systems and equipment.
- j. Effectively screening applications and advertising for and filling vacant County positions.
- k. Evidence the quality of our Comprehensive Annual Financial Report and our Annual Budget by receiving the GFOA Certificate for Excellence in Financial Reporting and the Distinguished Budget Presentation Award.
- I. Providing expertise for advice in legal matters and proceedings affecting the County.

BUDGET & MANAGEMENT

Department Mission: To provide management analyses, problem-solving assistance, and advice to County Commissioners, County Management, and operating departments in an effort to establish the optimal type and level of resources that the organization requires to fulfill its missions, goals, and objectives.

Goals:

- Work across the organization to develop and implement the annual operating and capital budget by providing accurate and timely information to make management and policy decisions at all levels of the organization.
- Continue to develop as a trusted and unbiased subject matter expert in service to departments, elected officials, and citizens to guide and influence the organization's effectiveness.
- Develop, guide, and monitor special management/financial studies across all departments to support policy and management decisions, improve efficiency and effectiveness, and ensure fiscal and management integrity.

Program Descriptions:

Budget & Management - provides required analyses, negotiations, and document production for the creation of the annual budget; management analyses and advice to County Management on various activities; problem solving assistance to operating departments and County Management; monitoring of budget and budgetary control; generation of monthly, mid-year and annual reports to the Manager and/or County Commissioners. Provide administrative support to the Juvenile Crime Prevention Council.

Current Initiatives:

- Prepare Continuation and Alternate Service Level budget documents for presentation to the Board of Commissioners ensuring compliance with Chapter 159A of the Local Government Budget and Fiscal Control Act by assigned deadlines.
- Complete management studies resulting from Board Directed Initiatives and other Manager Office requests by assigned deadlines.
- Analysts will review contracts within five days of contract being entered into Contract Control when reasonable and enter comments explaining reason for taking longer than five days to approve.
- Analysts will review NeoGov requisitions within five days of HR review and enter comments explaining the reason for not approving requisition within five days of applicable.
- Enhance performance measurement efforts throughout the County by incorporating measures identified in departmental strategic planning process into County Measures and develop dashboard concept to assist with data analytics, and complete operations reports on quarterly basis.

Performance Measures:

- Completion of Budget Documents by assigned deadlines.
- Submission for GFOA Distinguished Budget Presentation Award.
- Completion of studies in final format by assigned deadlines
- Contracts moved out of Budget Office, or having a comment noted explaining delay, within five days of being submitted to Budget.
- Positions approved or placed on hold with explanation within five days of being submitted to Budget.

Budget Highlights: The FY24 Adopted Budget reflects a \$96,809 or 15.2% increase over Current Year Original largely due to increases in Personal Services due to the salary increases as a result of the Lockton study, increases in benefits due to an increase in the retirement rate from 12.1% to 12.85% and an increase in health insurance. The other significant increases are in Online Services. There are decreases in Operating Costs, Other Contractual Services as well as Small Equipment.

BUDGET & MANAGEMENT

PROGRAM SUMMARY:						
	FY 21-22	FY 22	2-23		FY 23-24	
	Actual	Original	Estimate	Request	Recommend	Adopted
Budget & Management	510,195	636,520		643,787	643,787	
TOTAL	F40 40F	626 520		642 707	642.707	
TOTAL	<u>510,195</u>	636,520		<u>643,787</u>	<u>643,787</u>	
	FY 21-22	FY 22	2-23		FY 23-24	
	Actual	Original	Estimate	Request	Recommend	Adopted
EXPENDITURES						
Personal Services						
Salaries & Wages	356,373	402,126		407,765	407,765	-
Other Employee Benefits	750	1,850	-	1,850	1,850	-
Employee Benefits	136,548	171,344		183,642	183,642	
Total Personal Services	493,671	<i>575,</i> 320	-	593,257	<i>593,257</i>	-
Operating Expenditures						
Professional & Tech Services	-	750	-	750	750	-
					submit docume	ent to GFOA
Rent	160	400	100	400	400	-
Other Purchased Services	4,538	41,800	10,500	36,980	36,980	
					es and insuranc	e premiums
Training & Conference	9,155	10,500	5,000	10,500	10,500	-
Cananal Counting	4 205	F 7F0	250	2.750	2.750	
General Supplies	1,395	5,750	250	2,750	2,750	-
Other Operating Costs	1,275	2,000	250	1,000	1,000	_
other operating costs	1,273	2,000	230	=	laims, members	hins & dues
TOTAL EXPENDITURES	510,194	636,520	16,100	645,637	645,637	_
Cost-Sharing Expenses	32,311	31,330	16,882	31,959	31,959	
5 1 5 1 5 1 5 1 5 1 5 1 5 1 5 1 5 1 5 1	,	,3	2,222	/	, 3	
POSITIONS (FT/PT)	6/0	6/0	7/0	7/0	7/0	7/0

MANAGEMENT INFORMATION SYSTEMS

Department Mission: To further the goals of Forsyth County Government by providing a flexible information network that can deliver services securely, timely and within budget.

Goals:

- Develop strategies, work processes and relationships to ensure the integrity of data, the appropriate access to data, the security of data, and the efficient formatting and structure of systems that store and give access to data across all departments.
- Acquire, maintain, manage, and develop technology to ensure the security of internal and external users, operability of reliable systems, and functional operation of technology across all departments, and the successful integration of new technologies.
- Develop and maintain user capability that provides quality assurance, awareness of existing or new processes and technologies, and identification of opportunities for efficiencies.

Program Descriptions:

Administration – Manages and provides support to the divisions within the department to direct and guide the provision of the County's information network.

Client Relations - Oversees high-level departmental contact between MIS and other departments. This unit is responsible for establishing and maintaining a single point of contact for departments and providing training and education for IT related subject matter for Forsyth County employees.

Technology Services - Oversees technological infrastructure for County departments, including wired and wireless networks, high-end centralized computer platforms, endpoint computer platforms, phones, printers, copiers, video surveillance for departmental requirements, and IT security services. This unit also actively searches for future technologies to enhance IT service delivery and efficiency. Technology Services is organized into the following subdivisions: Integrations; Application Solutions; Infrastructure; Applied Technologies; Security; and Database Administration.

Current Initiatives:

- Implementation of an ERP system to replace the many different systems that currently support our Human Resources, Budget, Payroll and Finance functions.
- Maintain and continue implementation of the Laserfiche Imaging product.
- Migration strategy to the cloud and Chromebook in an effort to enhance security and availability.
- Continue training and support program that meets the needs of departments and effectively communicates this program to the user departments.
- Expand support for other Departments to include a more direct understanding of and assistance with all data processes, software solutions, and technology needs within each department.

Performance Measures:

1,951
Total Phones

2,059
Endpoints
Managed

230
Wireless
Access Points

619
Printers

Budget Highlights: The MIS Recommended Budget for Fiscal Year 2023-2024 is \$9,184,337, reflecting an increase of \$1,736,487 or 23.3% over the Current Year Original (CYO) budget. The primary driver for FY24 is the Operating Services category of accounts, specifically On-Line Services which makes up \$1,289,730 or 74.2% of the total increase and includes funds for management of the Oracle enterprise software contract, Duo as a three-year contract payment, Phase II of the Laserfiche implementation project, and a change in the data management backup process from an on -premise to a cloud-based, or backup as a service (BaaS) solution which will put the County in compliance with a technology audit finding.

MANAGEMENT INFORMATION SYSTEMS

PROGRAM SUMMARY						
<u></u>	FY 21-22	FY 22	-23		FY 23-24	
	Actual	Original	Estimate	Request	Recommend	Adopted
Administration	477,948	584,007	416,943	590,587	587,987	<u> </u>
Technology Solutions	5,376,551	6,418,936	5,861,547	7,238,511	7,123,671	-
Application Solutions	653,618	444,907	438,993	422,679	422,679	-
Cybersecurity	-	-	-	1,065,000	1,050,000	
TOTAL	6,508,117	7,447,850	6,717,483	9,316,777	9,184,337	
	FY 21-22	FY 22	-23		FY 23-24	
	Actual	Original	Estimate	Request	Recommend	Adopted
EXPENDITURES						
Personal Services	2 222 422	0.004.400	2 642 222	0.040.450	2 242 452	
Salaries & Wages	2,883,408	2,861,423	2,613,032	3,010,153	3,010,153	-
Other Employee Benefits	11,017	5,304	4,786	3,432	3,432	-
Employee Benefits	1,040,854	1,109,325	1,038,285	1,157,632	1,157,632	
Total Personal Services	3,935,279	3,976,052	3,656,103	4,171,217	4,171,217	-
Operating Evpanditures						
Operating Expenditures Maintenance Service	252,127	469,331	272,120	434,100	434,100	_
Manitenance Service	· ·		•	•	security, infrastru	ıcture
Rent	119,193	122,492	114,370	115,800	115,800	-
Kerre	115,155	122,432			er lease, bottled v	vater service
Construction Services	4,200	10,000	8,670	20,000	10,000	-
construction services	1,200	10,000	3,373		l wiring infrastruc	ture projects
Communications	633,312	648,290	626,570	686,500	664,000	-
	, .	,	•	-	e and telecommu	nication lines
Other Purchased Services	1,050,980	1,497,785	1,411,720	2,970,610	2,940,010	-
		Software li	censes, docume	ent manageme	nt, baseline secur	ity risk audit
Insurance Premiums	19,231	23,000	19,750	25,300	25,300	-
					Insurar	ice premiums
Training & Conference	9,772	20,000	10,640	25,250	23,650	-
		Training, pi	rofessional deve	elopment, conf	erences, personal	mileage
General Supplies	462,184	487,800	478,115	571,100	507,860	-
			-		all equipment, rep	oair supplies
Operating Supplies	11,839	88,500	15,925	171,500	167,000	-
			-		er supplies, compu	ıter supplies
Other Operating Costs	10,000	13,600	13,000	10,400	10,400	-
Tatal Output in Sun					books & subscrip	tions, claims
Total Operating Exps.	2,572,838	3,380,798	2,970,880	5,030,560	4,898,120	-
Capital Outlay	_	91,000	90,500	115,000	115,000	_
Capital Gatlay		=			ment for County (denartments
		30) (1141.0) 3	erver repraceme	ins and equip	ment jor county c	acparenter to
TOTAL EXPENDITURES	6.508.117	7.447.850	6.717.483	9.316.777	9.184.337	<u> </u>
Cost-Sharing Expenses	-	-	-	-	-	-
Contra-Expenses	-	-	-	-	-	-
<u>REVENUES</u>	55,477			-		<u>-</u>
POSITIONS (FT/PT)	39/0	37/0	37/0	37/0	37/0	37/0

FINANCE

Department Mission: To provide strong fiscal stewardship in accordance with laws and standards, and efficient and effective financial support services through sound, innovative policies and practices, education, and exceptional customer service for the benefit of the County and its citizens.

Goals:

- Replace legacy accounting and related financial systems with fully integrated accounting, purchasing, payroll, budgeting, and HR system.
- Update procurement (non-federal), P-Card, and travel policies.
- Improve effectiveness and efficiency of financial business processes.
- Improve workload demands of risk management staff
- Improve cross-training and development of existing staff to provide broader position redundancy.

Program Descriptions:

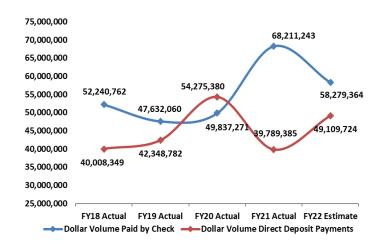
Finance - provides general accounting, payroll, disbursing, cash forecasting, investing, debt management and bond issuance, budgetary control, grant accounting and compliance, record retention, financial systems analysis, and fixed asset accounting services; quarterly, mid-year, and annual reports to the Manager and/or Board of County Commissioners and the public; financial advice to the Manager and/or Board of Commissioners and to County departments/agencies. Finance also provides County Management with appraisals, analyses, recommendations and pertinent comments concerning periodic and ongoing

reviews of various County activities through Internal Audit which is included in Finance. Finance provides risk management services which identify and control the risk of accidental loss to which the County and participating local agencies are exposed and arranges appropriate funding mechanisms for covered losses. Finance also provides financial and risk management services to the Forsyth County Tourism Development Authority.

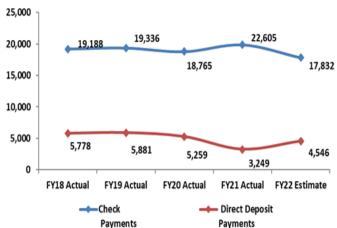
Current Initiatives:

- Design, configure, test and implement new accounting system and related financial system modules (accounts payable, accounts receivable, purchasing, payroll, investment, debt, and fixed asset management).
- Guided by industry best practices and management directives, review and revise all financial policies (procurement, P-card, and travel.
- Guided by industry best practices and new system capabilities, develop administrative procedure guidance for all financial policies and business processes.
- Analyze workload demands and appropriate staffing levels required for risk management services provided to County departments and outside entities.
- Develop written procedure requirements for each department position. Include in "expected employee outcomes," for position. Identify and conduct regular cross training among designated positions.

Key Performance Measures:



Disbursements by Amount



Disbursements by Type

FINANCE

Budget Highlights: The recommended FY24 budget reflects a decrease in expenditures of \$138,407 or -3.9% and a decrease in revenues of \$22,000 or -7.8%, compared to CYO. In Personal Services, there is a decrease of \$111,573 due to the transition of 3 positions from Finance to Human Resources. The Department has significant increases in several expenditure lines. There is a \$50,000 increase in Audit Fees. There is a \$625,000 decrease in Capital Assets due to the transition of the expenses of the new ERP system to MIS as well as a \$80,500 decrease in Purchased Services due to the transition of contractual services for Risk Management to Human Resources. The \$27,000 decrease in revenue is due to the loss of fees received from FTCC.

	FY 21-22	FY 22-23				
	Actual	Original	Estimate	Request	Recommend	Adopted
Finance	3012900`	3,592,737	1,434,019	3,360,220	2,507,220	-
TOTAL	_	3.592.737	1.434.019	3.360.220	2.507.220	_

	FY 21-22	FY 22	-23		FY 23-24	
	Actual	Original	Estimate	Request	Recommend	Adopted
<u>EXPENDITURES</u>						
Personal Services						
Salaries & Wages	1,478,091	1,493,044		1,334,962	1,334,962	-
Other Employee Benefits	3,871	-	-	340	340	-
					Cell pho	one stipends
Employee Benefits	512,247	576,259		517,068	517,068	
Total Personal Services	1,994,209	2,069,303	-	1,852,370	1,852,370	-
Operating Expenditures						
Professional Fees	77,640	293,334	323,926	348,500	348,500	-
	Incl		ance costs, ac	•	arbitrage rebate/	tax services
Maintenance Service	-	1,000	-	1,000	1,000	-
Rent	62	100	42	100	100	-
Other Purchased Services	423,273	930,563	488,987 	513,000	513,000	
					rice, and insuranc	e premiums
Training & Conference	6,905	38,000	29,549	44,000	44,000	-
Company Compaling	12.620		-	_	r specialized train	ing for staff
General Supplies	13,638	16,500	15,261	16,500	16,500	-
Operating Supplies	2 742	3,500	1,278	25, books & su 3,500	bscriptions, smal 3,500	i equipment
Operating Supplies	2,742	•		•	management saf	fatu trainina
Other Operating Costs	4,073	8,000	5,795	6,000	6,000	ety training
Other Operating Costs	4,073	8,000	3,733	,	claims, members	hins & dues
Total Operating Exps.	528,333	1,290,997	864,838	932,600	932,600	-
Total Operating Exps.	320,333	1,230,337	004,030	332,000	332,000	
Capital Outlay	498,526	650,000	650,401	650,000	25,000	
,	,	555,555	353,152	550,550		
TOTAL EXPENDITURES	3.021.068	4.010.300	1.515.239	3.434.970	2.809.970	<u></u>
						
<u>REVENUES</u>	243,305	280,500	335,994	262,500	262,500	<u> </u>
POSITIONS (FT/PT)	23/0	23/0	24/0	21/0	21/0	-

GENERAL SERVICES

Department Mission: To provide quality management of the County's facilities, fleet and property assets in order to support and meet the needs of our customers in a manner consistent with the goals of Forsyth County.

Goals:

- Provide outstanding service to departments with anticipated needs to the extent possible, timely response, perform work professionally and comprehensively, and communicate effectively.
- Develop and maintain a safety and security program that identifies and catalogs all safety regulations and reporting requirements, ensures compliance, identifies critical facility components that present unexpected and subtle risks, provides ongoing training to departmental personnel and other County staff to manage and avoid risks, and communicates to divisions the elements of the program and their responsibility.
- Implement and maintain a capital maintenance program that identifies and prioritizes needs across all departments and facilities, establishes realistic estimates for project costs and schedules, communicates how and why projects rate where they are on the priority list, and relies on strategic delivery methods that provide the most effective, efficient end-result.
- Provide design and construction services to user departments based on applicable standards, best practices, and fiscal responsibility and deliver facilities that are cost-effective, energy efficient, affordable to maintain, and comply with current codes.
- Implement and maintain a comprehensive vehicle replacement program that identifies and prioritizes replacement needs across all departments, communicates how and why vehicles rank where they do on the replacement list, and ensures purchasing procedures adhere to the Forsyth County procurement policy.

Program Descriptions:

Construction Management - oversees the County capital projects program including the planning, design and construction of new and renovated County facilities.

Facilities Operations – maintains County facilities including buildings, utilities, HVAC, plumbing, and electrical systems.

Facilities Services - provides custodial services for all County facilities.

Automotive Services - maintains the County's fleet, inventory, motor pool locations and fueling sites.

Grounds Maintenance - provides mowing, landscaping, hardscape construction, and exterior building maintenance for all county facilities and parks locations.

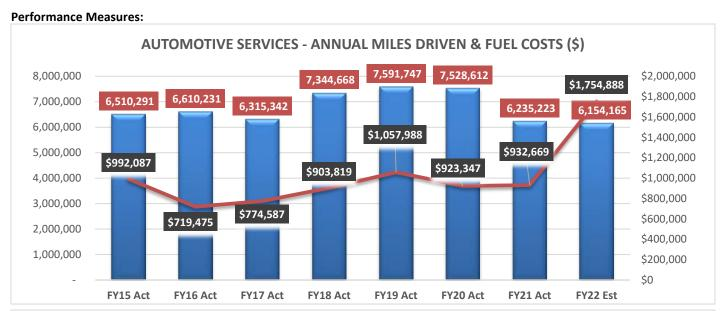
Property Management - manages real estate and personal property matters for the County including acquisition & disposition, leasing, space planning, parking, access, and recycling services. Oversees the mailroom and print shop services, and provides event setup/breakdown support.

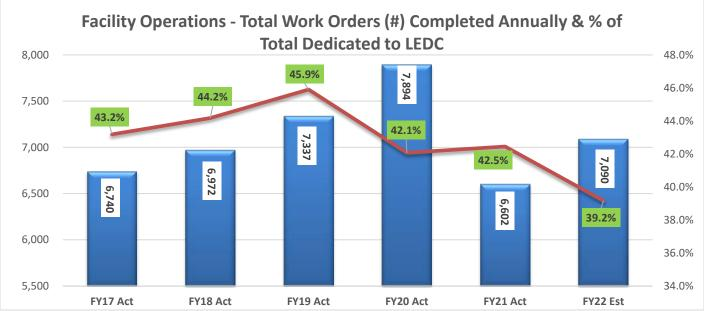
Administration - provides support to the divisions within the department as well as oversight of contracted security services for the County.

Current Initiatives:

- Maintain a high level of cleanliness at all facilities.
- Implement annual safety training program for the department, including departmental & divisionspecific training.
- Conduct regular facility & worksite safety inspections.
- Implement Active Shooter Hostile Event Response (ASHER) training.
- Oversee development and implementation of Capital Renewal and Improvement (CIP) projects.
- Continue construction of the Kaleideum and new courthouse facilities.
- Complete design and begin construction of the Airport Terminal Renovation and Tanglewood Clubhouse projects.
- Commence design and begin construction of Public Safety Center reorganization project.
- Complete Design/Build for Airport Corporate Hangars & Quonset Hut Renovation Projects.
- Complete construction of the Idols Rd. Lift Station access road.
- Complete design & begin construction of the Multi-Use Ag Event Center.
- Establish vehicle replacement priorities and recommendations, and green fleet opportunities and initiatives.

GENERAL SERVICES





Budget Highlights: The General Services Recommended budget for FY24 is \$17,678,436, reflecting an increase of \$1,027,336, or 6.2% in expenditures over the Current Year Original (CYO) budget. FY24 Recommended revenues are \$1,158,400, reflecting a decrease of \$126,701 or 9.9% from the CYO budget. The budget-to-budget impact on the net County dollar is an increase of \$1,154,038 or +7.5%.

There are several drivers in the FY24 Recommended budget, with the primary driver being Personal Services with a \$604,752 increase, reflecting the mid-year implementation of the Lockton classification study, as well as annualized salary and benefit increases. The cost impact of the new Courthouse is another FY24 driver - specifically in Utility Services and Maintenance (Janitorial) Services - due to both an additional 43,000 sf² of floor space at the new Courthouse, as well as providing reduced-level services to the Hall of Justice building which will be mothballed once vacant. One offset to the new Courthouse impact will be realized in Rent accounts, due to offsite juror parking relocating completely to the Forsyth County Municipal Parking Deck after Q1 of FY24. Finally, Oil & Gasoline reflects a budget-to-budget increase of \$213,000 or 11.9%, based on a combination of consumption and pricing forecasts.

GENERAL SERVICES

PROGRAM SUMMARY						
	FY 21-22	FY 22	2-23		FY 23-24	
	Actual	Original	Estimate	Request	Recommend	Adopted
Administration	2,005,624	2,562,182	2,323,249	2,633,485	2,628,509	-
Automotive Services	3,783,760	3,623,150	3,618,504	3,819,003	3,819,003	-
Facility Services	2,242,794	2,500,533	2,518,766	3,167,578	3,164,078	-
Construction Management	239,667	343,287	352,380	435,786	435,786	_
Facilities Operations	1,804,822	2,453,769	2,295,209	2,037,882	2,037,382	_
Grounds Maintenance	1,019,696	1,262,792	1,127,626	1,313,043	1,307,543	_
Facility Expenses	2,193,677	2,262,522	1,986,373	2,963,583	2,963,583	_
Support Services	1,479,114	1,642,864	1,523,767	1,332,552	1,322,552	_
TOTAL	14,769,154	16,651,099	15,745,874	17,702,912	17,678,436	
	FY 21-22	FY 22		_	FY 23-24	
EXPENDITURES	Actual	Original	Estimate	Request	Recommend	Adopted
Personal Services						
Salaries & Wages	4,053,941	4,944,910	4,546,176	5,335,200	5,335,200	-
Other Employee Benefits	14,174	6,372	5,021	625	625	-
Employee Benefits	1,789,616	2,369,859	2,235,324	2,590,068	2,590,068	-
Board Compensation	900	-	-	-	-	-
Total Personal Services	5,858,631	7,321,141	6,786,521	7,925,893	7,925,893	-
Operating Expenditures						
Professional Fees	1,175,383	1,449,613	1,402,165	1,486,353	1,486,353	-
			ecurity services fo	•		gineering fees
Maintenance Service	1,568,777	1,579,962	1,540,984	1,746,787	1,745,787	-
				_	nd mechanical sys	stems projects
Rent	285,260	297,810	287,899	179,711	179,711	-
	Includes Paro	le, Probation &	Community Servic	ce lease; juror po		ender's Office
Utility Services	1,080,592	1,322,553	1,129,650	1,542,546	1,542,546	-
					counts to multi-te	nant facilities
Other Purchased Services	973,090	995,517	898,250	1,047,704	1,043,704	-
	Insura	ance premiums, t	elephones, alarm	-monitoring, so	ftware licenses, o	n-line services
Travel	11,846	19,463	13,110	13,930	13,930	-
	Emergency callback	compensation, c	certification & lice		nce, professional	development
General Supplies	780,508	823,895	813,724	810,401	806,425	-
	Janito	rial and building	repair supplies; (uniforms, posta	ge, small equipm	ent purchases
Energy	1,985,644	1,791,000	1,987,250	2,004,000	2,004,000	-
	Electric, natur	al gas, and fuel o	oil for multi-tenar	nt facilities; unle	aded & diesel for	fueling tanks
Operating Supplies	851,280	878,410	803,813	882,478	866,978	-
			Tires &	automotive sup	plies, protective g	gear, software
Other Operating Costs	16,789	103,035	15,653	16,109	16,109	-
			Claims, member	ships & dues, p	ermit fees, audioi	metric services
Total Operating Exps.	8,729,169	9,261,258	8,892,498	9,730,019	9,705,543	-
Constant Continue	404.254	60.700	66.055	47.000	47.000	
Capital Outlay	181,351	68,700	66,855	47,000	47,000	-
TOTAL EXPENDITURES	14,769,151	16,651,099	15.745.874	17,702,912	17.678.436	_
Cost-Sharing Expenses	-	_	_	_	_	-
REVENUES	1,057,559	1,285,101	1,194,216	1,158,400	1,158,400	_
	<u> </u>	_,=00,404				
POSITIONS (FT/PT)	116/1	116/1	116/1	116/1	116/1	
, , ,	, -	·, -	, -	, -	, -	



HUMAN RESOURCES

Department Mission: Human Resources provides quality, professional services to attract, develop, motivate and retain a diverse workforce. As a strategic partner, HR provides comprehensive human resources services along with guidance in the development, implementation and equitable administration of policies and procedures, thus fostering a positive work environment. Values of continuous improvement, teamwork and achieving results are woven into every aspect of human resources management.

Goals:

- Develop and implement a comprehensive approach to workforce recruitment, hiring, retention and planning; resulting in a diverse, effective workforce to meet the present and future needs of Forsyth County.
- Improve supervisory and performance management practices across the County in the following key areas: Human Resource policies and procedures, employee professional development, coaching, feedback, and conflict resolution.
- Be a trusted agent across all departments by providing high quality consultative and advisory services to ensure full compliance with the myriad of State & Federal regulations affecting all aspects of employment activities.
- Actively encourage healthy behaviors among County employees, dependents, and retirees.

Program Descriptions:

Personnel Management - focuses on providing key support and resources for all departments by facilitating recruitment,

vetting and managing compensation and classification, benefits, and facilitating employee relations for Forsyth County government departments. The Human Resources Department supports all departments and acts as a resource to the County Manager and executive staff in managing the most important resources of the County: the employees.

In-Service Training - supports all County employees and departments by providing training opportunities, encouraging training and development participation, developing courses to meet training and development needs and coordinating with external vendors to meet unique training needs.

Risk Management – identify and control the risk of accidental loss to which the County and participating local agencies are exposed and arrange appropriate funding mechanisms for covered losses.

Current Initiatives:

- Work towards implementation of a new Human Resource Information System with self-service modules.
- Implement a Workforce Planning Strategy to ensure the County has a workforce plan.
- Expand outreach activities to reach diverse candidate pools that meet particular job needs and ensure compliance with the County's Equal Employment Opportunity Plan.
- Continue to provide comprehensive supervisory and management training across the County. Increased programming for non-supervisory staff.
- Continue to develop programming designed to increase employee awareness of healthy practices and move them from contemplation to action.

Turnover % by Service Area	FY19	FY20	FY21	FY22	FY23 Est
Administration & Support	7.4%	8.9%	14.4%	13.3%	15.0%
Community & Economic Development	0.0%	0.0%	42.9%	11.8%	5.6%
Cultural & Recreation	7.6%	14.5%	20.7%	22.2%	14.9%
Environmental Management	13.6%	4.6%	4.4%	13.0%	13.6%
General Government	6.3%	10.4%	14.9%	31.5%	17.6%
Health	18.4%	15.1%	22.5%	25.6%	20.6%
Public Safety	11.3%	13.2%	14.9%	27.4%	22.1%
Social Services	11.5%	16.3%	14.2%	25.6%	29.2%
Total Turnover	<u>11.2%</u>	<u>13.7%</u>	<u>16.1%</u>	<u>24.5%</u>	<u>21.6%</u>

Budget Highlights: The FY24 Recommended Budget for Human Resources is a \$587,142, or 35.6%, net County dollar increase over CYO. This increase is driven primarily by the addition of Risk Management services in the department in FY24. Risk management adds three positions and increased operating costs for a total increase of \$400,995 to the Human Resources Budget. Personal Services is also increasing due to salary and benefit increases for existing employees. Human Resources is requesting one ASL for FY24, for a strategic, county-wide retention and recruitment plan.

HUMAN RESOURCES

PROGRAM SUMMARY						
	FY21-22	FY22	-23		FY23-24	
	Actual	Original	Estimate	Request	Recommend	Adopted
Human Resources	1,477,401	1,654,525	1,326,149	2,252,067	2,241,667	-
TOTAL	<u>1,477,401</u>	1,654,525	1,326,149	2,252,067	2,241,667	
	FY21-22	FY22	-23		FY23-24	
	Actual	Original	Estimate	Request	Recommend	Adopted
<u>EXPENDITURES</u>						
Personal Services						
Salaries & Wages	768,942	881,965	964,670	1,256,762	1,256,762	-
Employee Benefits	283,271	332,863	360,479	450,060	450,060	_
Total Personal Services	1,052,213	1,214,828	1,325,149	1,706,822	1,706,822	-
Operating Expenditures						
Professional Fees	32,675	35,000	35,000	35,000	35,000	_
	45.4	222	-	•	Employee Assista	nce Program
Rent	454	900	900	1,300	1,300	-
Other Purchased Services	357,297	326,463	360,262	419,348	419,348	-
Criminal & c	drivers license ch	ecks, COBRA &	Flex Program	Admin., Neo Go	v contracts, Comp	/Class Study
Training & Conference	132	14,750	14,750	13,750	13,750	-
General Supplies	4,660	9,750	9,550	12,250	11,850	_
			Office sup	plies, small equ	ipment, books & s	subscriptions
Operating Supplies	17,223	28,300	28,300	29,000	29,000	-
Other Operating Costs	12,748	24,534	24,534	34,597	24,597	_
		7	uition reimbur	sement, membe	ership & dues, insu	rance claims
Total Operating Exps.	425,189	439,697	473,296	545,245	534,845	-
Equipment	-	-	-	-	-	-
TOTAL EXPENDITURES	1,477,402	1,654,525	1,798,445	2,252,067	2,241,667	
Cost-Sharing Expenses						-
REVENUES	3,293	6,400	6,400	6,400	6,400	-
POSITIONS (FT/PT)	12/0	12/4	12/4	15/5	15/5	

PURCHASING

Department Mission: To provide centralized procurement services for the City of Winston-Salem, the County of Forsyth, the City/County Utilities Commission, and the Winston-Salem Transit Authority.

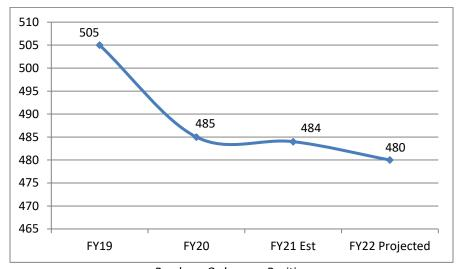
Program Descriptions:

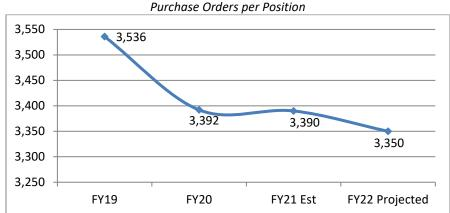
Purchasing - procures equipment and supplies for the City & County; prepares formal construction contract bids as

required by law; prepares informal construction and equipment contracts; holds pre-bid conferences.

Winston-Salem/Forsyth County Purchasing is a joint City/County agency administered by the City of Winston-Salem. For more information, please visit: http://www.cityofws.org/departments/finance/purchasing

Key Performance Measures:





Total Number of Purchase Orders and Contracts Written

PROGRAM SUMMARY

	FY 21-22	FY 22-23		FY 23-24		
_	Actual	Original	Estimate	Request	Recommend	Adopted
Purchasing	105,375	152,040	152,040	150,980	150,980	-
County Share	105,375	152,040	152,040	150,980	150,980	

^{*}The expenses of the City/County Purchasing Department, excluding any services provided exclusively for the City or County are apportioned to the City and County by computing an average of: a) Percentage of purchase order line item activity by each jurisdiction; b) The percentage of total dollar volume of purchase orders by each jurisdiction; c) The percentage of administrative time that this department dedicates to each jurisdiction. The percentages are based on the actual percentage breakdown for the most recent audited year.



MAPFORSYTH

Department Mission: To effectively use innovative technology to serve the citizens and municipalities of Forsyth County by providing comprehensive, reliable GIS and addressing products, data and services.

Goals:

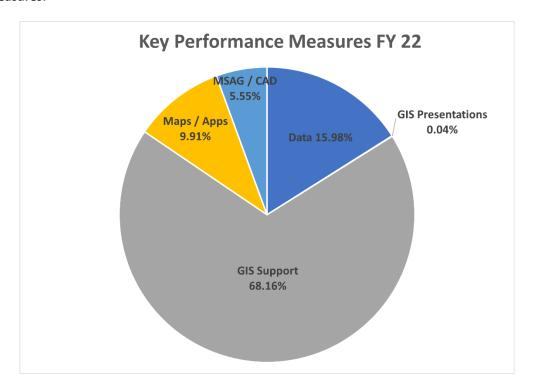
- Support all municipalities, County and non-profit organizations by sharing access and maintaining a Centralized GIS Data Repository and a Master Address Repository (MAR)
- Assist all municipalities, County and non-profit organizations make data driven decisions using geospatial data and solutions
- Continue the analysis and organization of data to improve the quality of decision-making.

Program Description: MapForsyth is an enterprise GIS and Addressing office, designed to support departments and municipalities that use GIS Addressing information, while supporting and training others who do not have GIS staff. Projects include providing Maps, GIS Support, Data, GIS Presentations, GIS Trainings, and Addressing.

Current Initiatives:

- Master Address Repository (MAR) Integration with other databases (Ongoing)
- Open Sources GIS Project (Ongoing)
- Mobile Home Parks Addressing Project (Ongoing)
- GIS Outreach (Ongoing)

Performance Measures:



Budget Highlights: The FY24 Recommended Budget for MapForsyth represents an overall \$214,146 increase in net County dollars over the FY23 Adopted Budget. FY24 Expenditures are increasing by \$241,384 over FY23 expenditures, and projected Revenues are increasing \$27,238 over FY23 revenues. The significant driver of the expenditures increases results from an increase in Software Licensing and Other Contractual Services, specifically the ArcGIS software previously budgeted in Tax Administration.

PROGRAM SUMMARY						
	FY 21-22	FY 22	2-23		FY 23-24	
	Actual	Original	Estimate	Request	Recommend	Adopted
GIS	540,798	803,576	770,333	1,037,589	1,037,589	-
Addressing	162,392	175,363	176,336	182,734	182,734	-
TOTAL	703,190	978,939	946,669	1,220,323	1,220,323	
	FY 21-22	FY 22	2-23		FY 23-24	
	Actual	Original	Estimate	Request	Recommend	Adopted
<u>EXPENDITURES</u>						
Personal Services						
Salaries & Wages	503,868	686,717	674,076	696,759	696,759	-
Employee Benefits	174,958	255,122	255,241	249,580	249,580	
Total Personal Services	678,826	941,839	929,317	946,339	946,339	-
Operating Expenditures						
Rent	194	180	194	180	180	-
Other Purchased Services	16,480	16,800	17,138	254,684	254,684	-
	Software Licensin	_	nance, Other (ce Premiums
Training & Conference	4,325	10,800	-	10,800	10,800	-
Materials & Supplies	1,285	5,210	-	5,210	5,210	-
		lies, Small Equ	iipment, Books	•	ons, Other Gene	eral Supplies
Other Operating Costs	2,080	4,110	20	3,110	3,110	-
				Insurance (Claims, Member	rship & Dues
Total Operating Exps.	24,364	37,100	17,352	273,984	273,984	-
TOTAL EXPENDITURES	<u>703,190</u>	<u>978,939</u>	<u>946,669</u>	<u>1,220,323</u>	<u>1,220,323</u>	
Cost-Sharing Expenses	-	-	-	-	-	-
DEL/ENULES	470.000	225.451		252 255	252.255	
<u>REVENUES</u>	<u>172,086</u>	<u>236,131</u>	,======================================	<u>263,369</u>	<u>263,369</u>	
POSITIONS (FT/PT)	7/0	9/0	9/0	9/0	9/0	-

ATTORNEY

Department Mission: To protect and preserve the interests of Forsyth County Government through the initiation and defense of legal proceedings and the successful conclusion of these proceedings and to provide accurate legal advice upon which decisions can be made by the Board and County departments.

Goals:

- Provide prompt, accurate, comprehensive legal advice and assistance.
- Engage departments and work cooperatively to draft and revise legal documents, research legal issues, litigate cases, advise officials on legal implications, and study County policies, procedures, and actions to assure compliance with the law.
- Continuously improve the efficient, effective delivery of legal services.
- Represent the Board of County Commissioners capably and preserve the Board's authority.

Current Initiatives:

 Provide timely, accurate review of contracts; encourage other departments to be more responsive in entering and processing contracts;

- assist in design and implementation of Contracts' portion ERP (Ongoing).
- Represent County with regard to 2021 Revaluation and Property Tax Commission Appeals.
- Facilitate Board's Legislative Agenda (Ongoing).
- Represent the County by handling claims and litigation in-house where possible; oversee and train staff to handle more complex matters inhouse. (Ongoing)

Program Descriptions:

Attorney — Represents County to protect its interests through the initiation, defense, and conclusion of legal proceedings including lawsuits, administrative proceedings, and claims; provides advice to Board of Commissioners, County departments and agencies on legal matters; prepares & reviews documents such as contracts, ordinances, resolutions, legislation, and notices.

Attorney – Social Services – Provides legal services to the Department of Social Services for child welfare and child support cases.

Budget Highlights: The FY24 County Attorney Recommended Budget reflects an increase of \$167,917, or 8.60% over CYO. 98.24% of this increase is due to Personal Services increases related to the Lockton Study salary increase, as well as other smaller increases in Operating Costs including Ordinance Codification and Books & Subscriptions.

PROGRAM SUMMARY

	FY 21-22	FY 22-23				
	Actual	Original	Estimate	Request	Recommend	Adopted
Attorney	733,509	809,282	803,135	928,466	928,466	-
Attorney - Social Services	1,042,712	1,143,509	1,127,695	1,192,942	1,192,242	-
Total	1,776,221	1,952,791	1,930,830	2,121,408	2,120,708	-

ATTORNEY

	FY 21-22	FY 22	-23		FY 23-24		
	Actual	Original	Estimate	Request	Recommend	Adopted	
EXPENDITURES							
Personal Services							
Salaries & Wages	1,324,172	1,410,796	1,418,417	1,525,523	1,525,523	-	
Other Employee Benefits	2,813	-	275	275	275	-	
Employee Benefits	417,585	474,935	476,914	524,890	524,890	-	
Total Personal Services	1,744,570	1,885,731	1,895,606	2,050,688	2,050,688	-	
Operating Expenditures							
Professional Fees	-	3,500	-	3,500	3,500	-	
						Legal fees	
Maintenance Service	-	60	-	60	60	-	
						oment repair	
Other Purchased Services	13,665	15,600	11,390	18,360	17,660	-	
			•	•	eferences and m	nusic licenses	
Travel and Training	8,534	20,800	15,527	22,800	22,800	-	
					mileage and red	quired travel	
Materials and Supplies	5,022	15,600	4,047	•	15,700	-	
			Office supplies	s, books & sub	oscriptions, sma	ll equipment	
Other Operating Costs	4,429	11,500	4,260	10,300	10,300	-	
						& premiums	
Total Operating Exps.	31,650	<i>67,060</i>	35,224	70,720	70,020	-	
Total Expenditures	<u>1,776,220</u>	<u>1,952,791</u>	<u>1,930,830</u>	<u>2,121,408</u>	<u>2,120,708</u>		
POSITIONS (FT/PT)	15/0	15/0	15/0	15/0	15/0	_	
Materials and Supplies Other Operating Costs Total Operating Exps. Total Expenditures POSITIONS (FT/PT)	•	Memberships &	Office supplies 4,260 & dues, legal &	15,700 s, books & sub 10,300 court costs, in	15,700 pscriptions, sma 10,300 psurance claims 70,020 2,120,708	- Il equipment -	

COUNTY COMMISSIONERS & MANAGER

Department Mission: To provide legislative and policy leadership for County Government. To supervise and direct the administration of all County departments, boards, commissions and agencies under the general control of the Board of County Commissioners.

Goals:

- To ensure all systems are managed effectively.
- To maintain a culture of cooperation and service to the community.
- To be a great employer through competitive compensation, benefits and career development opportunities.
- To provide accurate and accessible information on issues and initiatives in a timely manner.

Program Descriptions: *County Commissioners* set policies and adopt ordinances that impact the direction of Forsyth County.

County Manager - Forsyth County operates under a Commissioner-Manager form of government. The Manager is tasked with translating and implementing the policies and programs established by the Board of Commissioners. The Manager is also the Chief Administrator of County government, is responsible to the Board of Commissioners for

administering the departments of County government under the Board's general control, and serves as liaison officer to the public and groups within the County and between the County, State, and Federal agencies. The Manager is also responsible for coordinating, supervising, and recommending alternative solutions to problems and issues.

Clerk to the Board - The Clerk to the Board responds to informational requests and administrative needs of the Board and Manager. The Clerk also maintains the minutes of the Commissioners' meetings.

Internal Audit – Internal Audit provides County Management with appraisals, analyses, recommendations and pertinent comments concerning periodic and ongoing reviews of various County activities.

Initiatives:

- Completion of Board Directed Initiatives as outlined in Budget Ordinance.
- Completion of Management Work Plan as directed by Board of Commissioners.

Budget Highlights: The Board of County Commissioners and Manager's Office FY24 Recommended Budget reflects a net County dollar decrease of \$151,589, or 7.98% below CYO. This is mainly due to the Personal Services budget decreasing by \$124,809, or 7.77%, because of the removal of Communications from the department. There are also decreases in Purchased Services, Materials and Supplies, and Other Operating Costs.

PROGRAM SUMMARY

TOTAL	1,453,462	1,899,372	1,623,062	1,765,942	1,747,783		
Internal Audit	-	191,846	131,700	140,583	140,583	-	
Commissioners & Manager	1,453,462	1,707,526	1,491,362	1,625,359	1,607,200	-	-
	Actual	Original	Estimate	Request	Recommend	Adopted	_
	FY21-22	FY22	2-23		FY23-24		

COUNTY COMMISSIONERS & MANAGER

	FY21-22	FY22	23		FY23-24	
	Actual	Original	Estimate	Request	Recommend	Adopted
EXPENDITURES - Total Depar	<u>tment</u>					
Personal Services						
Salaries & Wages	934,631	1,220,483	1,117,214	1,084,163	1,084,163	-
Other Employee Benefits	3,242	2,200	1,992	2,200	2,200	-
Employee Benefits	261,843	382,789	293,147	392,500	392,500	-
Special Payments	1,494	-	-	1,800	1,800	-
Total Personal Services	1,201,210	1,605,472	1,412,353	1,480,663	1,480,663	-
Operating Expenditures						
Rent	-	2,300	-	2,300	2,300	-
Other Purchased Services	177,391	150,355	113,204	151,370	135,170	-
	Advertisin	g, videotape l	briefings & me	etings, laser	fiche, employe	e luncheon
Training & Conference	53,450	68,200	63,105	70,159	68,200	-
Materials and Supplies	17,112	62,850	27,850	51,350	51,350	-
		Off	ice supplies, b	ooks & subs	criptions, small	equipment
Other Operating Costs	4,298	10,195	6,550	10,100	10,100	-
			Insurance	claims and	professional m	emberships
Total Operating Exps.	252,251	293,900	210,709	285,279	267,120	-
Contingency	-	-	-	-	-	-
Capital Outlay	-	-	-	-	-	-
TOTAL EXPENDITURES	<u>1,453,461</u>	1,899,372	1,623,062	1,765,942	1,747,783	
Cost-Sharing Expenses	-	-	-	-	-	-
POSITIONS (FT/PT)	6/2	11/2	11/2	8/2	2 8/2	

COMMUNICATIONS

Mission: To coordinate a comprehensive effort to inform the public about Forsyth County services and activities through various media outlets. The Communications Department also works to inform over 2100 Forsyth County Employees of necessary internal notices and information.

Program Descriptions:

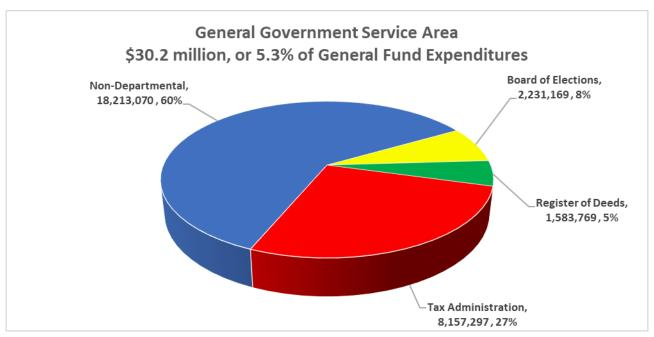
Communications- assist with the writing, publication, and production of all communication products including printed materials, photos/videos, website, and social media postings, for the Forsyth County Commissioners, County Management, and County Departments.

The Communications Department was created through the FY23 Budget process in June 2022. In FY24, the department includes one Public Information Officer, one communications specialist, one video specialist, and two IT Web developers.

Communications will manage the County Connections video series and will assist the Budget and Management Office with the implementation of the FY24 Forsyth County Community Survey.

Budget Highlights: The FY24 Recommended Budget for Communications is a net county dollar increase of \$108,085, or 21.3%, over the current year amended budget. FY24 will be the first full year of the Communications Department, but it was fully staffed and funded mid-year in FY23. The increase over the current year's amended budget is due to the Forsyth County Community Survey being added to this department budget. FY24 will represent the second year of the community-wide satisfaction survey for the County, with the first survey being completed in Fiscal Year 2022. Personal Services is also increasing in Communications in FY24 due to salary and benefit increases.

	FY 21-22	FY 22	2-23	FY 23-24		
_	Actual	Amended	Estimate	Request	Recommend	Adopted
<u>EXPENDITURES</u>						
Personal Services						
Salaries and Wages	-	305,403	128,433	331,739	331,739	-
Employee Benefits	-	110,122	3,680	137,671	137,671	-
Total Personal Services	-	415,525	132,113	469,410	469,410	-
Operating Expenditures						
Purchased Property Services	-	-	-			-
Other Purchased Services	-	41,103	31,000	131,400	131,400	-
				Adv	ertising, Comm	unity Survey
Training & Conference	-	-	-	-	-	-
Materials & Supplies	-	48,297	39,897	13,000	13,000	-
					Camero	a Equipment
Other Operating Costs	-	2,800	500	2,000	2,000	-
Total Operating Exps.	-	92,200	71,397	146,400	146,400	-
TOTAL EXPENDITURES		<u>507,725</u>	203,510	615,810	<u>615,810</u>	
REVENUES		-				
Positions	-	5/0	5/0	5/0	5/0	



Operating Goals & Objectives:

To provide certain services and functions which are the responsibilities of all county governments, and other services, which the Board of Commissioners has determined to be necessary and appropriate. This will be accomplished by:

- a. Administering fair and impartial elections and maintaining accurate voting records.
- b. Settling and executing County policies.
- c. Maintaining public records in accordance with regulations and statutes and making these records readily available to the public.
- d. Appraising property, processing property tax billings, and collecting taxes and fees.
- e. Appropriating funds for principal/interest requirements for general obligation bonds/installment purchases in the Debt Service Fund when due.

BOARD OF ELECTIONS

Department Mission: To administer fair and impartial elections, register voters & accept campaign reports in accordance with Federal, State, County and Municipal laws and regulations.

Goals:

- Promote integrity and innovation in the administration of fair and impartial elections.
- Ensure accuracy and proper maintenance of the voter registration files.
- Streamline and improve poll worker recruitment, retention, and performance.
- Enhance understanding of the elections process through voter education and community outreach.

•

Program Descriptions:

Registration & Maintenance - Maintain current records, ensure accurate counts of new and changed registrations, assign voters to correct districts (congress, state, senate, judicial, state house, municipality, ward, commissioner & school) and maintain voter records. Facilitates the implementation of the National Voter Registration Act & NC's voter registration laws, sends verifications and confirmations

to voters and keeps track of returns, and ensures the local registration system is compatible with the State's registration system.

State, County & Municipal Elections - conducts elections as required and/or requested by Federal, State and Local Governments.

Accomplishments: The Board of Elections conducted and certified the November 8, 2022 General Election. Forsyth County had 50% total turnout in the General Election with a record number of 9,132 absentee by-mail ballots cast in a mid-term election.

FY24 Goals: Effectively administer the appointment of precinct officials for the 2023-25 term; effectively administer the October 3, 2023 High Point primary, November 7, 2023 municipal elections, and the March 5, 2024 primary; implement and prepare for redistricting of Winston-Salem wards, US House, and NC State Senate boundaries; expand on community outreach and voter engagement programming; and enhance staff engagement and professional development.

Key Performance Measures:

257,886

Number of Registered Voters in Forsyth County (as of 4/3/2023

2

Elections to be Held

Municipal General Election & County-wide Primary)

19,170

New/Changed Registrations (FY23- as of 4/3/2023)

108 / 12

Number of Precincts / Number of Early Voting Sites

Budget Highlights: The FY2024 Recommended Budget for the Board of Elections Department is a \$135,495 increase in net County Dollars over the FY2023 budget. The primary driver of the FY2024 continuation budget for the Board of Elections is based on holding municipal elections and a County-wide Presidential Primary. Municipal elections will be held in King, Kernersville, Walkertown, Rural Hall, Clemmons, Tobaccoville, Lewisville, Bethania, and High Point. The cost for elections workers and ballot printing is increasing in FY2024, and anticipated voter redistricting results will require an increase in printing and mailing services to notify Forsyth County residents of changes.

BOARD OF ELECTIONS

PROGRAM SUMMARY						
	FY 21-22	FY 22-2	23		FY 23-24	
	Actual	Original	Estimate	Request	Recommend	Adopted
Registration & Maint.	938,475	1,672,994	816,169	1,156,336	1,156,336	
State, County & Mun. Elect.	568,709	295,812	26,826	1,074,833	1,074,833	
Total	1,507,184	1,968,806	842,995	<u>2,231,169</u>	2,231,169	
	FY 21-22	FY 22-2			FY 23-24	A 1
EVDENDITUDES	Actual	Original	Estimate	Request	Recommend	Adopted
EXPENDITURES Paragraph Convices						
Personal Services	F02 427	605 730	452.007	727 221	727 221	
Salaries & Wages	583,427	695,729	453,997 194,030	737,321	737,321	
Employee Benefits	176,155	212,911	•	223,261	223,261	
Board Compensation Total Personal Services	15,435 775,017	14,700 923,340	14,700 662,727	14,700 975,282	14,700 975,282	
Total Personal Services	773,017	923,340	002,727	373,202	373,282	-
Operating Expenditures						
Professional Fees	256,762	690,498	179,509	667,924	667,924	
Troicssional rees	•	cy workers to he	-	-	,	s for nrecincts
Maintenance Service	85,249	92,566	5,306	91,769	91,769	s for preemers
Warner and Service	•	uired maintenan	-	-	·	maintenance
Rent	32,961	35,200	34,124	43,600	43,600	mameenanee
	02,002	•	-	-	to transport voti	na equipment
Other Purchased Services	302,560	184,661	13,478	387,819	387,819	ng equipment
Voter card printing, software	•	•	-	-	·	hone services
Training & Conference	6,010	15,762	3,426	15,905	15,905	
	2,2 = 2		5, 1=5	•	mileage for ele	ection workers
General Supplies	10,265	11,503	_	43,316	43,316	
	,	,	Suppli	•	quipment for of	fice, elections
Operating Supplies	33,298	5,466	-	4,194	4,194	,
	•	•		·	Supplies, comp	outer software
Other Operating Costs	5,064	9,810	-	1,360	1,360	•
Total Operating Exps.	732,169	1,045,466	235,843	1,255,887	1,255,887	-
Equipment		-	-	-	-	-
TOTAL EXPENDITURES	<u>1,507,186</u>	1,968,806	898,570	2,231,169	2,231,169	
Cost-Sharing Expenses						
REVENUES	77,681	-	-	126,868	126,868	-
POSITIONS (FT/PT)	10/28	10/28	10/28	10/28	10/28	

REGISTER OF DEEDS

Mission: To serve the public in an efficient, courteous and professional manner, while upholding the general statutes governing the Register of Deeds' practices, as set forth by the State of North Carolina. The office is responsible for recording, managing, preserving and issuing all Forsyth County records pertaining to real property transactions, vital information on births, deaths and marriages, military service records and administering the notary oath.

Goals:

- Adhere to NC laws and statutes for the issuing, viewing, processing and retrieving of public records.
- Ensure there is up to date operational information on the Register of Deeds and Forsyth County website.
- Continue to provide professional, courteous, and efficient customer service.

Program Descriptions:

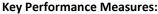
Register of Deeds - provides the following services: Vital Records: files birth, death and marriage licenses; Real Estate Intake: receives & records real property deeds,

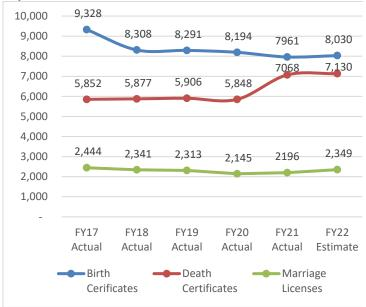
deeds of trust, business incorporations, and other legal documents; Scanning Department: creates images for all real estate & vital records documents; Record Storage & Retrieval: area in which real estate records are stored and retrieved; UCC: files and maintains Uniform Commercial Code Financing Statements for storage and retrieval.

Automation Fund - provides funds to increase technology within the Register of Deeds' Office. Funds generated are set by the North Carolina General Statute and may be used only to enhance the department's technology and not supplant County funding for the Register of Deeds' Office.

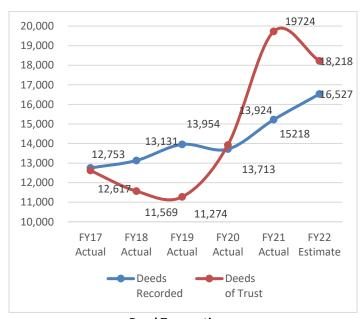
Current Initiatives

- Continue conversion of microfilm to digital images.
- Work and collaborate with MIS and BIS for technology support needs for the office computers, printers, and software.
- Stay up-to-date on North Carolina laws and regulations concerning the Register of Deeds operations.





Certificates Issued



Deed Transactions

Budget Highlights: The FY24 Recommended Budget for the Register of Deeds reflects a decrease of \$41,328 in expenditures from the FY23 Adopted Budget and an increase of \$482,107 in revenue from the FY23 Adopted Budget. These changes result in a \$523,435 decrease in net County dollars for FY24. The decrease in Expenditures is driven by a decrease in Equipment, specifically in the Automation Fund. The increase in Revenues is driven by a projected increase in Charges for Services, specifically in Excise Stamp Tax and Statutory Fee revenues.

PROGRAM SUMMARY							
	FY 21-22	FY 22	2-23		FY 23-24		
_	Actual	Original	Estimate	Request	Recommend	Adopted	
Register of Deeds	1,180,781	1,448,627	1,239,937	1,468,299	1,468,299	-	
Automation Enhancement	117,119	176,470	65,000	115,470	115,470	-	
Total	1,297,900	1,625,097	1,304,937	1,583,769	1,583,769	_	
Total	1,237,300	1,023,037	1,304,337	1,303,703	1,363,765		
	FY 21-22	FY 22	2-23		FY 23-24		
	Actual	Original	Estimate	Request	Recommend	Adopted	
EXPENDITURES							
Personal Services							
Salaries & Wages	793,738	965,690	829,772	983,626	983,626	-	
Other Employee Benefits	313	315	315	315	315	-	
					•	ne stipends	
Employee Benefits	372,561	454,872	393,200	456,923	456,923		
	Includes Register of Deeds supplemental retirement						
Total Personal Services	1,166,612	1,420,877	1,223,287	1,440,864	1,440,864	-	
Operating Expenditures							
Maintenance Service	18,619	24,000	20,000	24,000	24,000	_	
	•	•	•	•	& other office of	eauipment	
Other Purchased Services	92,279	83,100	47,600	83,785	83,785	-	
	•	•	•	•	ıl imaging of ol	d microfilm	
Training & Conference	975	1,300	950	2,300	2,300	-	
General Supplies	10,428	28,700	11,950	28,700	28,700	_	
				Statut	e updates, offi	ce supplies	
Operating Supplies	7,953	3,470	100	2,470	2,470	-	
		Copier	้ & imaging รเ	ipplies; CDs;	microfilm supp	olies; toner	
Other Operating Costs	1,034	3,650	1,050	1,650	1,650	-	
					hips & dues, Sp	ace Rental	
Total Operating Exps.	131,288	144,220	81,650	142,905	142,905	-	
Capital Outlay	-	60,000			-	-	
TOTAL EXPENDITURES	1.297.900	1.625.097	1,304,937	1.583.769	1,583,769	-	
Cost-Sharing Expenses	-	-	-	-	-	-	
REVENUES							
	5,593,347	5,047,823	6,087,852	<u>5,438,863</u>	<u>5,438,863</u>	-	

TAX ADMINISTRATION

Department Mission: To list, discover, appraise and maintain the ownership of all taxable property located in Forsyth County for ad valorem tax purposes as set forth in the Machinery Act of North Carolina. To process payments and enforce collection of ad valorem taxes and non-tax revenue within the limits of the General Statutes and applicable ordinances.

Goals:

- Administer the system to appraise and collect property taxes as the primary revenue source responsible for funding County services
- Develop and maintain a system to establish all types of property values to meet the statutory requirements of "true value" while being transparent with the information that influences value.

Program Descriptions:

<u>Tax Assessing</u> - carries out services and activities regarding the general administration of Ad Valorem taxation.

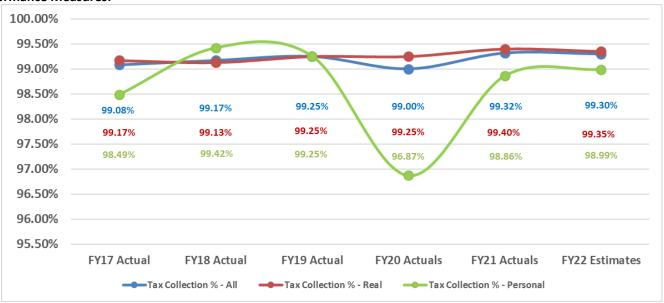
<u>Quadrennial Reappraisal</u> - carries out the reappraisal of all real estate on a 4-year cycle, in house.

<u>Tax Collection</u> - processes payments on all taxes, licenses, parking tickets, hotel/motel tourism tax, City of Winston-Salem sanitation liens, street assessments and mapping fees.

Current Initiatives:

- Maintain a current year levy collection rate of 99% for all annual bills charged to the Tax Collector, after accounting for bankruptcy appeals and foreclosure proceedings
- Maintain timely data on Tax Parcel Viewer and the two PWAs (Public Web Access) for the public
- Evaluate an In Rem tax foreclosure process option for appropriate delinquent collection accounts
- Increase MAR compliance

Performance Measures:



FY21 Median Sales Ratio-Level – 85.65% FY20 Price-Related Differential – 101.83%

Budget Highlights: The FY24 Recommended Budget for Tax Administration reflects a \$341,028 increase in expenditures over the FY23 Adopted Budget and a \$165,395 increase in revenue over the FY23 Adopted Budget. These changes result in a \$175,633 increase in net County dollars for FY24. The increase in Expenditures is driven by Personal Services, Purchased Services, and Travel. The North Carolina Vehicle Tax System (NCVTS) overhead fee is paid by the County on each notice generated by the Tag and Tax System and this expenditure increased significantly within Purchased Services. The increase in revenue is driven specifically by Property Tax collection fee revenues. One part-time Tax Assistant was transferred from the County Manager's office to Tax Administration to aid in collections.

TAX ADMINISTRATION

PROGRAM SUMMARY						
	FY 21-22	FY 22	2-23		FY 23-24	
	Actual	Original	Estimate	Request	Recommend	Adopted
Tax Assessing	3,882,542	4,417,169	4,003,657	4,198,559	4,198,559	-
Quadrennial Reappraisal	62,583	431,093	428,649	1,011,740	1,011,740	-
Tax Collection	2,340,412	2,968,007	2,439,767	1,353,812	1,353,812	-
Total	6,285,537	<u>7,816,269</u>	6,872,073	<u>6,564,111</u>	6,564,111	
	FY 21-22	FY 22	2-23		FY 23-24	
	Actual	Original	Estimate	Request	Recommend	Adopted
EXPENDITURES						
Personal Services						
Salaries & Wages	3,069,947	3,620,506	3,317,773	3,798,651	3,798,651	-
Other Employee Benefits	313	-	-	-	-	-
Employee Bonefits	1 200 110	1 552 206	1 477 025	1 (42 2(0	1 (42 2(0	
Employee Benefits	1,266,119	1,552,306	1,477,925	1,643,368	1,643,368	-
Board Compensation Total Personal Services	4,100 4,340,479	6,500	6,400	5,000	5,000 5,447,019	
Total Personal Services	4,340,479	5,179,312	4,802,098	5,447,019	5,447,019	-
Operating Expenditures						
Professional Fees	454,238	705,372	530,000	705,372	705,372	_
	,	-		•	vice, legal fees fo	or foreclosures
Maintenance Service	4,771	5,500	3,000	5,500	5,500	-
	,	,	,		Map reproducer,	maintenance
Rent	153	216	175	230	230	-
Other Purchased Services	1,415,601	1,794,979	1,466,750	1,850,516	1,850,516	-
o the Furchased services					tion svcs., insura	nce premiums
Training & Conference	20,654	43,380	23,100	61,484	61,484	-
0	-,	7,5			uired travel, per	sonal mileage
General Supplies	21,682	27,975	20,000	44,041	44,041	-
• •	,	,	•	•	& subscriptions, o	office supplies
Operating Supplies	6,753	8,500	3,950	9,100	9,100	-
	,	ŕ	Envelope	es, mapping pa	per, plotting pap	er, tapes, files
Other Operating Costs	21,206	51,035	23,000			-
-			Legal and	court, member.	ships & dues, ins	urance claims
Total Operating Exps.	1,945,058	2,636,957	2,069,975	2,710,278	2,710,278	-
Capital Outlay	-	-	-	-	-	-
TOTAL EXPENDITURES	6 295 527	7,816,269	6 972 072	Q 1E7 207	Q 1E7 207	
TOTAL EXPENDITORES	0,265,557	7,810,209	0,872,073	<u> </u>	<u> </u>	
Cost-Sharing Expenses	_	258,926	_	_	_	_
COST SHATTING EXPENSES	_	230,320	_	_	_	_
REVENUES	1,077,513	1,427,791		1,593,186	1,593,186	<u>-</u>
	<u> </u>					
POSITIONS (FT/PT)	73/1	74/1	74/1	74/1	74/1	

NON-DEPARTMENTAL

Purpose: Non-Departmental is a group of accounts that are general in nature and apply to more than one department. These accounts are more centrally controlled by appropriating the funds in Non-Departmental. Every effort is made to include all feasible expenditures and revenues within operating budgets so that the accounts included in Non-Departmental are kept to a minimum.

Account Descriptions:

Personal Services - includes funds for costs associated with Retiree Health Insurance (\$3,400,000), partially offset by Retiree paid premiums; costs associated with the County's Unemployment expenditures (\$60,000); OPEB (Other Post Employee Benefits) [\$1,600,000]; Salary Savings - since there is no way to predict which departments will have vacancies or how many vacancies there will be in a given year, Salaries & Wages are budgeted at 100% but a negative \$4,000,000 is included here to capture those vacancies. Departments are unable to claim vacant position savings until the County is able reach this negative savings number. Also included in the Personal Services category of Non-Departmental is the projected costs for the annual Employment Performance Pay System. For FY24, the average increase

is 3.63% with a range of 1% to 6%. This is based on an average employee rating of 3.1.

Operating Expenditures - includes the costs associated with the Annual Audit (Financial and Single audits); costs for membership & dues for various County associations and organizations such as the NCACC, NaCO, UNC School of Government, and Piedmont Triad Regional Council of Governments.

Payments to Other Agencies - Pass through funds to Utilities Commission for tire disposal fees, solid waste fees, electronic recycling funds, and School PEG channel. All of these payments are 100% revenue offset.

Operating Transfers Out - Accounts for the annual transfer out to the Motive Equipment Replacement CPO and transfers to other funds and capital project ordinances.

Revenues - Account for all state, federal, and other reimbursements, fees associated with the Payments to Other Agencies not specific to a particular departmental program or function.

PROGRAM SUMMARY

PROGRAMI SOMIMANI						
	FY 21-22	FY 22-23		FY 23-24		
	Actual	Original	Estimate	Request	Recommend	Adopted
Non-Departmental	97,458,521	14,800,072	80,518,173	18,213,070	18,213,070	

Non-Departmental

	FY 21-22	FY 22	2-23		FY 23-24	
	Prior Year	Original	Estimate	Request	Recommend	Adopted
<u>EXPENDITURES</u>						
Personal Services						
Salary Savings	-	(4,000,000)	-	(4,000,000)	(4,000,000)	
Retiree Hospitalization	2,467,028	3,400,000	3,190,443	3,400,000	3,400,000	
Post Employment Benefits	1,600,000	1,600,000	-	1,600,000	1,600,000	
Employment Performance Pay	-	1,892,100	-	2,681,160	2,681,160	
Salary - Comp & Class	-	5,912,492	-	2,800,000	2,800,000	
Retiree Life Insurance	10,136	10,000	10,000	-	-	
Unemployment	4,624	60,000	42,904	60,000	60,000	
Total Personal Services	4,081,788	8,874,592	3,243,347	6,541,160	6,541,160	-
Operating Expenditures						
Professional Fees	63,150	113,000	68,115	113,000	113,000	
					for year-end and	l single audit
Purchased Property Services	-	100,000	-	100,000	100,000	_
					Mov	es and Upfits
Other Operating Costs	175,074	192,480	178,927	1,864,858	1,864,858	
		Membersh	ips \$175,858, s	urvivor benefits	\$20,000, Claims	\$1,669,000
Prior Year Encumbrances	-	1,800,000	-	1,800,000	1,800,000	
Contingency	-	1,250,000	-	4,414,052	4,414,052	
	\$450,000 g	eneral contingen	icy, \$500,000 e	nhanced contin	gency, \$300,000	special gifts
	_	_	-		Budget for ASL C	
Total Operating Exps.	238,224	3,455,480	247,042	8,291,910	8,291,910	-
Payments T/O Agencies	948,297	620,000	825,000	630,000	630,000	
Pass-through	funds tire dispos	sal fees, solid wa	ste, electronic r	ecycling (\$605K), School PEG cho	annel (\$25K)
_		•				evenue offset
Operating Transfers Out	92,190,212	1,850,000	76,202,784	2,750,000	2,750,000	
					otor Vehicle Repla	cement CPO
TOTAL EXPENDITURES	97,458,521	14,800,072	80,518,173	18,213,070	18,213,070	
REVENUES	387,413,080	432,816,661	434,311,919	486,645,628	<u>453,528,300</u>	<u>-</u>

SPECIAL APPROPRIATIONS

Special Appropriations serves to distribute Federal, State, and County funds to various agencies throughout Forsyth County. In prior years, funding was included in the recommended budget if an organization received funding two consecutive years. Rather than follow this approach for Fiscal Year 2024, funds have been set aside in a Budget Reserve for the Board of County Commissioners to allocate based on applications submitted to the County.

Shown below are the organizations who have received funding in Fiscal Year 2022 and Fiscal Year 2023 as well as the organizations who have requested funding from the County for Fiscal Year 2024. Narratives describing the requests for funding for Fiscal Year 2024 can be found in the Alternate Service Level section of the Appendices.

	FY 21-22 Prior Year	FY 22-23 Current Year			FY 23-24 Continuation	
	Actual	Original	Estimate	Request	Recommend	Adopted
Social Services						, acpteu
Transaid-County	614,130	499,930	499,930	368,050	368,050	
Crossnore Communities for Children	-	-	-	126,000	-	
Experiment in Self Reliance	41,695	66,695	66,695	152,500	-	
Neighbors for Better Neighborhoods	70,200	70,200	70,200	135,000	-	
GIDE	-	100,000	100,000	-	-	
Good Stuff	-	-	-	2,000,000	-	
H.A.R.R.Y. Veterans	25,000	30,000	30,000	75,000	-	
iCan House Services, Inc.	-	-	-	28,300	-	
United Way - Housing Matters	9,695	9,695	9,695	30,000	-	
Children's Law Center of Central NC	50,000	157,872	157,872	75,000	-	
Eliza's Helping Hands, Inc.	-	15,000	15,000	15,000	-	
Neighborhood's Hands	-	-	-	150,000	-	
Whole Man Ministries	-	-	-	179,000	-	
United Way - Partnership for Prosperity	-	-	-	50,000	-	
Living is Finally Enjoyable W-S, Inc.	-	-	-	250,100	-	
The Twenty Inc.	-	-	-	150,000		
Memorial Industrial CDC	-	-	-	75,000	-	
My Brother's Second Chance	-	25,000	25,000	-	-	
Subtotal	810,720	974,392	974,392	3,858,950	368,050	-
<u>Cultural</u>						
1Love Festival	-	-	-	50,000	-	
Arts Council	100,000	100,000	100,000	170,000	-	
Forever a Dancer	-	-	-	35,000	-	
Old Salem, Inc.	50,000	100,000	100,000	120,000	-	
River Run Film Festival	15,000	15,000	15,000	15,000	-	
Reynolda House	-	25,000	25,000	50,000	-	
National Black Theater Festival	75,000	75,000	75,000	75,000	-	
Kaleideum	275,000	275,000	275,000	275,000	-	
The Conservation Fund	-	-	-	45,000	-	
SECCA				25,000		
Subtotal	515,000	690,000	690,000	860,000	-	-

SPECIAL APPROPRIATIONS

	FY 21-22 Prior Year	FY 22 Current	_		FY 23-24 Continuation	
	Actual	Original	Estimate	Request	Recommend	Adopted
Non-Departmental						
Triad Minority & Women Business Expo	10,000	13,750	13,750	15,000	-	
Crosby Scholars	200,000	-	-	100,000	-	
Boston Thurmond Community Network	-	100,000	100,000	-	-	
FaithHealth Chaplaincy	-	-	-	45,000	-	
Humane Society	-	11,715	11,715	-	-	
Hustle Winston-Salem	-	10,000	10,000	-	-	
Piedmont Triad Regional Development						
Corporation	-	-	-	3,000,000	-	
The Eye Bank of North Carolina	-	-	-	500,000		
United Health Centers	-	-	-	1,500,000		
Industries for the Blind	-	-	-	65,000	-	
Kernersville Auto Museum	-	20,000	20,000	15,000	-	
Budget Reserve					1,319,927	
Subtotal	210,000	155,465	155,465	5,240,000	1,319,927	-
Total County Funds	1,535,720	1,819,857	1,819,857	9,958,950	1,687,977	

DEBT SERVICE

Mission: To meet the legal requirement that the full amount of debt from bonds and installment purchases is included in the County's annual budget.

Budget Highlights: Debt Service payments in the Fiscal Year 2024 Recommended Budget are budgeted at \$88,205,483. While Debt Service payments will total \$88,205,483 in FY24, the total amount budgeted for Debt Service is \$91,023,837 the Education Debt Leveling Plans and the Library Debt Leveling Plan will generate excess revenue over expenditures which will be placed in a budget reserve, along with a reserve for the 2016 Public Improvement Debt Leveling Plan.

Revenue for Debt Service includes Ad Valorem property tax revenue associated with the four debt leveling plans (4.30¢ for the 2006 and 2008 Bond Referendums for WSFCS and FTCC; 0.55¢ for the 2010 Library Bond Referendum; 5.45¢ for the 2016 Public Improvement Bond Referendum; and 1.2¢ for the Court Facilities).

		FY 21-22	FY 22	2-23		FY 23-24	
		Actual	Original	Estimate	Request	Recommend	Adopted
General Obligation Bonds	_	66,116,771	64,947,240	63,872,270	75,752,638	75,752,638	
Non-General Obligation Debt		10,953,678	11,878,031	10,591,415	11,761,162	11,761,162	
Installment Purchase Contracts		4,854,731	4,821,555	4,821,555	691,683	691,683	
Total		81,925,180	81,646,826	79,285,240	88,205,483	88,205,483	-
Debt By Service Area:							
<u>22</u> :	-23%						
Emergency Communications	0.1%	114,733	79,273	132,713	71,450	71,450	
EMS	0.0%	61,144	29,432	29,432	28,408	28,408	
Sheriff Administration	8.5%	6,885,952	69,676	6,889,238	7,481,335	7,481,335	
Courts	1.9%	2,707,826	8,862,282	1,903,929	1,709,257	1,709,257	
Total Public Safety 1	0.5%	9,769,655	9,040,663	8,955,312	9,290,450	9,290,450	-
Health	0.3%	313,563	236,204	233,967	232,348	232,348	
Social Services	1.1%	1,743,698	1,030,790	1,915,019	944,759	944,759	
Total Health/Social Svcs.	1.3%	2,057,261	1,266,994	2,148,986	1,177,107	1,177,107	-
Forsyth Tech	8.6%	7,808,885	7,629,894	7,727,634	7,557,893	7,557,893	
Schools 7	0.7%	52,403,052	51,764,008	51,005,610	62,350,629	62,350,629	
Total Education 7	9.3%	60,211,937	59,393,902	58,733,244	69,908,522	69,908,522	-
Library	2.4%	2,447,483	2,194,816	2,194,816	2,128,592	2,128,592	
Parks	2.8%	2,555,280	2,284,737	2,302,185	2,426,869	2,426,869	
Museum	0.0%	-	902,053	-	-	-	
Total Culture & Rec.	5.2%	5,002,763	5,381,606	4,497,001	4,555,461	4,555,461	-
Airport	0.0%	-	1,224,893	-	-	-	
Technology	0.1%	182,806	115,426	205,079	105,017	105,017	
General Services	1.3%	1,231,929	982,565	1,282,464	1,134,134	1,134,134	
Administration/Other	2.3%	3,468,829	4,240,777	3,463,154	2,034,792	2,034,792	
Total Admin./Other	3.7%	4,883,564	6,563,661	4,950,697	3,273,943	3,273,943	-
Total 1	100%	<u>81,925,180</u>	<u>81,646,826</u>	79,285,240	88,205,483	<u>88,205,483</u>	

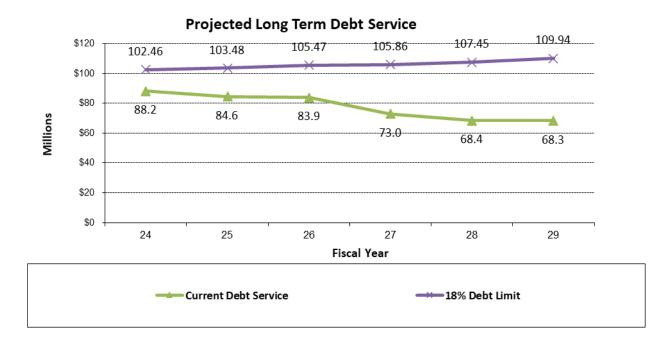
DEBT SERVICE

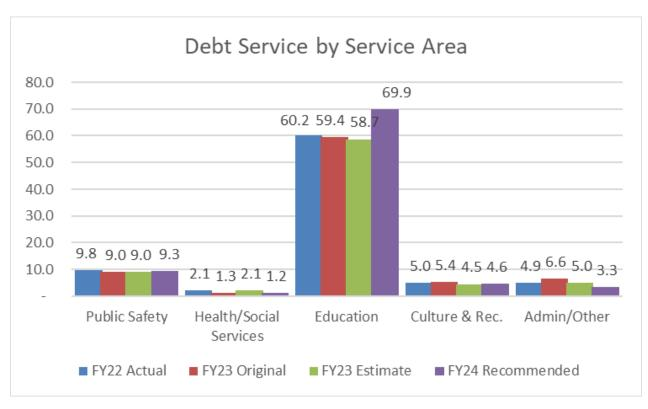
	FY 21-22	FY 22-23			FY 23-24	
	Actual	Original	Estimate	Request	Recommend	Adopted
Debt by Issuance	4 246 552	4 246 554	4 270 450	4 246 554	4 24 6 55 4	
2010D QSCBs -Bonds	1,316,553	1,316,554	1,378,459	1,316,554	1,316,554	
2010E Refunding	3,338,500	6,061,750	6,061,750	5,125,000	5,125,000	
2013 Public Improvement 2/3rds	844,469	832,969	832,969	809,969	809,969	
2013 Educational Facilities	296,594	292,094	292,094	287,594	287,594	
2013 Refunding	5,984,425	2,880,650	2,880,650	2,780,376	2,780,376	
2014 Public Improvement 2/3rds	846,500	821,500	821,500	796,500	796,500	
2014 Library Bonds	2,076,000	2,016,000	2,016,000	1,956,000	1,956,000	
2015 Refunding Bonds	11,780,950	11,386,000	10,249,125	11,570,376	11,570,376	
2017A Public Improvement 2/3rds	1,655,378	1,603,628	1,603,628	1,582,928	1,582,928	
2017B GO P/I	6,120,681	5,982,182	5,982,182	5,843,682	5,843,682	
2019A Public Improvement 2/3rds	1,863,713	1,810,213	1,810,213	1,756,713	1,756,713	
2019B GO P/I	8,602,950	8,351,700	8,351,700	8,105,700	8,105,700	
2020 Refunding	6,843,300	6,680,800	6,680,800	6,510,051	6,510,051	
2021A Public Improvement 2/3rds	1,056,854	1,099,700	1,099,700	1,066,950	1,066,950	
2021B GO P/I	8,822,307	9,170,750	9,170,750	8,938,750	8,938,750	
2021C Refunding	4,667,597	4,640,750	4,640,750	4,608,751	4,608,751	
2023A Public Improvement 2/3rds	-	-	-	2,877,300	2,877,300	
2023B GO P/I	-	-	-	9,819,444	9,819,444	
2014 Installment Purch (Refund)	759,781	722,985	722,985	691,683	691,683	
2015 Installment Purch (Refund)	4,094,950	4,098,570	4,098,570	-	_	
2012 LOBS-Phillips Building	847,600	-	-	_	_	
2021A LOBS New	2,838,244	3,761,500	3,515,820	3,756,499	3,756,499	
2021A LOBS Ref	194,933	263,000	258,000	258,000	258,000	
2021B LOBS New	5,724,546	5,733,792	4,994,074	5,716,809	5,716,809	
2021B LOBS Ref	1,043,542	1,770,719	1,765,718	1,700,666	1,700,666	
2019 CWSRF Loan	304,813	349,020	57,803	329,188	329,188	
Total Expenditures	<u>81,925,180</u>	<u>81,646,826</u>	79,285,240	88,205,483	88,205,483	

DEBT SERVICE

On April 27, 2015, the Board of Commissioners amended the County debt policy on the maximum annual debt service percentage allowable. In 2012, the Commissioners established a debt policy limiting the annual debt to fifteen (15%) of the total budget net of applicable revenue. The amended policy increases the maximum percentage to a straight 18% maximum of the appropriations in the annually adopted budgets as reflected in the budget ordinance.

The chart below compares committed, proposed, and total projected long-term debt service to projected budgets for fiscal years 2023 through 2028. Decisions related to the funding of new projects are considered within the framework of the debt policy. The "Proposed and Committed" is the debt service from all outstanding debt and proposed debt for future capital projects.





TOTAL DEBT OUTSTANDING Approved/Issued

Maturity Date	<u>Principal</u>	<u>Interest</u>	<u>Fees</u>	<u>Total</u>
June 30,				
2024	52,273,500	23,225,232	55,000	75,553,732
2025	53,488,500	21,024,896	-	74,513,396
2026	54,103,500	18,568,551	-	72,672,051
2027	53,313,500	16,366,345	-	69,679,845
2028	51,091,310	14,042,563	-	65,133,873
2029	50,343,443	12,152,062	-	62,495,505
2030	43,758,443	10,317,843	-	54,076,286
2031	36,345,376	8,532,975	-	44,878,351
2032	36,104,712	7,116,679	-	43,221,391
2033	32,152,716	5,850,247	-	38,002,963
2034	28,773,500	4,712,564	-	33,486,064
2035	28,773,500	3,828,593	-	32,602,093
2036	28,773,500	2,942,478	-	31,715,978
2037	22,413,500	2,168,563	-	24,582,063
2038	18,288,500	1,595,252	-	19,883,752
2039	18,288,500	1,100,124	-	19,388,624
2040	12,303,500	598,846	-	12,902,346
2041	12,045,000	296,900	-	12,341,900
TOTAL	632,634,500	154,440,712	55,000	787,130,212

LEGAL DEBT LIMIT AND AVAILABLE CAPACITY

Restrictions on the amount of debt a county may incur are imposed by statute as well as by the State Constitution. G.S. 159-55 provides that the net debt of a county may not exceed 8% of the appraised value of the property subject to taxation by the county. Forsyth County's total legal debt capacity, outstanding debt and remaining capacity for additional projects are shown below.

In FY 2015, the Board of Commissioners amended its official debt policy limiting debt service to 18% of the total annually appropriated budget. The amended policy increases the County's capacity to tak on additional debt for future projects while limiting future outstanding debt to a level much lower than the legal debt capacity allowed by General Statute.

	Outstanding Debt			
<u>Unused Capacity</u>	(Approved/Issued)	Legal Debt Margin		
2.988.788.268	632.634.500	3.621.422.768		



SPECIAL REVENUE FUNDS

Pandemic Response Special Revenue Fund

Emergency Telephone System Special Revenue Fund

Law Enforcement Equitable Distribution Special Revenue Fund

Moser Bequest for Care of Elderly Special Revenue Fund

Opioid Settlement Special Revenue Fund

State Public School Building Capital Fund

Special Fire Tax District Fund

PANDEMIC RESPONSE SPECIAL REVENUE FUND

Fund 270

This fund was initially adopted to account for funding received from the State as part of S.L. 2020-4, the 2020 COVID-19 Recovery Act, which can be used for necessary expenditures incurred during the period of March 1, 2020 through December 30, 2020, due to the public health emergency related to the Coronavirus Disease 2019.

The Fund was amended to reflect funds for additional relief programs including the Emergency Rental Assistance Program (ERAP) and the American Rescue Plan Act.

BUDGET HIGHLIGHTS

The Pandemic Response Special Revenue Fund was initially adopted to account for federal funding received through the CARES Act and has been amended to account for other funding to respond to the COVID-19 pandemic such as ERAP and ARPA dollars.

For Fiscal Year 2024, most of the American Rescue Plan Act funding has been allocated.

PROGRAM SUMMARY					
	FY 22	2-23		FY 23-24	
	<u>Original</u>	<u>Estimate</u>	<u>Request</u>	Recommend	<u>Adopted</u>
	58 070 387	55 334 916	43 N99 871	42 949 407	_

PANDEMIC RESPONSE SPECIAL REVENUE FUND

	FY 2	2-23		FY 23-24	
	<u>Original</u>	<u>Estimate</u>	<u>Request</u>	Recommend	<u>Adopted</u>
Beginning Fund Balance	62,134,660	4,064,273	48,510,075	48,510,075	-
Revenues:					
Intergovernmental-ERAP	-	22,913,526	-	-	-
Intergovernmental-ARPA	-	74,256,322	-	-	-
Intergovernmental-LIEAP	-	2,560,630	-	-	-
Interest Earnings	-	50,240	-	-	-
Total	-	99,780,718	-	-	-
Total Resources	<u>62,134,660</u>	<u>103,844,991</u>	48,510,075	<u>48,510,075</u>	
Expenditures:					
ERAP Funds	5,168,522	12,760,654	1,238,298	1,238,298	-
Personal Services-County	632,440	82,267	550,173	550,173	-
Administrative Costs	366,749	429,823	411,342	411,342	-
Emergency Assistance Payments	4,169,333	12,158,564	276,783	276,783	-
Payments to Other Agencies	-	90,000	-	-	-
American Rescue Plan Act (ARPA)	52,901,865	42,574,262	41,861,573	41,711,109	-
Personal Services	6,255,550	1,675,932	3,236,463	3,236,463	-
Premium Pay	-	5,193,742	-	-	
Other Purchased Services	7,630	15,650	-	-	-
Travel	82,259	11,185	71,074	27,420	-
Materials and Supplies	199,157	14,964	500	500	-
Emergency Vehicles	439,240	130,209	3,109,031	3,109,031	-
Capital Projects	-	106,810	5,702,500	5,595,690	
Payments to Other Agencies	20,710,091	8,515,617	23,677,290	23,677,290	-
Budget Reserve	25,207,938	20,845,438	-	-	-
Transfer to General Fund	-	6,064,715	6,064,715	6,064,715	-
Total	58,070,387	55,334,916	43,099,871	42,949,407	-
Estimated Fund Balance	4,064,273	48,510,075	5,410,204	<u>5,560,668</u>	

EMERGENCY TELEPHONE SYSTEM SPECIAL REVENUE FUND

FUND 207 - Adopted 6-12-2003

MISSION STATEMENT

To provide funds from the collection of E911 surcharge fees to be used to offset the cost of providing E911 services within Forsyth County as authorized by G.S. 62A-4.

BUDGET HIGHLIGHTS

Revenue in this fund is generated by a \$0.65 per month E911 surcharge collected by the State of N.C. Use of funds is restricted to allowable expenditures in support of the County 911 System, as specified by State Statute.

Expenditures offset with this revenue include, but are not limited to, CAD maintenance and telephone system including TDD lines for the hard of hearing and language lines for translation services.

PROGRAM SUMMARY					
	FY 21-	-22		FY 22-23	
	<u>Original</u>	Estimate	<u>Request</u>	Recommend	Adopted
	1,816,600	670,301	290,000	290,000	-

EMERGENCY TELEPHONE SYSTEM SPECIAL REVENUE FUND

	FY 22-23				
	<u>Original</u>	<u>Estimate</u>	Request	Recommend	Adopted
Beginning Fund Balance	2,064,619	2,064,619	1,397,867	1,397,867	-
Revenues:					
E911 Surcharge	-	-	-	-	-
Interest Earnings	-	3,549	-	-	-
Fund Balance	-	-	-	-	-
Total	-	3,549	-	-	-
Total Resources	2,064,619	2,068,168	1,397,867	1,397,867	
Expenditures:					
Salary	_	-	-	-	-
Maintenance Service	80,000	59,504	90,000	90,000	-
Other Purchased Services	16,000	10,504	16,000	16,000	-
Travel/Training	5,000	2,913	5,000	5,000	-
General Supplies	15,600	5,438	29,000	29,000	-
Equipment	1,700,000	591,942	150,000	150,000	-
Aid to the Government Agencies	-	-	-	-	-
Debt	-	-	-	-	-
Total Expenditures	1,816,600	670,301	290,000	290,000	-
Estimated Fund Balance	<u>248,019</u>	1,397,867	1,107,867	<u>1,107,867</u>	

LAW ENFORCEMENT EQUITABLE DISTRIBUTION SPECIAL REVENUE FUND

MISSION STATEMENT

To provide funds from drug seizure revenue for the eradication of drug trafficking in Forsyth County. These monies are to be used exclusively for equipment, personnel, and training as designated by the Sheriff.

BUDGET HIGHLIGHTS

Revenue in this fund is generated from the sale of assets and the taxes on drugs seized by the Sheriff's Office. Revenues are shared among the government agencies participating in the drug seizure.

Expenditures are limited by Federal DEA guidelines to activities supporting community policing activities, training, and law enforcement activities. Acceptable uses are identified in the U.S. Department of Justice Guide to Equitable Sharing of Federally Forfeited Property for State and Local Law Enforcement Agencies.

PROGRAM SUMMARY					
	FY 22-23		FY 23-24		
	<u>Original</u>	Estimate	<u>Request</u>	Recommend	Adopted
	261.780	92.839	332.670	332.670	_

LAW ENFORCEMENT EQUITABLE DISTRIBUTION SPECIAL REVENUE FUND

	FY 22	-23		FY 23-24			
	<u>Original</u>	Estimate	<u>Request</u>	Recommend	<u>Adopted</u>		
Beginning Fund Balance	1,008,883	1,008,883	1,169,109	1,169,109	-		
Revenues:							
Intergovernmental	20,000	248,276	20,000	20,000	-		
Interest Earnings	2,000	4,789	2,000	2,000	-		
Total	22,000	253,065	22,000	22,000	-		
Total Resources	1,030,883	1,261,948	1,191,109	<u>1,191,109</u>			
Expenditures:							
Operating Transfers Out	261,780	92,839	332,670	332,670			
Total	261,780	92,839	332,670	332,670	-		
Estimated Fund Balance	<u>769,103</u>	1,169,109	<u>858,439</u>	<u>858,439</u>			

Moser Bequest for Care of Elderly Special Revenue Fund

FUND 208 - Adopted 12-18-2006

MISSION STATEMENT

To grant residents over age 55 of Forsyth County that have a chronic or life threatening illness a request using proceeds from a generous gift by a former Forsyth County resident, Mr. O. Moser.

BUDGET HIGHLIGHTS

In October 2005, the Forsyth County Department of Social Services received a bequest of \$269,277 from the estate of Mr. O. Moser. The program is designed to provide assistance and special requests for the elderly population of Forsyth County.

PROGRAM SUMMARY					
	FY 22-	23		FY 23-24	
	<u>Original</u>	Estimate	<u>Request</u>	Recommend	Adopted
	50.000	7.118	50.000	50.000	_

Moser Bequest for Care of Elderly Special Revenue Fund

	FY 22	2-23		FY 23-24		
	<u>Original</u>	<u>Estimate</u>	<u>Request</u>	Recommend	<u>Adopted</u>	
Opening Balance	300,103	300,103	293,753	293,753	-	
Revenues:						
Interest Earnings	500	768	500	500	-	
Total	500	768	500	500	-	
Total Resources:	300,603	<u>300,871</u>	294,253	<u>294,253</u>	-	
Expenditures:						
Assistance to Elderly	50,000	7,118	50,000	50,000	-	
Total	50,000	7,118	50,000	50,000	-	
Estimated Fund Balance	<u>250,603</u>	<u>293,753</u>	244,253	244,253	<u> </u>	

NC OPIOID SETTLEMENT SPECIAL REVENUE FUND

This fund was adopted on April 21, 2022 to account for funds Forsyth County will receive over the next eighteen years as part of a nationwide settlement from a lawsuit filed against opioid manufacturers and pharmaceutical distribution companies to hold them accountable for the opioid epidemic. These funds may only be used for opioid-related expenditures.

BUDGET HIGHLIGHTS

Forsyth County will use funds received from the Opioid Settlement to implement treatment, support, prevention, and harm reduction programs. Specifically, the County will use these funds to expand evidence-based addiction treatment, treat Opioid Use Disorder, provide recovery support services, recovery housing support, support people in treatment and recovery, and connect people who need help to the help they need. Additionally, these funds will be used to support programs and/or organizations that distribute Naloxone as well as organizations that operate syringe service programs. Lastly, the funds will be used to support community coalitions and provide resources to the County's Behavioral Health program.

PROGRAM SUMMARY					
	FY 22	-23		FY 23-24	
	<u>Original</u>	Estimate	Request	Recommend	<u>Adopted</u>
	_	19 761 328	1 219 465	1 219 465	_

NC OPIOID SETTLEMENT SPECIAL REVENUE FUND

	FY 22	-23	FY 23-24		
	<u>Original</u>	<u>Estimate</u>	<u>Request</u>	Recommend	<u>Adopted</u>
Beginning Fund Balance	697	697	2,562,643	2,562,643	-
Revenues:					
Opioid Settlement	2,561,946	2,561,946	1,321,453	1,321,453	-
Total	2,561,946	2,561,946	1,321,453	1,321,453	_
		, ,	, ,	, ,	
Total Resources	2,562,643	2,562,643	3,884,096	3,884,096	
Expenditures:					
County Services ARCA, Inc. GreenTree Peer Support			351,600 121,271 45,655	351,600 121,271 45,655	
Insight Human Services Twin City Harm Reduction			95,018 35,730	95,018 35,730	
Winston-Salem Comprehensive Treatment Center			350,311	350,311	
Budget Reserve	2,561,946	2,561,946	219,880	219,880	
Total	2,561,946	2,561,946	1,219,465	1,219,465	-
Estimated Fund Balance	2,562,643	2,562,643	2,664,631	<u>2,664,631</u>	

STATE PUBLIC SCHOOL BUILDING CAPITAL FUND

The 1987 Session of the North Carolina General Assembly passed legislation (the School Facilities Finance Act) establishing the the Public School Building Capital Fund. The purpose of this fund is to assist county governments in meeting their public school building capital needs and their equipment needs under their local school technology plans. One part, the ADM Fund, is funded through corporate income taxes. The second part, the Lottery Fund, is funded through the North Carolina Education Lottery which began in 2006. In Forsyth County, the Lottery portion of the PSBCF is used for debt service payments on school related capital projects.

				ESTIMATE	
	ORIGINAL	CURRENT	TOTALS	ACTIVITY	FUTURE
	BUDGET	BUDGET	AT 6-30-23	2023-24	ACTIVITY
			·		
Opening Balance	_	-	-	_	
6					
Revenues			4 4 4 5 7 5 7		
Tfr Fr SP Ed. Pos. Equity	-	-	1,145,757	-	
Tfr Fr SR FdRes. Equity Fund Balance	145,400	1 220 150	184,565	-	
State Public School Bldg. Cap.	436,200	1,330,150 39,512,375	- 36,707,227	-	
Lottery Proceeds	430,200	71,169,545	70,471,161	3,650,000	
County Match (Bond Fd)	_	10,662,299	10,661,097	3,030,000	
Interest Earnings	_	162,074	162,074	_	
Total	581,600	122,836,443	119,331,881	3,650,000	
Total	301,000	122,030,443	115,551,001	3,030,000	Estimated
					future activity
Total Resources	581,600	122,836,443	119,331,881	3,650,000	depends on
		,	,	-,,	availability of
					funds from the
					State.
					014101
Expenditures					
School Construction Projects	581,600	59,714,442	60,572,651	-	
Debt Service Paid with Lottery Proceeds	-	63,122,001	58,759,230	3,650,000	
Total	581,600	122,836,443	119,331,881	3,650,000	
Estimated Fund Balance	_	_	_	_	
Estimated Falla Palarite					

SPECIAL TAX DISTRICT FUNDS

	FY23 Approp.	FY23 Tax <u>Rate</u>	FY24 Req. Tax <u>Rate</u>	FY24 Recom. Tax <u>Rate</u>	FY24 Adopted Tax <u>Rate</u>	Tax Rate <u>Revenue</u>	Fund Balance <u>Approp.</u>	Total Approp.
Beeson Cross Rds* (F)	389,715	.0950	.0950	.0950		387,677	13,000	400,677
Beeson Cross Rds SD	40,793	.0950	.0950	.0950		49,374	3,000	52,374
Belews Creek** (P)	494,129	.1100	.1100	.1100		503,083	12,415	515,498
City View* (P)	49,390	.1000	.1000	.1000		47,921	1,749	49,670
Clemmons** (F)	1,991,993	.0600	.0600	.0600		1,993,926	69,558	2,063,484
Forest Hill**	13,393	.1150	.1150	.1150		13,167	1,181	14,348
Griffith* (P)	189,290	.0650	.0650	.0650		184,871	3,564	188,435
Gumtree** (P)	109,345	.1225	.1275	.1225		109,625	1,957	111,582
Horneytown** (P)	388,496	.1500	.1500	.1500		381,815	4,812	386,627
King of Forsyth Co.** (F)	605,868	.0838	.0838	.0838		658,284	-	658,284
Lewisville** (F)	1,902,124	.0850	.0850	.0850		1,916,962	43,677	1,960,639
Mineral Springs** (P)	253,064	.1150	.1150	.1150		255,388	10,035	265,423
Min. Springs SD	9,923	.1150	.1150	.1150		10,423	235	10,658
Mt. Tabor** (F)	96,690	.0850	.0850	.0850		96,480	1,500	97,980
Old Richmond** (P)	547,025	.0950	.0950	.0950		535,614	8,881	544,495
Piney Grove* (F)	1,049,412	.1400	.1400	.1400		1,030,100	27,907	1,058,007
Rural Hall** (F)	592,722	.1050	.1050	.1050		578,918	14,438	593,356
Salem ChapeI** (P)	148,108	.1400	.1400	.1400		146,483	2,422	148,905
South Fork* (F)	6,186	.0600	.0600	.0600		5,130	454	5,584
Talley's Crossing** (P)	240,242	.1000	.1000	.1000		241,091	3,616	244,707
Triangle*	138,352	.0920	.0920	.0920		137,305	1,186	138,491
Union Cross** (P)	454,130	.1350	.1400	.1350		452,310	8,092	460,402
Vienna* (F)	819,004	.0850	.0850	.0850		839,538	20,000	859,538
Walkertown** (P)	476,183	.1000	.1000	.1000		468,021	15,267	483,288
West Bend*	71,517	.0850	.0900	.0850		63,741	2,211	65,952
County Overlay	493,042	.0039	.0039	.0039		506,884	-	506,884
*Fire Protection District **Fire/Rescue Districts		Part-Time Ei SD = Service					(F) 24 Hou	ır Employees



CAPITAL PROJECTS ORDINANCES TABLE OF CONTENTS

2011 Library Bond CPO

2016 Kaleideum CPO

2016 Schools CPO

2016 FTCC CPO

2016 Parks Faclities Bonds CPO

2017 Court Facilities CPO

2017 Tanglewood Business Park CPO

2018 WSFCS Capital Maintenance 2/3rds Bonds CPO

2018 FTCC Capital Maintenance 2/3rds Bonds CPO

2018 Smith Reynolds Airport CPO

2019 Pay-Go CPO

2020 2/3rds Bonds CPO

2020 WSFCS Capital Maintenance 2/3rds Bonds CPO

2020 FTCC Capital Maintenance 2/3rds Bonds CPO

2020 Radio System Upgrade CPO

2020 Pay-Go CPO

2020 Motor Vehicle and Motive Equipment Replacement CPO

2021 Pay-Go CPO

2022 Belews Lake Park CPO

2022 Pay-Go CPO

2011 LIBRARY BOND CPO

Fund 372 - Adopted: 9-12-2011 Amended: 3-9-2015, 9-14-2015, 9-28-2015, 12-21-15, 3-28-2016, 6-27-2016, 1-18-2018, 4-26-2018, 7-19-2018, 10-4-2018, 4-25-2019, 6-23-2022

Voter approved bonds from the November 2010 referendum to renovate or replace the Central Library, Kernersville Branch Library, and Clemmons Brand Library. The CPO has been amended to add other branch renovations through savings from the Central Library project.

			ESTIMATE	Έ		
	ORIGINAL	CURRENT	TOTALS	ACTIVITY	FUTURE	
	BUDGET	BUDGET	AT 6-30-23	2023-24	<u>ACTIVITY</u>	
Opening Balance	-	-	-	787,058	787,058	
Revenues						
Interest Earnings	_	212,037	672,133	_	_	
Special Gifts	_	394,089	457,919	_	_	
RJ/MM Reynolds Foundation	-	-	50,000	_	_	
Winston-Salem Foundation Grant	_	52,500	52,500	_	_	
Transfer from General Fund	_	1,611,451	1,611,451	_	_	
Transfer from 2008 PayGo CPO	240,000	240,000	240,000	_	_	
Transfer from 2016 Pay-Go CPO	-	1,611,451	1,611,451	_	_	
Bond Proceeds	40,000,000	40,000,000	34,000,000	_	_	
Bond Premium	-	2,920,098	2,920,098	_	_	
Total	40,240,000	47,041,626	41,615,552	-	-	
Total Resources	40,240,000	47,041,626	41,615,552	787,058	787,058	
Expenditures						
Library - Central	28,000,000	26,291,201	26,192,817	_	_	
Library - Branches	12,000,000	20,291,201	20,192,817	_	_	
Kernersville Branch Library	12,000,000	6,375,840	6,160,226	_	_	
Clemmons Branch Library	_	6,667,824	6,592,303	_	_	
Other Branches	_	711,724	465,655	_	_	
Library Planning	240,000	140,000	235,420	_	_	
Debt Issuance Costs	240,000	143,000	530,036	_	_	
Transfer to General Fund	_	440,000	440,000	_	787,058	
Transfer to General Fund Transfer to 2021 Pay-Go CPO	_	212,037	212,037	_	707,030	
Library - NPR	_	6,060,000	212,037	_	_	
Total	40,240,000	47,041,626	40,828,494	-	787,058	
Estimated Fund Balance	-	-	787,058	787,058	-	

2016 KALEIDEUM MUSEUM CPO

Fund 388 - Adopted: 6-27-2016 Amended: 12-19-2016, 2-28-2019, 10-10-2019, 1-16-2020, 1-6-2022

Accounts for funds to assist with the construction of a new family museum, facilitated by the merger of the Children's Museum of Winston-Salem and SciWorks, now known as Kaleideum. Funds will be used from the sale of various County-owned properties as well as \$2,500,000 previously set aside for a speculative building in the Union Cross Business Park. \$1,000,000 of funding provided by the State in the 2nd year of the 2015-2017 biennium budget through the NC Department of Natural and Cultural Resources. \$500,000 to be used for design and construction costs with the remaining \$500,000 used to design/purchase museum exhibits.

		ESTIMATE			
	ORIGINAL	CURRENT	TOTALS	ACTIVITY	FUTURE
	BUDGET	BUDGET	AT 6-30-23	2023-24	<u>ACTIVITY</u>
Opening Balance	-	-	-	7,565,600	865,163
Revenues					
NC Cult'rl Resources Museum Grant	-	1,000,000	1,000,000	-	-
City of Winston-Salem	-	2,000,000	434,259	1,565,741	-
Interest Earnings	-	100,000	323,818	-	-
Sale of Surplus Property	12,800,000	-	-	-	-
Other Sales	1,000,000	-	-	-	-
Sale of Real Property	-	2,850,000	3,559,309	-	-
Special Gifts	340,000	-	-	-	-
Miscellaneous Income	700,000	200,000	-	-	-
Other Reimbursements	-	-	340,795		
Transfer from General Fund	2,500,000	13,921,088	13,921,088	-	-
Net Issue Premium	-	-	2,120,153		
Other Borrowing Proceeds	-	12,758,912	10,430,000	-	-
Total	17,340,000	32,830,000	32,129,422	1,565,741	-
Total Resources	17,340,000	32,830,000	32,129,422	9,131,341	865,163
Expenditures					
New Familly Museum Construction	17,340,000	32,830,000	24,563,822	8,266,178	-
Total	17,340,000	32,830,000	24,563,822	8,266,178	-
Estimated Fund Balance	-	_	7,565,600	865,163	865,163

Fund 393 - Adopted: 12-19-2016 Amended: 4-24-2017, 8-31-2017, 10-12-2017, 1-18-2018, 4-12-2018, 4-26-2018, 5-24-2018, 11-15-2018, 12-6-2018, 6-27-2019, 2-27-2020, 4-2-2020, 12-3-2020, 12-17-2020, 4-15-2021, 9-16-2021, 1-6-2022 2-2-2023

Bond referendum voter-approved in November 2016 for \$350,000,000. Various projects funded within these bonds. Project categories include Maintenance & Technology, Building Capital Projects, and Safety & Traffic projects at various sites.

				ESTIMATE	
	ORIGINAL	CURRENT	TOTALS	ACTIVITY	FUTURE
	BUDGET	BUDGET	AT 6-30-23	2023-24	<u>ACTIVITY</u>
Opening Balance	-	-	-	120,590,713	104,561,195
Revenues					
Interest Earnings	813,953	813,953	3,658,706	-	-
Winston-Salem/Forsyth County Schools	-	1,200,000	892,313	-	
Bond Proceeds	350,000,000	350,000,000	328,755,602	-	-
Net Issue Premium	-	-	21,244,398	-	-
Total	350,813,953	352,013,953	354,551,019	-	-
Total Resources	350,813,953	352,013,953	354,551,019	120,590,713	104,561,195
Expenditures					
Debt Issuance Costs	813,953	813,953	525,093	72,215	216,645
Schools Capital Projets - Reserve	350,000,000	53,935,575	-	-	53,935,575
Maintenance & Technology Projects	-	53,065,000	44,283,702	2,195,325	6,585,974
Building Capital Projects	-	236,854,977	182,458,909	13,599,017	40,797,051
Safety & Traffic Projects	-	7,344,448	6,692,602	162,962	488,885
Transfer to General Fund	-	-	-	-	-
Total	350,813,953	352,013,953	233,960,306	16,029,518	102,024,129
Estimated Fund Balance	-	-	120,590,713	104,561,195	2,537,066

2016 FORSYTH TECHNICAL COMMUNITY COLLEGE CPO

Fund 394 - Adopted: 12-19-2016

Amended: 4-24-2017 11-30-2017, 2-27-2019

2-16-2023

Bond referendum voter-approved in November 2016 for \$65,000,000. Projects include Phases 3 & 4 of the Oak Grove project, Learning Commons, Transportation Center Addition, and Aviation Center.

		ESTIMATE			
	ORIGINAL	CURRENT	TOTALS	ACTIVITY	FUTURE
	BUDGET	BUDGET	AT 6-30-23	2023-24	<u>ACTIVITY</u>
Opening Balance	-	-	-	50,726,367	46,969,059
Revenues					
Bond Proceeds	65,000,000	65,000,000	60,930,065		-
Interest Earnings	151,163	151,163	1,241,117	-	-
Net Issue Premium	-	-	4,069,935	-	-
Total	65,151,163	65,151,163	66,241,117	-	-
Total Resources	65,151,163	65,151,163	66,241,117	50,726,367	46,969,059
Expenditures					
Debt Issuance Costs	151,163	151,163	77,423	7,308	73,740
Oak Grove Phases 3 and 4	-	21,000,000	607,937	3,750,000	5,142,063
Learning Commons	-	18,198,839	-	-	21,000,000
Transportation Center Addition	-	9,201,161	111,706	-	9,089,455
Aviation Center	-	16,600,000	14,717,684	-	1,882,316
Budget Reserve	65,000,000	-	-	-	-
Transfer to General Fund	-	-	-	-	905,981
Total*	65,151,163	65,151,163	15,514,750	3,757,308	38,093,555
Estimated Fund Balance	-	-	50,726,367	46,969,059	8,875,504

2016 PARKS AND RECREATION FACILITIES CPO

Fund 395 - Adopted: 12-19-2016

Voter approved bonds for \$15 million approved bonds in the November 2016 Referendum. Bonds issued in increments of \$3.75 million every other year - 2017, 2019, 2021, and 2023. Bond funds will be used to make improvements at Tanglewood Golf Course Improvements, clubhouse improvements, roadway access improvements at Tanglewood Park, replace playground equipment at various parks, prepare a Horizons Park Master Plan, infrastructure improvements at Horizons Park, new Multi-use Agriculture Event Center, and a greenway project for Triad Park.

				ESTIMATE	
	ORIGINAL	CURRENT	TOTALS	ACTIVITY	FUTURE
	BUDGET	BUDGET	AT 6-30-23	2023-24	ACTIVITY
Opening Balance	-	-	-	9,169,483	8,232,183
Revenues					
Bond Proceeds	15,000,000	15,000,000	13,801,757	-	-
Interest Earnings	34,884	34,884	200,845	-	-
Net Issue Premium	-	-	1,212,598	-	-
Total	15,034,884	15,034,884	15,215,200	-	-
Total Resources	15,034,884	15,034,884	15,215,200	9,169,483	8,232,183
Expenditures					
Debt Issuance Costs	34,884	34,884	17,867	-	17,017
Parks and Recreation Project Costs	3,750,000	-	-	-	-
Parks Facilities Budget Reserve	11,250,000	-	-	-	-
Architectural & Engineering Design	-	775,000	200,755	-	535,669
Union Cross Playground	-	150,000	120,481	-	-
Walkertown Playground	-	150,000	143,686	-	-
421 River Park Playground	-	50,000	86,185	-	-
Tanglewood Golf Upgrades	-	2,625,000	2,404,832	-	-
Tanglewood Roadway Improvement	-	1,050,000	1,053,860	-	-
Tanglewood Multi-Use Trail	-	900,000	938,576	-	-
Tanglewood Par 3 Greens	-	625,000	287,242	-	-
Horizon's Playground	-	150,000	145,613	-	-
CG Hill Playground	-	150,000	203,433	-	-
Joanie Moser Park	-	150,000	166,227	-	_
Tanglewood Clubhouse	-	1,440,000	263,760	-	1,176,240
Triad Park - Greenway	-	300,000	-	-	300,000
Horizons Park Master Plan Phase 1	_	2,000,000	13,200	63,300	1,923,500
Multi-Use Agricultural Event Center	_	4,485,000	, -	874,000	3,611,000
Transfer to General Fund	-	, -,	-	, -	627,190
Total	15,034,884	15,034,884	6,045,717	937,300	8,190,616
Estimated Fund Balance	-	-	9,169,483	8,232,183	41,567

2017 COURT FACILITIES CPO

Fund 396 - Adopted: 03-13-2017 Amended 4-12-2018 12-20-2018, 4-16-2020

Accounts for funding of renovation or replacement of existing Forsyth County Court facility. \$5 million in 2/3rds bonds issued in March 2017 for the purpose of providing funds, together with any other available funds, for acquiring, constructing, expanding, improving, renovating, and equipping courthouse buildings and facilities, including without limitation, the acquisition of related land and rights of way in Forsyth County. The Board of Commissioners has approved moving forward with a two-building option for the new court facilities which will be located adjacent to the Government Center.

		_	ESTIMATE			
	ORIGINAL	CURRENT	TOTALS	ACTIVITY	FUTURE	
	BUDGET	BUDGET	AT 6-30-23	2023-24	<u>ACTIVITY</u>	
Opening Balance	-	-	-	22,150,031	4,355,374	
Revenues						
Bond Proceeds	5,000,000	115,915,200	4,709,862	-	-	
Installment Purchase	-	-	86,658,650	-	-	
Interest Earnings	-	101,000	442,721	-	-	
Net Issue Premium	-	-	15,784,202	-	-	
Total	5,000,000	116,016,200	107,595,435	-	-	
Total Resources	5,000,000	116,016,200	107,595,435	22,150,031	4,355,374	
Expenditures						
Debt Issuance Costs	-	101,000	99,794	-	-	
Design/Architect/Engineering/Land	-	-	9,075,856	1,255,767	-	
Construction	-	-	76,269,754	16,538,890		
Capital Outlay - B/O	5,000,000	115,915,200	-	-	-	
Total	5,000,000	116,016,200	85,445,404	17,794,657	-	
Estimated Fund Balance	-	-	22,150,031	4,355,374	4,355,374	

2017 TANGLEWOOD BUSINESS PARK CPO

Fund 397 - Adopted: 3-27-2017

Amended: 1-18-2018, 4-26-2018

5-10-2018, 7-25-2019

2-16-2023

Funds to assist in the development of the Forsyth County Tanglewood Business Park located in western Forsyth County. Funds include grant dollars from the Golden LEAF Foundation, City/County Utilities - out of county utilities services dollars, and sale of business park property to investors. Funds will be used to assist with developing the infrastructure on County-owned property at Idols Road for business development.

		_	ESTIMATE		
	ORIGINAL	CURRENT	TOTALS	ACTIVITY	FUTURE
	BUDGET	BUDGET	AT 6-30-23	2023-24	<u>ACTIVITY</u>
Opening Balance	-	-	-	1,660,246	1,222,954
Revenues					
Golden Leaf Foundation Grant	100,000	100,000	-	-	-
NC Department of Commerce	-	2,400,000			
City/County Utilities - out of county service funds	690,000	690,000	690,000	-	-
Sale of Land	399,500	399,500	399,500	-	-
Interest Earnings	· -	-	107,496	-	-
Borrowing Proceeds	-	4,473,300	4,920,300	-	-
Transfer from General Fund	-	1,400,000	1,400,000	-	-
Total	1,189,500	9,462,800	7,517,296	-	-
Total Resources	1,189,500	9,462,800	7,517,296	1,660,246	1,222,954
Expenditures					
Tanglewood Business Park	790,000	8,953,300	5,361,613	437,292	_
Beaufurn	-	509,500	495,437	-	14,063
Budget Reserve	399,500	-	-	_	,000
Transfer to the General Fund	-	-	-	-	-
Total	1,189,500	9,462,800	5,857,050	437,292	14,063
Estimated Fund Balance	-	-	1,660,246	1,222,954	1,208,891

2018 WSFCS Capital Maintenance 2/3rds Bonds CPO

Fund 331 - Adopted: 8-2-2018

Amended: 12-5-2019

Funding for School System life cycle maintenance projects such as roofs, HVAC systems, paving, boilers, carpeting, flooring, etc. Bond proceeds issued every other year with \$1.735 million transferred annually from the General Fund.

		_		ESTIMATE	
	ORIGINAL	CURRENT	TOTALS	ACTIVITY	FUTURE
	BUDGET	BUDGET	AT 6-30-23	2023-24	ACTIVITY
Opening Balance	-	-	-	585,741	-
Revenues					
Bond Proceeds	8,500,000	8,500,000	7,797,747	-	_
Transfer from the General Fund	1,735,000	3,470,000	3,470,000	-	-
Interest Earnings	-	-	189,418	-	-
Net Issue Premium	-		739,972	-	-
Total	10,235,000	11,970,000	12,197,137	-	-
Total Resources	10,235,000	11,970,000	12,197,137	585,741	-
Expenditures Schools Capital Outlay	10,235,000	11,970,000	11,611,396	585,741	-
Total	10,235,000	11,970,000	11,611,396	585,741	-
Estimated Fund Balance	-	-	585,741	-	-

2018 FTCC Capital Maintenance 2/3RDS Bonds CPO

Fund 332 - Adopted: 8-2-2018 Amended 4-25-2019, 12-2-2021

Funding for various Community College life cycle maintenance projects including HVAC systems, paving, boilers, flooring, windows, or roofs. The Capital Maintenance program is funded every other year at \$2.3 million.

		_	ESTIMATE			
	ORIGINAL	CURRENT	TOTALS	ACTIVITY	FUTURE	
	BUDGET	BUDGET	AT 6-30-23	2023-24	<u>ACTIVITY</u>	
Opening Balance	-	-	-	65,841	51,312	
Revenues						
Bond Proceeds	2,300,000	2,300,000	2,109,979	-	-	
Interest Earnings	-	-	41,105	-	-	
Net Issue Premium	-	-	200,228	-	-	
Total	2,300,000	2,300,000	2,351,312	-	-	
Total Resources	2,300,000	2,300,000	2,351,312	65,841	51,312	
Expenditures FTCC Control Projects	2 200 000	2 200 000	2 205 474	44.520		
FTCC Capital Projects	2,300,000	2,300,000	2,285,471	14,529	-	
Transfer to General Fund Total	2,300,000	2,300,000	2,285,471	14,529	51,312 51,312	
Estimated Fund Balance	-	_	65,841	51,312	-	

2018 SMITH REYNOLDS AIRPORT CPO

Fund 333 - Adopted: 12-20-2018 Amended: 9-12-2019, 5-6-2021, 9-16-2021 1-6-2022, 3-3-2022, 6-23-2022, 12-15-2022

On November 1, 2018, the Forsyth County Board of Commissioners approved a resolution establishing the County as the owner and operator of Smith Reynolds Airport and formed the Smith Reynolds Airport Board to assist in the governance and operation of the airport, effective January 1, 2019. This Capital Projects Ordinance was established to account for capital projects at the airport and it is funded through a transfer from the General Fund and other revenue from the Federal Aviation Administration, the North Carolina Department of Transportation, Bond Proceeds, Pav-Go funds, and other revenue.

				ESTIMATE	
	ORIGINAL	CURRENT	TOTALS	ACTIVITY	FUTURE
	BUDGET	BUDGET	AT 6-30-23	2023-24	<u>ACTIVITY</u>
Opening Balance	-	-	-	23,187,848	35,280,454
Revenues					
NC Department of Transportation	8,825,000	29,935,040	-	7,000,000	22,935,040
Federal Aviation Administration	729,000	13,163,200	1,306,110	6,344,219	5,512,871
Department of Commerce EDA Grant	-	4,450,677	-	4,450,677	-
State Capital Infrastructure Funds	-	23,000,000	11,500,000	11,500,000	-
Interest Earnings	-	-	129,769	-	-
Sale of Property	-	1,550,679	1,550,679	-	-
Transfer from General Fund	326,000	2,477,580	326,000	825,000	1,326,580
Transfer from 2018 Pay-Go CPO	-	425,680	425,680		
Transfer from 2019 Pay-Go CPO	-	1,925,415	1,925,415	-	-
Bond Proceeds	-	17,000,000	17,000,000	-	-
Total	9,880,000	93,928,271	34,163,653	30,119,896	29,774,491
Total Resources	9,880,000	93,928,271	34,163,653	53,307,744	65,054,945
Expenditures					
Runway 15-33 Improvements	2,125,000	2,250,000	37,976	49,176	2,162,848
Terminal Ramp, Runway 4-22	200,000	205,600	204,204	-	-
Taxiway Lima and Ramp	6,200,000	14,550,000	291,866	151,813	14,106,321
Taxiway Quebec	550,000	649,080	455,217	193,863	-
Terminal Area Improvements	550,000	29,000,000	1,953,607	553,944	26,492,449
4001 North Liberty Street Improvements	195,000	6,068,015	131,871	591,029	5,345,115
Terminal Fencing	60,000	70,220	62,221	_	-
Airfield Drainage Improvements	, -	500,000	98,509	10,959	390,532
Runway 15-33 Rehabilitation	-	8,500,000	7,343,852	7,529,050	(6,372,902)
Taxiway Alpha	-	14,350,920	171,164	814,956	13,364,800
Capital Repair/Maintenance	-	2,284,436	225,318	82,500	1,976,618
Security Upgrades	-	350,000	-	350,000	-
South Ramp & Quebec Ramp Study	-	250,000	-	250,000	_
MRO Hangar Development	-	14,900,000	-	7,450,000	7,450,000
Total	9,880,000	93,928,271	10,975,805	18,027,290	64,915,781
Estimated Fund Balance	-	-	23,187,848	35,280,454	139,164

Fund 336 - Adopted: 1-16-2020 Amended: 1-21-21, 4-15-21, 5-6-21

Funds made available per the County's fund balance policy of any funds above the required 14% would go towards capital purposes. The 2019 Pay-Go CPO includes \$5,841,610 that were available as of June 30, 2019 and additional funds from the closeout of projects in the 2016 Pay-Go CPO and the 2018 Pay-Go CPO.

				ESTIMATE	
	ORIGINAL	CURRENT	TOTALS	ACTIVITY	FUTURE
	BUDGET	BUDGET	AT 6-30-23	2023-24	ACTIVITY
Opening Balance	-	-	-	5,549,940	4,607,249
Revenues					
Transfer from General Fund	5,841,610	5,841,610	5,841,610	-	-
Transfer from 2016 Pay-go CPO	839,450	839,450	839,450	-	-
Transfer from 2018 Pay-go CPO	839,132	839,132	839,132	-	-
Transfer from 2020 Pay-go CPO	-	3,465,223	3,465,223	-	-
Interest Earnings	-	-	74,749	-	-
Total	7,520,192	10,985,415	11,060,164	-	-
Total Resources	7,520,192	10,985,415	11,060,164	5,549,940	4,607,249
Expenditures	2 000 000	4 500 000	2.504.000	045 404	
Enterprise Resource Planning System	3,000,000	4,500,000	3,584,809	915,191	-
Budget Reserve for U.S. EDA Grant for Smith Reynolds Airport	1,925,415	1,925,415	1,925,415	-	-
Tanglewood Clubhouse	2,594,777	4,560,000	_	27,500	4,532,500
Total	7,520,192	10,985,415	5,510,224	942,691	4,532,500
Estimated Fund Balance	-	-	5,549,940	4,607,249	74,749

2020 2/3 RDS BONDS CPO

Fund 337 - Adopted: 8-6-2020

CCTINANTE

Amended: 3-3-2022

Accounts for lifecycle maintenance projects for the General Services Capital Repair and Maintenance Program and for the Parks System capital maintenance and repair and park system development projects.

				ESTIMATE	
	ORIGINAL	CURRENT	TOTALS	ACTIVITY	FUTURE
	BUDGET	BUDGET	AT 6-30-23	2023-24	ACTIVITY
Opening Balance	-	-	-	3,389,735	3,079,757
Revenues					
Bond Proceeds	4,000,000	4,000,000	3,531,081	-	-
Interest Earnings	-	-	17,221	-	-
Net Issue Premium	-	-	470,091	-	-
Total	4,000,000	4,000,000	4,018,393	-	-
Total Resources	4,000,000	4,000,000	4,018,393	3,389,735	3,079,757
- II					
Expenditures					
County Capital Maintenance/Repair	2,000,000	2,000,000	306,293	266,533	1,427,174
Parks Capital Maintenance	2,000,000	1,800,000	122,365	43,445	1,634,190
Transfer to Belews Creek Park CPO	-	200,000	200,000	-	-
Transfer to the General Fund	-	-	-	-	1,756
Total	4,000,000	4,000,000	628,658	309,978	3,063,120
5.0 . 15 . 15 .			2 200 72-	2 272 75-	46.68-
Estimated Fund Balance	-	-	3,389,735	3,079,757	16,637

2020 WSFCS CAPITAL MAINTENANCE 2/3RDS BONDS CPO

Fund 338 - Adopted: 8-6-2020 Amended: 12-3-2020, 9-2-2021, 12-2-2021

Funding for School System life cycle maintenance projects such as roofs, HVAC systems, paving, boilers, carpeting, flooring, etc. Bond proceeds issued every other year with \$1.735 million transferred annually from the General Fund. \$500,000 was

appropriated from the 2020 Pay-Go CPO for HVAC improvements to assist with COVID-19 impacts.

				ESTIMATE	
	ORIGINAL	CURRENT	TOTALS	ACTIVITY	FUTURE
	BUDGET	BUDGET	AT 6-30-23	2023-24	<u>ACTIVITY</u>
Opening Balance	-	-	-	4,002,477	32,577
Revenues					
Interest Earnings	-	-	30,087	-	-
Transfer from the General Fund	1,735,000	3,470,000	3,470,000	-	-
Transfer from 2020 Pay-Go CPO	-	500,000	500,000	-	-
Bond Proceeds	8,500,000	8,500,000	7,503,547	-	-
Net Issue Premium	-	-	998,943	-	-
Total	10,235,000	12,470,000	12,502,577	-	-
Total Resources	10,235,000	12,470,000	12,502,577	4,002,477	32,577
Expenditures					
Schools Capital Outlay	10,235,000	12,470,000	8,500,100	3,969,900	-
Transfer to the General Fund	-	-	-	-	32,577
Total	10,235,000	12,470,000	8,500,100	3,969,900	32,577
Estimated Fund Balance	-	_	4,002,477	32,577	-

2020 FTCC CAPITAL MAINTENANCE 2/3RDS BONDS CPO

Fund 339 - Adopted: 8-6-2020 Amended 3-4-2021, 12-2-2021

Funding for various Community College life cycle maintenance projects including HVAC systems, paving, boilers, flooring, windows, or roofs. The Capital Maintenance program is funded every other year at \$2.3 million.

		_	ESTIMATE			
	ORIGINAL	CURRENT	TOTALS	ACTIVITY	FUTURE	
	BUDGET	BUDGET	AT 6-30-23	2023-24	<u>ACTIVITY</u>	
Opening Balance	-	-	-	568,759	6,116	
Revenues						
Bond Proceeds	2,300,000	2,300,000	2,030,372	-	-	
Interest Earnings	-	-	5,442	-	-	
Net Issue Premium	-	-	270,302	-	-	
Total	2,300,000	2,300,000	2,306,116	-	-	
Total Resources	2,300,000	2,300,000	2,306,116	568,759	6,116	
Expenditures						
FTCC Capital Projects	2,300,000	2,300,000	1,737,357	562,643	-	
Transfer to General Fund	-	-	-	-	962	
Total	2,300,000	2,300,000	1,737,357	562,643	962	
Estimated Fund Balance	-	-	568,759	6,116	5,154	

2020 RADIO SYSTEM UPGRADE CPO

Fund 340 - Adopted: 11-12-2020

Amended: 12-17-2020

Accounts for funding of renovation or replacement of existing Forsyth County Court facility. \$5 million in 2/3rds bonds issued in March 2017 for the purpose of providing funds, together with any other available funds, for acquiring, constructing, expanding, improving, renovating, and equipping courthouse buildings and facilities, including without limitation, the acquisition of related land and rights of way in Forsyth County. The Board of Commissioners has approved moving forward with a two-building option for the new court facilities which will be located adjacent to the Government Center.

		_	ESTIMATE			
	ORIGINAL	CURRENT	TOTALS	ACTIVITY	FUTURE	
	BUDGET	BUDGET	AT 6-30-23	2023-24	ACTIVITY	
Opening Balance	-	-	-	3,615,258	3,577,739	
Revenues						
Transfer from the General Fund	188,455	2,905,823	2,892,023	_	_	
Transfer from 2018 Pay-Go CPO	6,282,632	6,282,632	6,282,632	_	_	
City of Winston-Salem	-	9,000,000	-	9,000,000		
Interest Earnings	-	-	12,521	-	_	
Total	6,471,087	18,188,455	9,187,176	9,000,000	-	
Total Resources	6,471,087	18,188,455	9,187,176	12,615,258	3,577,739	
Expenditures	42.000					
Personal Services	13,800	-	-	-	-	
Other Purchased Services	174,655	188,455	138,041	50,414	-	
Capital Outlay - B/O	6,282,632	18,000,000	5,433,877	8,987,105	3,577,739	
Total	6,471,087	18,188,455	5,571,918	9,037,519	3,577,739	
Estimated Fund Balance	-	-	3,615,258	3,577,739	-	

Fund 341 - Adopted: 12-17-2020 Amended: 1-21-2021, 1-6-2022 3-2-2023

Funds made available per the County's fund balance policy of any funds above the required 14% would go towards capital purposes. The results of the Fiscal Year 2019-2020 year-end audit revealed \$18,123,285 in available funds for Pay-Go projects. The 2020 Pay-Go CPO included \$15,405,917 of these funds. The other \$2,717,368 were appropriated to teh 2020 Radio System Upgrade CPO.

		_	ESTIMATE			
	ORIGINAL	CURRENT	TOTALS	ACTIVITY	FUTURE	
	BUDGET	BUDGET	AT 6-30-23	<u>202324</u>	ACTIVITY	
Opening Balance	-	-	-	5,324,537	2,206,350	
Revenues						
Transfer from General Fund	15,405,917	18,224,917	18,224,917	_	_	
Transfer from 2022 Pay-Go CPO	-	389,057	389,057			
Interest Earnings	-	-	32,215	-	-	
Total	15,405,917	18,613,974	18,646,189	-	-	
Total Resources	15,405,917	18,613,974	18,646,189	5,324,537	2,206,350	
Expenditures						
Enterprise Resource Planning System	1,500,000	-	-	-	-	
Tanglewood Clubhouse	1,965,223	-	-	-	-	
EMS Defibrillator Replacement	642,775	642,775	642,775	-	-	
PSC Upfit for Co-located 911/WSPD	1,100,000	1,489,057	88,000	1,401,057	-	
Enhanced Funding for EMS Rolling Stock	630,000	-	-	-	-	
Capital Projects Related to Merged/Co-located		2 740 000	027 725	4 602 720	4 207 525	
Operations with WSFCS	900,000	3,719,000	827,735	1,683,730	1,207,535	
Belews Lake Phase I	2,000,000	-	-	-	-	
COVID-19 Response	2,000,000	-	-	-	-	
Sustainable Energy	600,000	-	-	-	-	
Economic Development Reserve	1,000,000	-	-	-	-	
Public Health Facility Renovation	1,000,000	1,000,000	-	33,400	966,600	
Debt Avoidance-Kaldeideum/Airport	2,067,919	50,461	50,461	-	-	
Transfer to 2020 WSFCS 2/3rds Bonds Capital Maintenance CPO	-	500,000	500,000	-	-	
Transfer to the General Fund	_	2,500,000	2,500,000	-	-	
Transfer to 2019 Pay-Go CPO	-	3,465,223	3,465,223	-	-	
Transfer to 2020 Motor Vehicle and Mobile Equipment Replacement CPO	-	630,000	630,000	-	-	
Transfer to Belews Lake CPO	-	2,000,000	2,000,000			
Transfer to 2021 Pay-Go CPO Total	- 15,405,917	2,617,458 18,613,974	2,617,458 13,321,652	- 3,118,187	- 2,174,135	
Estimated Fund Balance	-	-	5,324,537	2,206,350	32,215	

2020 MOTOR VEHICLES & MOBILE EQUIPMENT REPLACEMENT CPO

Fund 399 - Adopted: 8-6-2020 Amended: 8-27-2020, 1-21-2021, 2-4-2021, 4-15-2021, 9-8-2021, 11-4-2021, 4-7-2022, 8-4-2022, 10-13-2022, 12-15-2022, 2-16-2023, 3-16-2023

Multi-year project ordinance to account for the replacement of County-owned vehicles. Funded annually with a Transfer from the General Fund as well as payments for law enforcement services, the sale of surplus property, and insurance proceeds. The Motive Equipment CPOs close every two years and residual funds are transferred to a new CPO.

		ESTIMATE			
	ORIGINAL	CURRENT	TOTALS	ACTIVITY	FUTURE
	BUDGET	BUDGET	AT 6-30-23	2023-24	<u>ACTIVITY</u>
Opening Balance	-	-	-	176,207	1,304,471
Revenues					
Sale of Vehicles	60,000	153,295	87,994	-	-
Charges for Services	96,400	192,800	354,656	-	-
Claim Proceeds	28,963	153,588	138,475	-	-
Insurance/Subrogation Proceeds	-	67,740	11,931		
Interest Earnings	-	-	10,897	-	-
Transfer from General Fund	1,450,000	5,846,945	3,818,848	2,750,000	-
Transfer from 2018 Motive Equipment Replacement CPO	419,648	419,648	419,648	-	-
Transfer from 2020 Pay-Go CPO	-	630,000	630,000	-	-
Transfer from 2022 Pay-Go CPO	-	250,000	250,000		
Total	2,055,011	7,714,016	5,722,449	2,750,000	-
Total Resources	2,055,011	7,714,016	5,722,449	2,926,207	1,304,471
Expenditures					
Not Project Related	60,000	60,000	_	_	60,000
Non-Emergency Vehicles - Fleet	305,265	636,899	342,579	_	294,320
Non-Emergency Vehicles - Parks	-	403,692	215,356		188,336
Non-Emergency Vehicles - Airport	-	3,111	, -		3,111
Emergency Vehicles-Animal Services	113,747	189,061	188,790	_	271
Emergency Vehicles - Emergency Services	813,000	3,577,527	2,798,629	778,898	-
Emergency Vehicles - Sheriff	547,849	2,581,693	1,738,855	842,838	-
Reserve for Sheriff	96,400	-	-	-	-
Equipment	-	-	-	-	-
Transfer to General Fund	118,750	262,033	262,033	-	-
Total	2,055,011	7,714,016	5,546,242	1,621,736	546,038
Estimated Fund Balance	-	-	176,207	1,304,471	758,433

Fund 342 - Adopted: 1-6-2022 Amended 6-23-2022, 12-1-2022 1-5-2023

Funds made available per the County's fund balance policy of any funds above the required 14% would go towards capital purposes. The results of the Fiscal Year 2020-2021 year-end audit revealed \$14,876,585 in available funds for Pay-Go projects. After \$11,421,088 was appropriated to the 2016 Kaleideum CPO, other CPOs were amended to consolidate projects and the 2021 Pay-Go CPO was adopted with \$5,048,432 for various projects.

				ESTIMATE	
	ORIGINAL	CURRENT	TOTALS	ACTIVITY	FUTURE
	BUDGET	BUDGET	AT 6-30-23	2023-24	ACTIVITY
Opening Balance	-	-	6,181,767	6,048,098	5,624,661
Revenues					
Guilford County	_	550,000	-		
Interest Earnings	-	4,875	10,797		
Transfer from General Fund	1,836,497	1,936,497	1,936,497	-	-
Transfer from 2018 First and Chestnut Parking CPO	594,477	697,425	697,425	-	-
Transfer from 2011 Library Bond CPO	-	212,037	212,037		
Transfer from 2016 2/3rds Bonds CPO	-	58,950	50,027		
Transfer from 2018 Pay-Go CPO	-	104,525	104,525		
Transfer from 2020 Pay-Go CPO	2,617,458	2,617,458	2,617,458	-	-
Total	5,048,432	6,181,767	5,628,766	-	-
Total Resources	5,048,432	6,181,767	6,181,767	6,048,098	5,624,661
Expenditures					
NC Cooperative Extension Move	2,400,000	2,400,000	-	-	2,400,000
Pickleball	200,000	341,106	97,668	243,438	-
Master Address Repository	250,000	250,000	36,001	179,999	34,000
Inflation Contingency	2,000,000	239,576	-	-	239,576
Parks and Recreation	-	1,100,000			
Human Services	-	33,335			
Transfer to 2022 Belews Lake CPO	-	1,817,750			
Budget Reserve	198,432	-	-	-	-
Total	5,048,432	6,181,767	133,669	423,437	2,673,576
Estimated Fund Balance	-	-	6,048,098	5,624,661	2,951,085

2022 BELEWS LAKE PARK CPO

Fund 343 - Adopted: 3-3-2022 Amended 11-10-2022, 12-1-2022

Accounts for funds to assist with the development of a new park located on Belews Lake. The County purchased land from Duke Energy Carolinas, LLC for \$640,000, funded by a North Carolina Land and Water Fund grant, that is not reflected in this CPO.

		_		ESTIMATE	
	ORIGINAL	CURRENT	TOTALS	ACTIVITY	FUTURE
	BUDGET	BUDGET	AT 6-30-23	2023-24	<u>ACTIVITY</u>
Opening Balance	-	-	-	3,796,674	2,027,304
Revenues					
NC State Capital and Infrastructure Fund	3,000,000	3,000,000	130,535	2,869,465	-
NC PARTF Grant	500,000	500,000	-	500,000	-
Other State Reimbursements	-	100,000	100,000	-	-
Interest Earnings	-	-	17,861	-	-
Transfer from 2020 2/3rds Bonds Capital Maintenance CPO	200,000	200,000	200,000	-	-
Transfer from 2020 Pay-Go CPO	2,000,000	2,000,000	2,000,000	-	-
Transfer from 2021 Pay-Go CPO	-	1,817,750	1,817,750	-	-
Total	5,700,000	7,617,750	4,266,146	3,369,465	-
Total Resources	5,700,000	7,617,750	4,266,146	7,166,139	2,027,304
Expenditures Capital Outlay - B/O	5,700,000	7,617,750	469,472	5,138,835	2,009,443
Total	5,700,000	7,617,750	469,472	5,138,835	2,009,443
Estimated Fund Balance	-	-	3,796,674	2,027,304	17,861

Adopted: 12-1-2022

Amended 2-16-2023, 3-2-2023, 3-16-2023

Funds made available per the County's fund balance policy of any funds above the required 14% would go towards capital purposes. The 2022 Pay-Go CPO includes \$20,016,620 that were available as of June 30, 2022.

		_		ESTIMATE	
	ORIGINAL	CURRENT	TOTALS	ACTIVITY	FUTURE
	BUDGET	BUDGET	AT 6-30-23	2023-24	ACTIVITY
				40.074.000	F 054 050
Opening Balance	-	-	-	19,371,263	5,861,263
Revenues					
Transfer from the General Fund	20,016,620	20,016,620	20,016,620	-	-
Total	20,016,620	20,016,620	20,016,620	-	-
	, ,	, ,	, ,		
Total Resources	20,016,620	20,016,620	20,016,620	19,371,263	5,861,263
Expenditures					
Tanglewood Parks WiFi Improvements	175,000	175,000	-	175,000	-
Electrification of Fleet	485,320	485,320	-	300,000	185,320
Security Cameras at Recycling Centers	6,300	-	-	-	-
Photovoltaic Solar Projects	100,000	100,000	-	50,000	50,000
Tree Risk Mitigation at Parks	100,000	100,000	-	100,000	-
Multi-Purpose Agricultural Center - Additional F	5,000,000	5,000,000	-	4,500,000	500,000
LEDC Capital Maintenance	2,500,000	2,500,000	-	2,000,000	500,000
Highland Avenue Beautification	2,500,000	2,500,000	-	2,000,000	500,000
Economic Development Reserve	3,000,000	-	-	-	-
Economic Development Projects	3,500,000	1,950,000	-	-	1,950,000
Access Switch Replacement	1,900,000	1,900,000	-	1,900,000	-
Inflation Contingency	500,000	110,943	-	-	110,943
Ambulance	250,000	-	-	-	-
Smith Reynolds Airport ED Projects	-	4,000,000	-	2,000,000	2,000,000
FTCC LEAP ED Project	-	110,000	-	110,000	-
Urgent Repair Program	-	190,000	-	175,000	15,000
Employment Center Identification and		250,000		200,000	50,000
Strategy	_	230,000	_	200,000	30,000
Transfer to General Fund	-	6,300	6,300	-	-
Transfer to 2020 Pay-Go CPO	-	389,057	389,057	-	-
Transfer to Motor Vehicles CPO	-	250,000	250,000	-	-
Total	20,016,620	20,016,620	645,357	13,510,000	5,861,263
Estimated Fund Balance	-	-	19,371,263	5,861,263	-



Introduction

The Forsyth County Major Capital Improvements Program (CIP) represents a multiyear forecast of the County's capital needs. The CIP not only identifies capital projects but also the financing required for the projects and their impact on the operating budget. The County prepares a five-year CIP to function as a planning tool for capital improvements. The schedule of projects beyond the first year is subject to adjustments upon annual review by County staff and the Board of Commissioners. Future forecasts in the CIP serve the County by helping plan for capital repairs, replacements, and acquisitions which aids in financial planning to ensure the County's fiscal health and credit. Capital projects differ from annual operating expenses because they involve large dollar amounts, often require special financing, typically occur at irregular intervals, and involve the development of assets expected to last more than five years.

The County's CIP serves as a guide for the maintenance and acquisition of capital assets. It is an important management tool as it evaluates the effects of large capital costs on the County's operating budget and financial standing in terms of debt burden and capacity. The CIP is the result of an ongoing process by County officials to assess the need for major capital expenditures, to determine the feasibility of funding these projects and to establish an orderly plan for financing and implementing these projects to remain in compliance with Commissioner established financial policies. The entire CIP is not an adopted budget. Only the first year of the CIP (FY2023-2024) will become a part of the County's annual budget document if approved. Additionally, the CIP is not a static planning tool as it is evaluated annually and adjusted according to the County's goals and financial considerations.

Policies and Financial Strategies

The CIP helps the County manage capital expenditures to meet the following goals:

- 1. Eliminate hazards and risks to public health and safety
- 2. Promote economic development
- 3. Improve service effectiveness and efficiency
- 4. Maintain financial stability.

To achieve these goals, the following policies and financial strategies guide County staff in CIP development:

- A capital project is a physical asset with an initial cost greater than \$100,000 and a projected useful life greater than five-years or a non-recurring operating expenditure greater than \$50,000 directly related to service delivery. Capital assets may include infrastructure, buildings, vehicles, or information technology equipment and software. Planning and design costs associated with the request should be included in the projected costs when applicable.
- 2. Similar projects costing less than \$100,000 should not be lumped together to form a single project greater than \$100,000. Such smaller projects should be requested and/or included in the upcoming budget.
- 3. The term of any County debt issue should not exceed the useful life of the asset for which the debt is issued.
- 4. The capital program recognizes the borrowing limitation of the County to maintain fiscal stability including a AAA rating from rating agencies.
- 5. Requesting departments will search for all possible outside funding sources for CIP projects to offset County debt, including grants, private-partnerships, and intergovernmental agreements.
- 6. A financial analysis will accompany the CIP to illustrate the County's capacity to repay debt and identify the impact on financial indicators.
- 7. The County will attempt to use pay-as-you-go financing for assets with costs less than \$150,000.

Financing Options

The following is a list of financing options available to the County for consideration when funding the Forsyth County CIP. Included are the assumptions used in deciding on which funding option to use for a project.

- Long-term Financing includes General Obligation Bonds, 2/3rds Bonds, Limited Obligation Bonds (LOBS)
 - o General Obligation Bonds used for projects when voter approval is sought.

- This type of financing is generally used to fund projects for the public school system or community college;
- G.O. bonds require voter approval because the debt is secured by the taxing power of the County;
 and
- Typically have the lowest interest rates and twenty-year terms.
- 2/3rds Bonds a type of general obligation bond
 - Does not require voter approval; but
 - Can only be used when debt is reduced (principal only) from one year to the next.
- Limited Obligation Bonds (LOBS) used for essential projects where the project itself secures the financing.
 - A type of Installment Purchase Agreement;
 - Can either be short-term or long-term; and
 - Presents the best option for most of the County's current capital needs.
- **Short-term Financing** includes Lease Purchase or Short-term direct borrowing. Forsyth County has traditionally limited total short-term financing in a given year to less than \$1.5 million. Typically this type of financing is:
 - o For terms of five (5) years or less; and
 - o Used for capital items which typically exceed \$100,000 and have a relatively short useful life.
- Pay-Go Financing the use of current income or fund balance (savings).
 - Assigned capital funds represent money set aside each fiscal year for capital projects;
 - General Statute 159-18 allows counties to establish capital project funds for any capital purpose.
 However, once a capital project fund (Board adopted Pay-Go Plan) is established, funding is allowed according to the Pay-Go Plan;
 - Historically used for capital items which cost less than \$100,000. However, Forsyth County has used payas-you-go to fund up-fits to the Public Safety Center (\$2 million), additional funding for library projects (\$1.6 million), voting equipment (\$1.6 million), and most recently, the Kaleideum project (\$11.8 million);
 - Forsyth County's fund balance policy commits any excess of fund balance over 14% of the County's expenditures for capital projects; and
 - There is no debt associated with this funding.
- Sale or Exchange of Assets use the sale of assets towards replacing that asset, or other needs, if deemed appropriate.
- Other Participating Governments use where other governments have provided restricted funds to help fund any project.
- **Donations/Gifts** normally any donor or grantor specifies the uses for the donation.
- Certificates of Participation a type of installment purchase agreement
 - Typically have higher interest rates than GO bonds;
 - Debt is secured funds resulting from the project being financed and not the "full faith and credit" of the government; and
 - o Typically financed for ten- to twenty-year terms.

The Proposed Plan

The Plan contained herein is not an approved Plan. Final approval of any plan or project is subject to subsequent action by the Board of Commissioners. Some of the projects contemplated in this plan require long-term financing. On April 27, 2015, the Board of Commissioners amended its formal debt policy for the County to limit annual debt service to a raw 18% of the annual appropriations as shown in the budget ordinance. This simpler computation quickly allows the casual observer to see when debt capacity is getting near.

The Capital Improvement Plan as shown in the following pages attempts to adhere to this policy; however, a caveat to the debt policy is that the percentage is a function of numerator over denominator, therefore if the annually adopted budgets do not grow at least by the amounts shown in the Future Budget Projections, so that the denominator increases, there will be decisions to make on which projects are funded first.

Fiscal Year	2024	2025	2026	2027	2028	2029
Existing + Proposed CIP	15.32%	15.76%	15.32%	14.88%	14.20%	13.44%

The CIP is reviewed by the Commissioners periodically at briefing sessions, winter workshops, and the adoption of the annual budget.

The CIP consists of the following Sections:

- 1) Summary of All Projects Considered this section provides a summary of the capital improvement plan in table form. It outlines all of the projects requested by departments. The summary presents the estimated capital costs for each project by department, whether the project is in the proposed plan period, and whether or not a debt leveling plan would be recommended.
- 2) *Proposed Project by Year* this section looks at the proposed projects in terms of the year in which the project is to begin.
- 3) Annual Debt Service Requirements this section provides estimates of the annual cost of the projects in terms of debt service, related operating expenses, and offsetting revenues (if applicable).
- 4) *Individual Project Analysis* this section evaluates the impact of the CIP on the operating budget and the County's debt tolerance.

For the Capital Improvement Planning period for FY24 - FY29, the requested projects include total costs based on referenda with the amount included in the proposed plan period listing the amount of funding still to be either issued or realized through sale of property or operational savings. The total cost of the requested projects is \$339,816,019. There have been very preliminary discussions about a possible referendum for Winston-Salem/Forsyth County Schools, but the total amount that would be requested is not known at this point.

Key points of the Capital Plan include:

Source of Funding for Included Projects

GO Bonds	\$86,884,000
Limited Obligation Bonds	128,730,000
2/3rds Bonds	44,400,000
Grant	38,169,219
Pay-Go	27,421,088
Short-Term Financing	7,062,800
Miscellaneous	7,148,912
Total	<u>\$339,816,019</u>

The Capital Improvement Plan is not a stagnant document and changes and updates are constantly being made as priorities change and opportunities arise.

The following page provides an outline of the projects proposed for the planning period FY24 - FY29. All projects require final approval by the Board of Commissioners before moving forward.

Section 1 - Summary of All Projects Considered			
All Projects Considered	Total Project(s) Requested	Proposed in Plan	Debt Leveling Proposed
Winston-Salem/Forsyth County Schools - A successful 2016 referendum included \$350m for WSFCS. Plans were developed to issue the \$350m over four separate issuances in equal amounts of \$87.5m in FY17, FY19, FY21, and FY23. Projects include 4 new schools, 4 Replacement Schools, 4 Additions, 4 Renovations, Safety Improvements throughout the system, Technology Updates, Maintenance and Capital Improvements, and Inflation and Contingency costs. Remaining in the plan is a slightly reduced issuance in FY23 based on accelerated debt issuance in FY21.	350,000,000	74,384,000	x
\$65m for Forsyth Tech. Plans were developed to issue the \$65m over four separate issuances in equal amounts of \$16.25m in FY17, FY19, FY21, and FY23. Projects include Main Campus renovations, Oak Grove Center renovations, a Learning Commons, a Transportation Technology Center, and an Aviation Technology Facility. Remaining in the plan is a slightly reduced issuance in FY23 based on accelerated debt issuance in FY21.	65,000,000	12,500,000	х
Park System Development – A successful 2016 referendum included \$15m for County Parks. Plans were developed to issue the \$15m over four separate issuances in equal amounts of \$3,750,000 in FY17, FY19, FY21, and FY23. All debt has been issued with the accelerated debt issuance in FY21.	15,000,000	-	x
Winston-Salem/Forsyth County Schools - Capital Maintenance Plan (2/3rds Bonds) - funds ongoing life cycle replacements and repairs. Assumes \$8.5m issued in FY23, FY25, and FY27.	25,500,000	25,500,000	
Forsyth Technical Community College - Capital Maintenance Plan (2/3rds Bonds) - funds ongoing life cycle replacements and repairs. Assumes \$2.3 million issued in FY23, FY25, and FY27.	6,900,000	6,900,000	
County General Capital Maintenance - \$2 million in FY23, FY25, and FY27.	6,000,000	6,000,000	
Park System Capital Maintenance - \$2 million in FY23, FY25, and FY27.	6,000,000	6,000,000	
Court Facilities – Replace Hall of Justice to provide additional courtroom space and technology upgrades with new facility next to Forsyth County Government Center.	120,000,000	101,300,000	х
Kaleideum – Replace nature science museum with merger of the Children's Museum and SciWorks with a new facility at Merschell Plaza.	32,500,000	32,500,000	
Tanglewood Business Park – Develop business park off Idols Road in Clemmons. Funded with a combination of Pay-Go dollars, grants, and loans through the City/County Utilities Commission and the Clean Water Revolving Loan Fund.	13,850,000	7,062,800	
800 MHz Radio System Upgrade/Replacement - The County 800 MHz Radio System is a joint venture with the City of Winston-Salem purchased in 2002. Some infrastructure equipment and subscriber equipment is no longer being manufactured and technical support for the radios is no longer available. The City and County are upgrading to the P25 generation of radio infrastructure.	9,000,000	9,000,000	
Smith Reynolds Airport – The County assumed responsibility for governance and operation of Smith Reynolds Airport. Capital projects include improvements to runways, taxiways, hangars, and the terminal area. Funding is primarily grants from the FAA and NC DOT with some matching funds from local dollars. Also included in this plan is \$17 million of Limited Obligation bonds for a complete update of the main Terminal and other facilities at the airport as well as \$23 million from the State Capital Infrastructure Fund.	81,245,820	54,169,219	
Enterprise Resource Planning System – The County's Budget, Finance, and Human Resources software programs are in critical need of replacement due to support being eliminated for Performance Series (Finance) and updates to HRIS resulting in system errors which are frequently not discovered until immediately prior to payroll processes.	4,500,000	4,500,000	

735,495,820

339,816,019

Grand Total

Section 2 - Proposed Projects by Year

Project	Source	FY24	FY25	FY26	FY27	FY28	FY29
WSFC Schools	G.O. Bonds	\$ 74,380,000					
Forsyth Tech Community College	G.O. Bonds	\$ 12,500,000					
WSFCS Capital Maintenance	2/3rds Bonds	\$ 8,500,000		\$ 8,500,000		\$8,500,000	
FTCC Capital Maintenance	2/3rds Bonds	\$ 2,300,000		\$ 2,300,000		\$2,300,000	
Parks System Capital Maintenance	2/3rds Bonds	\$ 2,000,000		\$ 2,000,000		\$2,000,000	
County General Capital Maintenance	2/3rds Bonds	\$ 2,000,000		\$ 2,000,000		\$2,000,000	
Subtotal Long Term Financing		\$101,680,000		\$14,800,000		\$14,800,000	
Total by Year		\$101,680,000		\$14,800,000		\$14,800,000	

Section 3 - Annual Debt Service Requirements

Long Term Financing (Debt Service Costs)							
Proposed Projects:	Source	FY24	FY25	FY26	FY27	FY28	FY29
\$107.5m issued (2021)	G.O. Bonds	9,170,750	8,938,750	8,706,750	8,474,750	8,242,750	8,010,750
WSFC Schools - \$350m G.O. Bond - November 2016 (\$100.6m issued) FTCC Projects - \$65m G.O. Bond - November 2016 (\$20.0m issued) Parks - \$15m G.O. Bond - November 2016 (\$7.5m issued)							
\$14.8m issued (2021)	2/3rds Bonds	1,099,700	1,066,950	1,034,200	1,001,450	968,700	935,950
	WSFC Schools Capital Maintenance Program - \$8.5m FTCC Capital Maintenance Program - \$2.3m Parks System Capital Maintenance/ Development - \$2.0m County General Capital Maintenance Program - \$2.0m						
\$101.3m issued (2021)	LOBs/ Installment Purchase	7,805,327	7,785,276	7,692,280	7,505,214	7,310,322	7,087,339
		Court Faci	lities Replace/Rer	novate - \$101.3m	LOBS		
\$4.4m loan accepted (2019)	CWRF	349,020	329,188	324,442	319,695	314,949	310,203
_,	Idols Road re	egional Pump Sta	ation – \$4.4m loa	n from Clean Wa	ter Revolving Loa	n Fund	
\$12m issued (2021)	LOBs/ Installment Purchase	901,103	899,489	889,818	868,500	846,232	820,582
	Replacement/F	Renovation of Na	ature Science Mu	seum – \$32.5m p	roject (\$12m LOE	Bs issued)	
\$17m issued (2021)	LOBs/ Installment Purchase	1,223,603	1,221,412	1,208,279	1,179,331	1,149,093	1,114,263
		Termina	al Area Improvem	ents - \$17m proj	ect		
\$86.9m issued (2023)	G.O. Bonds	-	8,688,400	8,471,190	8,253,980	8,036,770	7,819,560
			50m G.O. Bond - N 5m G.O. Bond - N				
\$14.8m issued (2023)	2/3rds Bonds	-	1,480,000	1,443,000	1,406,000	1,369,000	1,332,000
	WSFC Schools Capital Maintenance Program - \$8.5m FTCC Capital Maintenance Program - \$2.3m Parks System Capital Maintenance/ Development - \$2.0m County General Capital Maintenance Program - \$2.0m						
\$14.8m issued (2025)	2/3rds Bonds	-	-	-	1,480,000	1,443,000	1,406,000
		FTCC C Parks System (ols Capital Mainte apital Maintenan Capital Maintena eral Capital Maint	ce Program - \$2.3 nce/ Developmer	8m nt - \$2.0m		
\$14.8m issued (2025)	2/3rds Bonds	-	-	-	-	1,480,000	1,443,000
	WSFC Schools Capital Maintenance Program - \$8.5m FTCC Capital Maintenance Program - \$2.3m Parks System Capital Maintenance/ Development - \$2.0m County General Capital Maintenance Program - \$2.0m						
	Total by Year	20,549,503	30,409,465	29,769,959	30,488,920	31,160,816	30,279,647

2024–2029 Major Capital Improvements Program - Future Projects Forsyth County, North Carolina

Section 4 - Individual Project Analysis

November 2016 Bond Referendum Projects

A successful referendum was passed in November 2016 for \$430 million that provided \$350,000,000 for Winston-Salem/Forsyth County Schools, \$65,000,000 for Forsyth Technical Community College, and \$15,000,000 for County Parks. This debt was to be issued over eight years, starting in January 2017, in equal installments. The first two issuances followed the equal installment plan. The third issuance included an accelerated issuance and as such, the debt for Parks has been fully issued.

The School System's projects include four new schools, four replacement schools, four additions, four renovations, and district wide projects that may include life cycle maintenance projects. A portion of the bond proceeds also go towards shoring up the capital maintenance fund for life cycle and regular maintenance projects.

Forsyth Tech's projects include Main Campus renovations, Oak Grove Center renovations, a Learning Commons, a Transportation Technology Center, and an Aviation Technology Facility.

Parks projects include renovations at the Tanglewood golf facilities, replacement of equipment at various parks, and plans for County parks.

A debt leveling plan of 2.9¢ was included in the FY18 Adopted budget to offset debt service requirements associated with this referendum. This has been done in the previous two bond referendums held in 2006 and 2008 and has proven to be very beneficial with leveling the required tax increases needed to cover debt costs. The FY22 Adopted Budget included an additional 2.6¢ increase to the tax rate, making the total debt leveling tax rate for this bond issuance 5.5¢. Original projections were that the debt leveling tax rate for this bond issuance would be 7.4¢.

Fiscal Year	2024	2025	2026	2027	2028	2029
Debt Service for FY21 Issue	8,438,750	8,277,500	8,116,250	7,955,000	7,793,750	8,600,000
Debt Service for FY23 Issue	-	-	10,750,000	10,481,250	10,212,500	9,943,750
Relating Operating Cost	184,927	556,978	564,523	572,219	580,069	589,342
Total General Fund Impact	\$8,623,677	\$8,834,478	\$19,432,773	\$19,008,469	\$18,586,319	\$19,133,092

Capital Maintenance Programs

The County has provided capital maintenance funding to Winston-Salem/Forsyth County Schools, Forsyth Technical Community College, and County facilities and Parks for several years in an effort to provide a consistent funding source for lifecycle projects such as boiler and roof replacements. Two-thirds bonds are issued every other year to provide \$8.5 million for capital repair and maintenance projects for Winston-Salem/Forsyth County Schools, \$2.3 million for Forsyth Technical Community College, \$2 million for County facilities, and \$2 million for County Parks.

Additionally, a \$1.735 million annual transfer from the General Fund is made to support Winston-Salem/Forsyth County Schools, but that is not included in the CIP as it is in the General Fund.

Fiscal Year	2024	2025	2026	2027	2028	2029
Debt Service for FY21 Issue	1,332,000	1,302,400	1,272,800	1,243,200	1,213,600	1,184,000
Debt Service for FY23 Issue	-	-	1,480,000	1,443,000	1,406,000	1,369,000
Debt Service for FY25 Issue	-	-	-	-	1,480,000	1,443,000
Total General Fund Impact	<u>\$1,332,000</u>	<u>\$1,302,400</u>	\$2,752,800	<u>\$2,686,200</u>	\$4,099,600	<u>\$3,996,000</u>

Court Facilities Replacement

The current court facility called the Hall of Justice was built in the 1970s. To accommodate growth and to incorporate more updated technological features, a request to either completely renovate or replace the Hall of Justice was made. After deliberation and consultation with interested stakeholders, the Board of Commissioners approved a \$115 million project to replace the Hall of Justice with a new facility. A parking deck was constructed in Fiscal Year 2020 as part of this project. Based on construction costs, the total issuance needed for the project was reduced.

Fiscal Year	2024	2025	2026	2027	2028	2029

2024–2029 Major Capital Improvements Program - Future Projects Forsyth County, North Carolina

Debt Service	7,805,327	7,785,276	7,692,280	7,505,214	7,310,322	7,087,339
Relating Operating Cost	-	750,000	768,750	787,969	803,514	819,366
Total General Fund Impact	<u>\$7,805,327</u>	<u>\$8,535,276</u>	<u>\$8,461,030</u>	\$8,293,183	<u>\$8,113,836</u>	<u>\$7,906,705</u>

Kaleideum

There was a merger between SciWorks, the nature science center in the County, and the Children's Museum effective July 1, 2016. As part of this merger, the plan is to move to one location in downtown Winston-Salem in Merschel Plaza and the groups have assumed a new name - Kaleideum. The original plan assumed that proceeds from asset sales would be used to fund the County's portion of the museum's funding plan. The cost of this project has increased and the sale of property has not been fully realized. On February 28, 2019, the Board of Commissioners approved increasing the scope of the project as well as financing through Limited Obligation Bonds if additional sales are not realized. As of May 2020, \$6.6 million had been realized through various sales of property, transfers from the General Fund, interest earnings, and a grant from the State. An additional \$2 million was committed by the City of Winston-Salem for the demolition of Merschel Plaza. Demolition has been completed. Construction of the new museum began in 2021 with a projected completion of the project by early 2023.

Fiscal Year	2024	2025	2026	2027	2028	2029
Debt Service	901,103	899,489	889,818	868,500	846,232	820,582
Total General Fund Impact	\$1,013,06 <u>3</u>	\$1,077,722	\$1,052,381	<u>\$1,027,041</u>	\$1,001,700	<u>\$976,359</u>

Tanglewood Business Park

County-owned property located in western Forsyth County was identified as a suitable location for a business park. The County began working on securing grant dollars from the Golden LEAF Foundation, the City/County Utilities Commission, and other means to assist with developing the infrastructure for business development.

Fiscal Year	2024	2025	2026	2027	2028	2029
Debt Service	300,541	296,269	291,997	287,726	283,454	279,182
Relating Operating Cost	-	-	-	-	-	-
Total General Fund Impact	\$304,81 <u>3</u>	\$300,541	<u>\$296,269</u>	<u>\$291,997</u>	<u>\$287,726</u>	<u>\$283,454</u>

Radio System Replacement

The County manages a 15 channel multi-site digitally trunked 800 MHz public safety radio system with eight tower sites that provides radio voice communications throughout the County for more than 3,700 public safety and non-public safety subscribers. This system was purchased in 2002 and support is no longer available and needs to be replaced in conjunction with the City of Winston-Salem. A consultant has been selected to provide the necessary development and oversight of the upgrade. The estimated share of the project cost for the County is \$9,000,000. The Board of Commissioners has reserved \$9,000,000 in the 2020 Radio System Upgrade CPO, primarily through the use of Pay-Go funding to fully fund estimated project costs.

Fiscal Year	2024	2025	2026	2027	2028	2029
Relating Operating Cost	300,000	300,000	300,000	300,000	300,000	300,000
Total General Fund Impact	<u>\$300,000</u>	<u>\$300,000</u>	\$300,000	<u>\$300,000</u>	\$300,000	<u>\$300,000</u>

Smith Reynolds Airport

The County assumed responsibility for governance and operation of Smith Reynolds Airport. Capital projects include improvements to runways, taxiways, hangars, and the terminal area. Funding consists primarily of grants from the FAA and NC DOT with some matching funds from local dollars. Also included in this plan is \$17 million of Limited Obligation bonds for a complete update of the main Terminal and other facilities at the airport. Lastly, Smith Reynolds Airport also received \$23 million from the State budget in Fiscal Year 2022.

Fiscal Year	2024	2025	2026	2027	2028	2029
Debt Service	1,223,603	1,221,412	1,208,279	1,179,331	1,149,093	1,114,263
Relating Operating Cost	300.000	300.000	300.000	300,000	300,000	300,000

2024–2029 Major Capital Improvements Program - Future Projects Forsyth County, North Carolina

Total General Fund Impact	\$1.523.603	\$1.521.412	\$1,508,279	\$1,479,331	\$1,449,093	\$1,414,263

Enterprise Resource Planning System

The County's Budget, Finance, and Human Resources software programs are in critical need of replacement due to support being eliminated for Performance Series (Finance) and updates to HRIS resulting in system errors which are frequently not discovered until immediately prior to payroll processes. Costs are anticipated to decrease after 2023 at the latest, once legacy systems are no longer operating concurrently.

Fiscal Year	2023	2024	2025	2026	2027	2028
Relating Operating Cost	555,662	382,178	383,534	384,382	385,264	396,455
Total General Fund Impact	<u>\$620,662</u>	\$382,178	<u>\$383,534</u>	<u>\$384,382</u>	<u>\$385,264</u>	\$396,455

Belews Lake Park

The County was provided the opportunity to develop a park in the northern part of Forsyth County around Belews Lake. The County has purchased land from Duke Energy for this park and has received funding through a North Carolina Land Water Fund grant and a Parks and Recreation Trust Fund grant. In addition to these funds, Pay-Go funding has been reserved for construction as well.

Fiscal Year	2023	2024	2025	2026	2027	2028
Relating Operating Cost	-	56,821	58,526	60,281	62,090	63,953
Total General Fund Impact	<u>\$620,662</u>	<u>\$555,662</u>	\$381,44 <u>6</u>	\$382,802	<u>\$383,650</u>	<u>\$384,532</u>



APPENDICES TABLE OF CONTENTS

A Brief History of Forsyth County

County Owned/Leased Facilities

Principal Taxpayers

Principal Employers

Ratio of Outstanding Debt

Property Assessed Values – All Overlapping Taxing Entities

Assessed Value of All Taxable Property

Property Tax Rates – All Overlapping Taxing Entities

Privilege License

Demographic Statistics

Tax Rate History

Alternate Service Level/Outside Agency Funding Requests

Fee Schedule

Forsyth County Map

A Brief History of Forsyth County

Forsyth County began as a Moravian settlement in 1753 when Bishop August Gottlieb Spangenberg acquired a hundred-thousand acre tract of land from Lord Granville, one of the lord proprietors of North Carolina. The Moravians called their land Wachovia after the Austrian estate of Count Nicholas Lewis von Zinzendorf, an early protector of the Moravian Church.

After the two settlements of Bethabara and Bethania were established, the Town of Salem was established in 1766 as the central town in Wachovia. Salem grew rapidly both as a religious center and as a center for crafts and trades.

In 1849, the North Carolina Legislature created the new county of Forsyth out of part of Stokes County. In 1851, the town of Winston was named as the County seat. The courthouse square was laid one mile north of Salem Square with plans for the streets of the two towns to run together.

Forsyth County was named in honor of Colonel Benjamin Forsyth, a respected landowner in Stokes County. Colonel Forsyth distinguished himself in heavy fighting during the war of 1812 at Odelltown, Canada, where he was mortally wounded.

COUNTY OWNED/LEASED FACILITIES

Downtown

Chestnut Street Parking Lot

Hall of Justice (Courts)

Law Enforcement Detention Center

Central Library (5th St.)

Forsyth County Government Center

Edward Hall

Forsyth County Public Safety Center, Church St.

East

Carver School Road Branch Library

Lansing Drive Facility

Kernersville Branch Library - 248 Harmon Lane

Kernersville Lake Park (Valley School Road-owned by Kernersville; land leased to County at no cost;

County paid all development costs)

Walkertown Branch Library

Walkertown Community Park

Triad Park

Crouse Road (Part of Triad Park)

Highland Avenue, Russell Avenue, MLK Drive Area

Malloy/Jordan East Winston Heritage Center Branch Library

Emergency Medical Services Building (5th Street)

Behavioral Health Plaza Buildings (owned by the County)

Public Health Building

Walter Marshall Social Services Building - Highland

Dental Clinic, 501 N. Cleveland Ave. (Lease)

Highland Avenue Behavioral Crisis Center

Liberty Street/Fairchild Drive - Aviation Drive

Fire Services

Public Safety Storage (old Fleet Maintenance Building)

Richard V. Linville General Services Complex

(houses Grounds, Maintenance, Automotive Services, and Custodial Services)

N.C. Cooperative Extension Service

Smith-Reynolds Airport (Owned by the County, operated by Airport Commission)

Bowen Boulevard Property

COUNTY OWNED/LEASED FACILITIES

Northern Forsyth County

Belews Lake Park

Horizons Park (Memorial Industrial School Road Between NC 8 and Red Bank Road)

Rural Hall Branch Library (University Parkway, Rural Hall)

Kaleideum North (Owned by the County, leased to Nature Science Center, Inc., Hanes Mill Road)

Springwood Care Home (Formerly Knollwood Hall - owned by the County, leased to Liberty Health Systems)

Sturmer Park

Forsyth County Youth Services Center (Sturmer Drive off Shattalon Drive @ University Parkway)

Willie "M" Home (Sturmer Park Circle)

Animal Shelter (Sturmer Park Circle)

Southeast

ARCA - Union Cross Road

Union Cross Park (Union Cross Road, just off New US 311)

EMS Satellite Station (Former Triangle Volunteer Fire Department Kernersville Rd.)

Southside

Southside Branch Library (Buchanan St. near Brewer Road - close to Parkland High School)

West

C.G. Hill Park (Balsom Road near Transou Road)

Clemmons Branch Library (US 158 adjacent to old Clemmons School Building)

Tanglewood Park

Joanie Moser Park

Lewisville Branch Library

Old 421 River Park (Yadkin Road @ Yadkin River)

Old Richmond Courthouse Site (Undeveloped - Payne Road off Donnaha Road)

Reynolda Manor Branch Library (Fairlawn Drive opposite Reynolda Manor Shopping Center)

"Old" Reynolda Manor Branch Library/Adult Outreach

Williams Road Park Site

EMS Satellite Station, Clemmons (Amp Drive)

Idols Road - Tanglewood Business Park

PRINCIPAL TAXPAYERS - FORSYTH COUNTY, NORTH CAROLINA

Fiscal Year Ended June 30, 2022

Julie 30, 2022		2021 Assessed	% of Total Assessed
<u>Taxpayer</u>	Type of Business	<u>Valuation</u>	<u>Valuation</u>
R. J. Reynolds Industries, Inc.	Tobacco, Foods, Petroleum and Transportation	\$1,063,900,118	2.47%
Duke Energy Corporation	Electric Utility	602,834,907	1.40%
Wells Fargo Bank NA	Banking	398,324,580	0.92%
Caterpillar, Inc.	Manufacturer	271,423,871	0.63%
Wexford Science & Technology	Real Estate Development	178,173,355	0.41%
Novant Health, Inc.	Medical	152,477,722	0.35%
JG Winston-Salem	Real Estate Management	147,578,047	0.34%
American Homes 4 Rent	Real Estate Management	143,603,570	0.33%
Firstkey Homes	Real Estate Management	121,898,348	0.28%
Winston Salem Healthcare	Real Estate Management	115,309,973	0.27%
		<u>\$3,195,524,491</u>	<u>7.40%</u>

PRINCIPAL EMPLOYERS - FORSYTH COUNTY, NORTH CAROLINA

Fiscal Year Ended 2022

<u>Employer</u>	*Number of <u>Employees</u>	% of Total County Employment
Atrium Health Wake Forest Baptist	18,570	10.3%
Novant Health	11,010	6.1%
Winston-Salem/Forsyth County School System	5,500	3.1%
Truist Bank	4,000	2.2%
Wells Fargo Bank	3,500	1.9%
Reynolds American	2,500	1.8%
Hanesbrand, Inc	2,400	1.3%
City of Winston-Salem	2,287	1.3%
Wake Forest University	2,270	1.3%
Forsyth County	2,127	1.2%
Total	<u>54,164</u>	<u>26.7%</u>

Sources: # of employees provided by the Greater Winston-Salem Chamber of Commerce, as reported by individual companies and institutions. County civilian labor force information used to calculate % of total employment provided by the North Carolina Employment Security Commission.

RATIOS OF OUTSTANDING DEBT BY TYPE

<u>Fiscal Year</u>	General Obligation <u>Bonds</u>	Bonded Debt as A % of Actual Taxable Value Of Property	Total Bonded <u>Debt Per Capita</u>
2013	506,841,054	1.47%	1,415.77
2014	467,559,237	1.42%	1,296.45
2015	492,044,964	1.53%	1,351.00
2016	452,707,749	1.38%	1,234.46
2017	543,957,057	1.62%	1,467.34
2018	503,677,229	1.41%	1,344.25
2019	595,792,576	1.63%	1,575.76
2020	550,875,637	1.47%	1,447.15
2021	649,080,268	1.69%	1,693.51
2022	597,184,121	1.39%	1,549.16

DIRECT & OVERLAPPING GOVERNMENTAL ACTIVITIES DEBT

As of June 30, 2022

	% Applicable to Forsyth County ^a	Debt Outstanding	Estimated Share Of Direct and Overlapping Debt
Debt repaid with property taxes			
City of Winston-Salem	100.00%	211,130,320	211,130,320
Town of Kernersville	97.00%	22,992,938	20,969,559
Town of Lewisville	100.00%	1,800,000	1,800,000
Town of King	10.00%	2,034,591	203,443
City of High Point	0.70%	136,681,223	925,389
Other Debt			
City of Winston-Salem	100.00%	160,588,215	160,588,215
City of High Point	0.70%	177,543,000	1,202,040
Subtotal, overlapping Debt			396,818,966
County Direct Debt			747,658,019

Total Direct & Overlapping Debt

\$1,144,476,985

Sources: Assessed value data used to estimate applicable percentages provided by the Forsyth County Tax Office.

Debt outstanding data provided by each governmental unit.

Notes: Overlapping governments are those that coincide, at least in part, with the geographic boundaries of the County. This schedule estimates the portion of the outstanding debt of those overlapping governments that is borne by the residents and businesses of Forsyth County. This process recognizes that, when considering the County's ability to issue and repay long-term debt, the entire debt burden borne by the residents and businesses should be taken into account. However, this does not imply that every taxpayer is a resident - and therefore responsible for repaying the debt - of each overlapping government.

^a For debt repaid with property taxes, the percentage of overlapping debt applicable is estimated using taxable assessed property values. Applicable percentages were estimated by determining the portion of another governmental unit's taxable assessed value which is within the County's boundaries and dividing it by each unit's total taxable assessed value. This approach was also used for the City of Winston-Salem's Other Debt.

PRIVILEGE LICENSES - FORSYTH COUNTY, NORTH CAROLINA

BEER & WINE

LICENSE YEAR MAY 1 - APRIL 30 NON TRANSFERABLE

BEER

OFF PREMISE \$5.00 ON PREMISE \$25.00

WINE

ON & OFF \$25.00

SPECIAL FIRE TAX DISTRICTS FUNDS

**Fire/Rescue Districts

		Est. Avail. Fund						Fund	
	FY21 Approp.	Balance at 5/01/2	FY21 <u>Tax Rate</u>	FY22 Req.	FY22 Recom.	FY22 Adopted	Tax Rate <u>Revenue</u>	Balance Approp.	Total Approp.
Beeson Cross Rds* (F)	321,496	8,247	.0950	.0950	.0950		359,439	8,247	367,686
Beeson Cross Rds SD	34,784	2,053	.0950	.0950	.0950		38,434	2,053	40,487
Belews Creek** (P)	422,207	10,458	.1100	.1100	.1100		460,502	10,458	470,960
City View* (P)	44,822	2,751	.1000	.1000	.1000		45,635	2,751	48,386
Clemmons** (F)	1,800,437	53,727	.0600	.0600	.0600		1,873,651	40,125	1,913,776
Forest Hill**	12,992	31	.1150	.1150	.1150		13,302	-	13,302
Griffith* (P)	154,290	1,527	.0650	.0650	.0650		175,806	1,527	177,333
Gumtree** (P)	73,077	804	.1000	.1000	.1000		85,905	804	86,709
Horneytown** (P)	328,308	8,701	.1500	.1500	.1500		376,112	8,701	384,813
King of Forsyth Co.** (F)	591,360	10,701	.0750	.0838	.0838		595,120	-	595,120
Lewisville** (F)	1,563,270	33,148	.0800	.0800	.0800		1,688,761	33,148	1,721,909
Mineral Springs** (P)	227,364	5,201	.1150	.1150	.1150		245,289	-	245,289
Min. Springs SD	8,974	-	.1150	.1150	.1150		9,451	-	9,451
Mt. Tabor** (F)	91,142	1,280	.0850	.0850	.0850		92,393	-	92,393
Old Richmond** (P)	463,975	8,389	.0950	.0950	.0950		515,336	8,330	523,666
Piney Grove* (F)	892,471	18,459	.1400	.1400	.1400		989,803	18,459	1,008,262
Rural Hall** (F)	535,690	36,956	.1100	.1100	.1000		525,630	23,500	549,130
Salem Chapel** (P)	121,884	1,530	.1200	.1109	.1109		111,547	1,530	113,077
South Fork* (F)	11,583	465	.0600	.0600	.0600		5,557	465	6,022
Talley's Crossing** (P)	210,180	1,538	.1000	.1000	.1000		229,694	1,538	231,232
Triangle*	123,126	8,057	.0920	.0848	.0848		122,535	1,869	124,404
Union Cross** (P)	348,523	10,166	.1200	.1200	.1200		384,255	10,166	394,421
Vienna* (F)	680,052	14,338	.0850	.0850	.0850		765,795	10,000	775,795
Walkertown** (P)	407,007	7,205	.1000	.1000	.1000		448,300	7,205	455,505
West Bend*	51,649	8,050	.0800	.0800	.0800		60,255	8,050	68,305
County Overlay	766,799	75,205	.0073	.0039	.0039		457,838	102,000	559,838
*Fire Protection District			(P) Part-Tim	e Employees				(F) 24 Ho	our Employees

SD = Service District

16 Advanced EMTs with Equipment 1,406,496 180,700 1,225,796 2 Paramedic FTOs with Equipment 288,661 - 0 288,661 2 8 2 8 6 6 1 2 8 2 8 6 6 1 2 8 2 8 6 6 1 2 8 2 8 6 6 1 2 8 2 8 6 6 1 2 8 2 8 6 6 1 2 8 2 8 6 6 1 2 8 2 8 6 6 1 2 8 2 8 6 6 1 2 8 2 8 6 6 1 2 8 2 8 6 6 1 2 8 2 8 6 6 1 2 8 2 8 6 6 1 2 8 2 8 6 6 1 2 8 2 8 2 8 2 2 2 2 3 6 8 6 2 2 2 3 6 8 6 2 2 2 3 6 8 6 2 2 2 3 6 8 6 2 2 2 3 6 8 6 2 2 2 3 6 8 6 2 2 3 2 3 6 2 2 3 3 3 5 7 7 2 2 3 6 8 6 2 2 3 3 3 5 7 7 2 2 3 6 8 6 2 2 3 3 3 5 7 7 2 2 3 6 8 6 2 2 3 3 3 5 7 7 2 3 3 3 3 7 7 2 3 3 3 7 7 2 3 3 3 7 7 2 3 3 3 7 7 2 3 3 3 7 7 2 3 3 3 7 7 2 3 3 3 7 7 2 3 3 3 7 7 2 3 3 3 3 7 2 3 3 3 3 3 3 3 3 3 3 3 3 3 3 3 3 3 3 3 3 3 3 3 3 3 3 3 3 3 3 3 3 3 3 3 3 3 3 3 3 3 3 3 3 3 3 3 3 3 3 3 3 3 3 3 3 3 3 3 3	Department	ASL Title	Expenditures	Revenues	Net County Dollars
Emergency Services 4 Equipment Technicians 3 Firefighters 201,433 207,433 1 Firefighters 311,967 227,610 34.357 217,610 34.357 217,610 34.357 217,610 34.357 217,610 34.357 217,610 34.357 217,610 34.357 217,610 34.357 217,610 34.357 217,610 34.357 217,610 34.357 217,610 34.357 217,610 34.357 217,610 34.357 217,610 34.357 217,610 34.357 217,610 34.357 217,610 34.357 217,610 34.357 217,610 34.357,710 34.3				180,700 -	
A Equipment Technicians 207,433 - 207,433 - 207,433 - 207,433 - 207,433 - 207,433 - 207,433 - 207,433 - 207,610 - 208,337 - 207,610 - 208,337 - 207,610 - 208,337 - 207,610 - 208,337 - 207,610 - 208,337 - 207,610 - 208,337 - 207,610 - 208,335,770 - 208,33		2 EMS Shift Supervisors with Equipment	236,862	-	236,862 *
BWC Live Streaming 80,000 - 80,000	Emergency Services	3 Firefighters Deputy Fire Marshal	321,967 183,846	183,846	94,357 -
Drones as First Responder Program 148,600 - 148,600 Expansion Continuation of Temporary Staffing in Permits 78,800 - 78,800 *		Strategies for Retention and Recruitmen	t 3,355,770	-	
Expansion 148,600 - 148,600 - 148,600 148,600		BWC Live Streaming	80,000	-	80,000
Continuation of Temporary Staffing in Permits Permits Permits 22,000 - 22,000 9111ive 22,000 - 22,000 1 Special Victims Investigator 116,693 - 81,720 1 Special Victims Investigator 239,622 - 239,622 8 FT Deputies for Evictions 239,622 - 239,622 8 FT Deputies for Field Services/Animal Services 1,157,488 - 1,157,488 Services Fleet/Vehicle Automatic License Plate Recognition 75,000 - 75,000 Shift Animal Care Officer to Sworn 22,257 - 22,257 Corporal 1 FT Deputy - Rural Hall 162,054 121,774 40,280 1 Cyber Crimes Investigator 116,693 - 116,693 - 116,693 1 Cyber Crimes Investigator 116,693 - 121,774 40,280 Subtotal 5,656,697 121,774 5,534,923 EAP Close Recycling Sites 30,2550 - 37,2550 FOCUS Replacement 540,000 243,000 297,000 Intercom Paging System 150,000 67,500 82,500 Aging Symposium 10,000 - 10,000 - 10,000 Playground 108,000 48,600 59,400 DSS 1 FT Sr. Social Work Program Manager - Children's Services Division 106,257 37,190 69,067 1 FT Social Worker - Adoptions 74,392 26,037 48,355 1 FT Social Worker - Adoptions 74,392 26,037 48,355 1 FT Social Worker - Adoptions 74,392 26,037 48,355 1 FT Social Worker - Adoptions 74,392 26,037 48,355 1 FT Social Worker - Adoptions 74,392 26,037 48,355 1 FT Social Worker - Adoptions 74,392 26,037 48,355 1 FT Social Worker - Adoptions 74,392 26,037 48,355 1 FT Social Worker - Adoptions 74,392 26,037 48,355 1 FT Social Worker - Adoptions 74,392 26,037 48,355 1 FT Social Worker - Adoptions 74,392 26,037 48,355 1 FT Social Worker - Adoptions 74,392 26,003 26,000 26,000 26,000			148,600	-	148,600 *
1 Special Victims Investigator 116,693 . 116,693 . 116,693 . 116,693 . 116,693 . 116,693 . 81,720 . 81,		Continuation of Temporary Staffing in	78,800	-	78,800 *
1 FT Assistant Director of Business Operations				-	
Operations			116,693	-	116,693
S FT Deputies for Field Services			81,720	-	81,720
Services 1,151,488 - 1,151,488 Fleet/Vehicle Automatic License Plate Recognition 75,000 - 75,000 75,000 75,000 75,000 75,000 75,000 75,000 75,000 75,000 75,000 75,000 75,000 75,000 75,000 75,000 75,000 75,000 75,000 75,000 75,000 75,000 75,000 75,000 75,000 75,000 75,000 75,000 75,000 75,000 75,000 75,000 75,000 75,000 75,000 75,000 75,000 75,000 75,000 75,000 75,000 75,000 75,000 75,000 75,000 75,000 75,000 75,000 75,000 75,000 75,000 75,000 75,000 75,000 75,000 75,000 75,000 75,000 75,000 75,000 75,000 75,000 75,000 75,000 75,000 75,000 75,000 75,000 75,000 75,000 75,000 75,000 75,000 75,000 75,000 75,000 75,000 75,000 75,000 75,000 75,000 7	Sheriff	2 FT Deputies for Evictions	239,622	-	239,622
Recognition		•	1,157,488	-	1,157,488
Corporal 1 FT Deputy - Rural Hall 162,054 121,774 40,280 1 Cyber Crimes Investigator 116,693 - 116,693 121,774 5,534,923 1 Cyber Crimes Investigator 116,693 - 116,693 121,774 5,534,923 1 Cyber Crimes Investigator 116,693 - 121,774 5,534,923 1 Cyber Crimes Investigator 116,693 - 121,774 5,534,923 1 Cyber Crimes Investigator 116,693 - 121,774 5,534,923 1 Cyber Crimes Investigator 1372,550 - 121,774 5,534,923 1 Cyber Crimes Investigator 1372,550 - 121,774 1372,550 - 121,775 1372,550 - 121,7550 1372,550 - 121,7550 - 121			75,000	-	75,000
Clyber Crimes Investigator Subtotal Sobstant So			22,257	-	22,257 *
EAP Close Recycling Sites Subtotal 5,656,697 121,774 5,534,923 EAP Close Recycling Sites (372,550) - (372,550) * FOCUS Replacement Intercom Paging System 540,000 243,000 297,000 * Aging Symposium Playground 10,000 67,500 82,500 * Aging Symposium Playground 108,000 48,600 59,400 DSS 1 FT Sr. Social Work Program Manager - Children's Services Division 106,257 37,190 69,067 * 1 FT Social Worker - Adoptions 1 FT Sr. Social Worker - Adoptions 1 FT Sr. Social Worker - Adoptions 2,547,922 1,820,953 726,969 * Medicaid Expansion Subtotal Subtotal Subtotal Subtotal 3,621,482 2,272,999 1,348,483 * Aging Services Shepherd's Center of Kernersville 12,000 12,000 12,000 * Aging Services Shepherd's Center of Winston-Salem 3,000 3,000 - 3,000 Public Health Specialists Upgrade 1 PT Soil and Water Conservationist to FT 227,288 - 227,288		1 FT Deputy - Rural Hall	162,054	121,774	40,280 *
Close Recycling Sites Subtotal (372,550) - (372,550)		_		-	
FOCUS Replacement 540,000 243,000 297,000 1ntercom Paging System 150,000 67,500 82,500 82,500 70,000 1ntercom Paging System 150,000 67,500 82,500 70,000				121,774	
FOCUS Replacement 540,000 243,000 297,000 Intercom Paging System 150,000 67,500 82,500 * Aging Symposium 10,000 - 10,000 Playground 108,000 48,600 59,400 DSS 1 FT Sr. Social Work Program Manager - Children's Services Division 106,257 37,190 69,067 * 1 FT Social Worker - Adoptions 74,392 26,037 48,355 1 FT Sr. Social Worker 84,911 29,719 55,192 Medicaid Expansion 2,547,922 1,820,953 726,969 * Subtotal 3,621,482 2,272,999 1,348,483 Senior Services 25,000 25,000 Shepherd's Center of Kernersville 12,000 - 12,000 Aging Services Subtotal 40,000 - 3,000 Public Health 3 Environmental Health Specialists 227,288 - 227,288 * Subtotal 227,288 - 227,288 *	EAP	-		-	
Intercom Paging System 150,000 67,500 82,500 * Aging Symposium 10,000 - 10,000 10,000 - 10,000 108,000 48,600 59,400 * 108,000 48,600 59,400 * 108,000 48,600 59,400 * 106,257 37,190 69,067 * 106,257 37,190 69,067 * 106,257 37,190 69,067 * 106,257 37,190 69,067 * 106,257 37,190 69,067 * 106,257 37,190 69,067 * 106,257 37,190 69,067 * 106,257 37,190 69,067 * 106,257 37,190 69,067 * 106,257 37,190 69,067 * 106,257 37,190 69,067 * 106,257 37,190 69,067 * 106,257 37,190 69,067 * 106,257 17,190 1				242 000	
Aging Symposium 10,000 - 10,000 Playground 108,000 48,600 59,400 DSS					
Playground 108,000 48,600 59,400		0 0 .		07,500	
DSS				48 600	
Children's Services Division 1 FT Social Worker - Adoptions 1 FT Social Worker - Adoptions 1 FT Sr. Social Worker 84,911 29,719 55,192 Medicaid Expansion 2,547,922 1,820,953 726,969 * Subtotal 3,621,482 2,272,999 1,348,483 Senior Services 25,000 Shepherd's Center of Kernersville 12,000 - 25,000 Shepherd's Center of Winston-Salem 3,000 - 3,000 Shepherd's Center of Winston-Salem 20,000 - 3,000 - 3,000 - 40,000 - Public Health Specialists 227,288 - 227,288 - 227,288 NC Cooperative Extension NC Cooperative Extension Conservationist to FT			100,000	40,000	33,400
1 FT Sr. Social Worker	DSS		106,257	37,190	69,067 *
Medicaid Expansion 2,547,922 1,820,953 726,969 *		1 FT Social Worker - Adoptions	74,392	26,037	48,355
Medicaid Expansion 2,547,922 1,820,953 726,969 *		•			
Subtotal 3,621,482 2,272,999 1,348,483 Senior Services 25,000 25,000 Shepherd's Center of Kernersville 12,000 - 12,000 Aging Services Shepherd's Center of Winston-Salem 3,000 - 3,000 Shepherd's Center of Winston-Salem 3,000 - 40,000 Public Health 3 Environmental Health Specialists 227,288 - 227,288 Subtotal 227,288 - 227,288 NC Cooperative Extension 32,449 - 32,449 - 32,449 Conservationist to FT 32,449 Conservati		Medicaid Expansion			
Senior Services 25,000 25,000 Shepherd's Center of Kernersville 12,000 - 12,000 Aging Services Shepherd's Center of Winston-Salem 3,000 - 3,000 Shepherd's Center of Winston-Salem 3,000 - 40,000 Public Health 3 Environmental Health Specialists 227,288 - 227,288 * Subtotal 227,288 - 227,288 NC Cooperative Extension 32,449 - 32,449 - 32,449 - 32,449 - 32,449 -					
Aging Services Shepherd's Center of Kernersville 12,000 - 12,000 Shepherd's Center of Winston-Salem 3,000 - 3,000 Subtotal 40,000 - 40,000 Public Health 3 Environmental Health Specialists 227,288 - 227,288 NC Cooperative Extension Upgrade 1 PT Soil and Water Conservationist to FT 32,449 Subtotal 227,288 Conservationist to FT		Senior Services	25,000		25,000
Shepherd's Center of Winston-Salem 3,000 - 3,000				-	
Public Health 3 Environmental Health Specialists Subtotal 227,288 227,288 227,288 227,288 Upgrade 1 PT Soil and Water Conservationist to FT 32,449 32,449	Aging Services	Shepherd's Center of Winston-Salem	3,000	-	3,000
Public Health 3 Environmental Health Specialists Subtotal 227,288 227,288 227,288 227,288 Upgrade 1 PT Soil and Water Conservationist to FT 32,449 32,449		Subtota	40,000	-	40,000
NC Cooperative Extension Conservationist to FT Subtotal 227,288 - 227,288 Subtotal 227,288 - 227,288 - 32,449 - 32,449	Dublic Health			-	
Upgrade 1 PT Soil and Water NC Cooperative Extension Conservationist to FT 32,449 - 32,449	Public Health	-		-	
·	NC Cooperative Extension			-	
	•		32,449	-	32,449

Department	ASL Title		Expenditures	Revenues	Net County Dollars
Parks	Tanglewood Park - Yadkin Rive Trail Wetland Overlook	er Nature	175,000	-	175,000
		Subtotal	175,000	-	175,000
CED	Greater Winston-Salem, Inc.		115,000	-	115,000
CED		Subtotal	115,000	-	115,000
Human Resources	Forsyth County Strategies for Recruitment and Retention		2,852,375	-	2,852,375
		Subtotal	2,852,375	-	2,852,375
Tax	Spatialest Subscription		36,000	-	36,000
lax		Subtotal	36,000	-	36,000
Total of Non-Special A	ppropriation Alternate Service Level	Requests	15,029,006	2,986,929	12,042,077

^{*} County Manager recommends funding or partially funding

Department	ASL Title	Expenditures	Revenues	Net County Dollars
	1Love Festival	50,000	-	50,000
	Arts Council	170,000	-	170,000
	Children's Law Center	75,000	-	75,000
	Crosby Scholars Community Partnership	100,000	-	100,000
	Crossnore Communities for Children	126,000	-	126,000
	Eliza's Helping Hands	15,000	-	15,000
	Experiment in Self-Reliance - IDA	70,000	-	70,000
	Experiment in Self-Reliance - Operating	82,500	-	82,500
	FaithHealth Chaplaincy	45,000	-	45,000
	Forever a Dancer	35,000	-	35,000
	Good Stuff	2,000,000	-	2,000,000
	HARRY Veterans Community Outreach Services	75,000	-	75,000
	iCan House Services, Inc.	28,300	_	28,300
	Kaleideum	275,000	_	275,000
	Kernersville Auto Museum	15,000	_	15,000
	Living is Finally Enjoyable W-S, Inc.	250,100	_	250,100
	Memorial Industrial Community	,		
	Development Corporation	75,000	-	75,000
	Neighborhood's Hands	150,000	-	150,000
Special Appropriations	Neighbors for Better Neighborhoods	135,000	-	135,000
	North Carolina Black Repertory Company	75,000	-	75,000
	Old Salem, Inc.	120,000	-	120,000
	Piedmont Triad Regional Development Corporation	3,000,000	-	3,000,000
	Reynolda House	50,000	_	50,000
	, RiverRun Film Festival	15,000	-	15,000
	Southeastern Center for Contempory Art	25,000	-	25,000
	The Conservation Fund	45,000	-	45,000
	The Eye Bank of North Carolina	500,000	-	500,000
	The Twenty, Inc.	150,000	-	150,000
	Triad Minority and Women's Business Expo	15,000	-	15,000
	United Health Centers	1,500,000	_	1,500,000
	United Way of Forsyth County - Housing			
	Matters	30,000	-	30,000
	United Way of Forsyth County - Partnership for Prosperity	50,000	-	50,000
	Whole Man Ministries of NC	179,000	-	179,000
	Winston-Salem Industries for the Blind	65,000	-	65,000
	Subtotal	9,590,900	-	9,590,900
Total All Alto	ernate Service Level Requests	24,619,906	2,986,929	21,632,977

Title of ASL: EMS Operations – 16 Advanced EMTs and Two Ambulances

Net County Dollars	\$1,225,796
Revenue	\$180,700
Expenditure	\$1,406,496

Description of Request:

The EMS Division of the Emergency Services Department is requesting 16 Advanced EMT positions and two ambulances (eight positions in July & eight positions in January). These positions will assist with decreasing EMS response workload. It will also facilitate moving four paramedics to training to provide in-service, Quality Management, new hire onboarding, initial training courses with Forsyth Technical Community College and other functions to support field staff.

Adding half of this request in July will allow for hiring to match the FTCC fall AEMT class, and then adding the other eight in January will facilitate placing them in the spring FTCC AEMT class.

Manager's Recommendation:

Title of ASL: EMS Operations – Two Paramedic FTOs and Emergency Vehicle

Net County Dollars	\$228,661
Revenue	\$-
Expenditure	\$228,661

Description of Request:

The EMS Division of the Emergency Services Department is requesting 2 Paramedic FTO positions and 1 QRV Emergency Vehicle. With the shortage of paramedics, it is not possible operationally to ensure advanced life support care at the paramedic level to the patients requiring such care with all paramedics and FTOs on ambulances. This request will allow the FTOs, who also serve in the acting supervisor role as needed, to staff QRV response vehicles, which will help to ensure availability of paramedic level care to support the increased number of basic life support ambulances in the system.

EMS holds emergency calls, utilizes mutual aid from neighboring counties and relies heavily on the franchise ambulance system to help with EMS call volume. This is not a sustainable effort, as the workload is too heavy on staff and equipment. The EMS UHU goal is .450, which will require additional PCNs and vehicles.

Manager's Recommendation:

Title of ASL: EMS Operations – Two EMS Shift Supervisors and QRV Emergency Response Vehicle

Net County Dollars	\$310,394
Revenue	\$-
Expenditure	\$310,394

Description of Request:

The Emergency Services Department is requesting two EMS Shift Supervisor positions to support peak call volume periods and a QRV Emergency Response vehicle to improve supervisory coverage across the county as well as the span of control per supervisor. Shift supervisors respond to high consequence EMS incidents to provide management and support, and are responsible for shift training, providing direct supervision and performance review, and more. These positions will also help to decrease the response role of the Shift Captain who is responsible for the overall EMS system management.

EMS UHU goal is .450, which will require additional PCNs and vehicles. EMS holds emergency calls, utilizes mutual aid from neighboring counties and relies heavily on the franchise ambulance system to help with EMS call volume. This is not a sustainable effort, as the workload is too heavy on staff and equipment.

Manager's Recommendation:

Title of ASL: EMS Logistics – Four Emergency Services Equipment Technicians

Expenditure	\$207,433
Revenue	\$-
Net County Dollars	\$207,433

Description of Request:

The Emergency Services Department is requesting four Emergency Services Equipment Technicians. These positions manage all Logistic operations for the department and are the primary support to EMS and fire operations; currently the Operations Manager does logistics. They will be maintaining and ordering equipment, ensuring all apparatus have supplies, managing fleet, and more, to ensure emergency response operations are not interrupted. Adding these positions will provide needed services to the fire division.

EMS UHU goal is .450, which will require additional PCNs and vehicles. Equipment technicians play a critical support role to operations. Resupply of ambulances and ensuring mechanical downtime is minimized is a critical component to workload. An ambulance out-of-service translates to other units having to take on more workload to make up for the absence and may also mean a unit is not available to respond to an emergency event. EMS holds emergency calls, utilizes mutual aid from neighboring counties and relies heavily on the franchise ambulance system to help with EMS call volume. This is not a sustainable effort, as the workload is too heavy on staff and equipment.

Manager's Recommendation:

<u>Title of ASL</u>: Fire Suppression – Firefighters

Revenue	\$227,610
Net County Dollars	\$94,357

Description of Request:

The Fire Services Division of the Emergency Services Department is requesting three additional Firefighter positions for FY24 to increase 09 staffing. Adding the Firefighter positions directly responds to the recommendations of the 2016 County Fire Services Study and 2021 Chief's Council survey to have the suppression program work toward providing three identical response units with four personnel on each. During the recent fire services study, it was identified that our county fire departments do not have the correct levels of staffing for call volume, which has resulted in declining volunteer membership. To correct this issue the county departments are adding part-time staffing, which does not cover the large numbers of personnel that a fire scene or complex incident requires. We were thus approved for the county to fill this void with a county fire resource. This expansion would provide two personnel on two units, three personnel on one unit, and a roaming shift supervisor who is able to respond to incidents as well as respond to supervisory needs with the three other response units.

This increase in staffing and addition of county resources has changed our deployment model to align with the stated goal of covering 80% of county residents within a 10-minute response time. The creation of these three Firefighter positions will allow us to continue to align our services provided by adding additional manpower to work towards meeting the fire chief's requested goal of three identical response trucks with four personnel assigned to each. This request supports the methodical approach of building up the fire department support program to answer to the requests of the county volunteer fire departments for additional support, due to a lack of personnel responding to incidents. This would overall strengthen the public safety aspect of Forsyth County service delivery, without placing a burden on every fire tax district financially, as well as place high level fire personnel on the scene in enough time to assist in mitigating emergency incidents. It would also allow the current shift supervisor position to move from a truck assignment to an assignment that would allow them to supervise their shift. Currently the shift supervisor position is assigned to one of the three response trucks, making it difficult to supervise their shift personnel on the remaining two response trucks located in different areas of the county. This is an expansion of previous staffing increases and would continue to build the fire resource program so that emergency incidents have adequate response personnel and county personnel are adequately supervised.

Manager's I	Recommendation:

Title of ASL: Fire Prevention – Deputy Fire Marshal

Expenditure	\$183,846	
Revenue	\$183,846	
Net County Dollars	\$-	

Description of Request:

The Fire Services Division of the Emergency Services Department is requesting a Deputy Fire Marshal. This position would assist with direct supervision and continual training of Fire Prevention staff and assist with the increasing workload.

Fire Prevention continues to see an increase in workload in three areas: inspections, plans review, and fire investigations. Due to other priorities, the current County Fire Marshal has limited time to provide direct management, training, and review to the current Fire Prevention staff. This has been identified as a weakness as observed by the lack of needed training and incidents where complex issues were not discovered until later.

The Deputy Fire Marshal was historically filled for an extended period and there was greater staff work performance during that period. Fire Prevention plans to use the return of this position to devote more time to plan review issues, provide more direct management in fire inspections, and improve communication with other agencies and developers.

Manager's Recommendation:

Title of ASL: Strategies for LEDC Retention/Recruitment

Revenue	\$-	
Net County Dollars	\$3,355,770	

Description of Request:

The Sheriff's Office is requesting the following strategies to improve staffing levels at the Forsyth County Law Enforcement Detention Center (LEDC). As of May 5, 2023, there were 109 vacancies in the LEDC, or a vacancy rate of 44% in the Division. The following items can be applied separately or as a combined strategy.

Retention/Recruitment Strategies:

In-House Detention Officer Certification Program (DOCC) – 1 Sergeant position	\$ 101,510
Detention Special Response Team (SRT) Supplement Increase	\$ 31,000
Referral Bonus for LEDC/Detention Officers	\$ 50,000
Police Benevolent Association membership for Detention Officers	\$ 61,100
Additional \$3.00 per hour temporary supplement to boost Detention Officer	
Salaries (9 pay periods starting this summer)	\$ 424,160
Increase the experience/education/military hiring incentive from 1% to 2% (with	
30% combined maximum), matching what Guilford County is offering; existing	
employees would get the education only adjustment	\$ 2,113,000
Continue \$5,000 signing bonus for Detention Staff - Recruitment Program	
approved by BOCC 9/22/22	\$ 575,000

Total Cost:	ć	3.355.	770
TOTAL COST.	3	3.333.	. / / \

Manager's Recommendation:

Title of ASL: Body Worn Camera Live Stream

Revenue Net County Dollars	\$-
Expenditure	\$80,000
Revenue	\$-

Description of Request:

The Sheriff's Office is requesting the addition of a Live streaming option for all body-worm cameras. Live streaming will enhance the value of the body-worn cameras by providing real-time information to officers and supervisors in the field. This will allow for better decision making, more effective policing and improve safety for deputies and will provide an additional layer of safety for officers and citizens. Interactions with the public can be monitored by Supervision and Supervision can intervene if needed. This will help to provide a more accurate and comprehensive record of events for use in investigations, court proceedings, and other legal proceedings.

Manager's Recommendation:

Title of ASL: Expand Drone as First Responder Program

Net County Dollars	\$148,600	
Revenue	\$0	
Expenditure	\$148,600	

Description of Request:

The Sheriff's Office is requesting to expand the Drone as a First Responder (DaFR) program. The department believes it has the potential to revolutionize the way that the Sheriff's Office responds to emergency situations. This technology has the potential to provide officers with real-time data to better assess the situation and take the necessary action and could also reduce the amount of time spent responding to calls and increase officer safety. Drones can also be used to monitor large crowds and help identify suspicious activity. This could help reduce the number of false alarms and increase the accuracy of police response.

Manager's Recommendation:

Title of ASL: Continuation of Temporary Staffing in Permits Unit

Net County Dollars	\$78,800	
Revenue	\$-	
Expenditure	\$78,800	

Description of Request:

The Sheriff's Office is requesting to continue a contract for temporary staffing in Records/Pistol Permits. In March 2023, the NC legislature voted to eliminate the pistol permit system in North Carolina that required Sheriffs to perform character evaluations and criminal history checks of pistol applicants. The Sheriff's Office used contracted staff for pistol permits in 2015 through 2018, and again in 2022 and FY23.

In FY15, the temporary staffing contract amount was \$11,297. It increased to \$62,400 in FY18, and to \$76,300 in FY23. The current agreement, approved by the Forsyth County Commissioners in April 2022, runs through FY24, is for two positions, at a contract amount of \$78,800.

The Sheriff's Office believes these two positions are necessary, even with the pistol permit requirements ending, to continue the work necessary for concealed carry applications and for general purpose fingerprinting.

Manager'	s Recommena	lation:

<u>Title of ASL</u>: Live911 Expansion

Expenditure	\$30,000	
Revenue	\$-	
Net County Dollars	\$30,000	

Description of Request:

The Sheriff's Office is requesting to expand the Live911 licensing. The Sheriff's Office currently has 30
Live911 licenses through June 30, 2023. While funds to continue five licenses are included in the budget
this ASL expands this service to 25 licenses. Live911 allows responding officers to hear the 911 caller while
in-route to the scene. This provides essential and live information, which is critical when the officer arrives

Manager's Recommendation:

Title of ASL: 1 Special Victims Investigator

Net County Dollars	\$116,693	
Revenue	\$0	
Expenditure	\$116,693	

Description of Request:

The Sheriff's Office is requesting the addition of one FT deputy position to be trained in the latest investigative techniques for Sexual assault crimes, such as DNA analysis, evidence collection and interviews. The number of sex offense cases has increased 77% since 2017. Sexual assault is a devastating crime that can have long-lasting and far-reaching impacts on the victim. A dedicated sexual assault investigator can provide essential expertise and resources to investigate sexual assault cases. An investigator trained in the latest investigative techniques can provide victims with the necessary support and resources needed to navigate the criminal justice system. Additionally, an investigator can also serve as a liaison between the victim and the prosecutor. By having a dedicated sexual assault investigator, victims can be assured that their case will be appropriately and thoroughly investigated, and that their rights will be respected throughout the process.

Manager's Recommendation:

Title of ASL: 1 FT Assistant Director of Business Operations

Expenditure	\$81,720
Revenue	\$-
Net County Dollars	\$81,720

Description of Request:

The Sheriff's Office is requesting a part-time Compliance Analyst be changed to a full-time Assistant Director of Business Operations. Currently, fiscal staff only has the capacity to manage existing annual grants, but not any competitive grants. The Sheriff's Office has been unable to successfully fill the part-time position and as a result, many grant opportunities cannot be managed. The size of the agency has grown significantly and managing grants has become more complex. Since May 2014, the number of agency positions has increased by nearly 20%. The agency budget has increased by nearly 70% and the number of contracts and projects has increased dramatically. This position would be dedicated to identifying grants, completing applications, completing draft Governing Body items, completing acceptance process, tracking/reporting awarded grants and closing out grants.

Manager's Recommendation:

<u>Title of ASL</u>: Two Full-Time Deputies for Evictions

Net County Dollars	\$239,622	
Revenue	\$0	
Expenditure \$239,622		

Description of Request:

The Sheriff's Office is requesting two full-time deputies assigned to the Evictions Unit to handle over 1,000
Summary Ejectments per month or Writs of Possession (Evictions). This is an average of between 250 and
400 per month, and the Sheriff's Office believes the current staff of two FT employees is insufficient for
the workload.

Manager's Recommendation:

Title of ASL: Eight Full-Time Deputies for Field Services

Expenditure	\$1,157,488
Revenue	\$0
Net County Dollars	\$1,157,488

Description of Request:

The Sheriff's Office is requesting eight new positions to support increased population, Drone operations, and water incidents near lakes/rivers (including new County parks). Over the past 17 months (July 2021 - Nov. 2022), the Calls for Service volume has increased to over 1,000 calls per month on average with response times remaining extremely high at 463.72 minutes or 7.73 hours. Additionally, the quantity of "000" events (a Call for Service is received yet no available unit is available to respond) has averaged 140.47 times a month, and the average quantity of reports and investigations completed by an Animal Service Division officer is more than double to that of a Field Service Division officer.

Manager's Recommendation:

Title of ASL: Automatic License Plate Recognition

Net County Dollars	\$75,000
Revenue	\$-
Expenditure \$75,000	

Description of Request:

The Sheriff's Office is requesting to add Automatic License Plate Recognition (ALPR) software to vehicles. This software is an important tool that can be used to enhance law enforcement activities and improve public safety. ALPR software provides law enforcement with the ability to identify vehicles quickly and accurately by scanning and capturing license plate numbers. This helps law enforcement identify stolen vehicles and other vehicles associated with criminal activity, as well as identify vehicles that may be involved in traffic violations or other violations of the law. ALPR software also assists with locating missing persons, as the license plates of vehicles associated with the missing persons can be scanned and tracked.

Manager's Recommendation:

Title of ASL: Shift Animal Care Officer to Sworn Corporal

Expenditure	\$22,257
Revenue	\$-
Net County Dollars	\$22,257

Description of Request:

The Sheriff's Office is requesting to reclass an animal Care Officer to a Sworn position due to the amount and scope of work. The Corporal position is needed as there are times when no Animal Service Division (ASD) supervisor is working, leaving ASD officers with no direct supervisor to oversee their performance.

Based on current service and operating needs a working supervisor position and additional deputy positions are needed. Over the past 17 months (July 2021 - Nov. 2022), the average quantity of reports and investigations completed by an ASD officer is more than double that of a Field Service Division (FSD) officer. North Carolina law requires additional follow-ups be performed within specified time frames. This additional sworn position would help to ensure that these laws and regulations are performed within the specified time frame.

Manager's	Recommend	ation:
-----------	-----------	--------

Title of ASL: One Full-Time Deputy - Rural Hall

Net County Dollars	\$40,280
Revenue	\$121,774
Expenditure	\$162,054

Description of Request:

The Sheriff's Office is requesting the addition of one full-time deputy position to assist with the current case load in Rural Hall. The Sheriff's Office proposes a first-year contribution by the Town of Rural Hall of \$56,270 and proposes to use Forfeiture Funds for the position's first year equipment costs. Currently, two deputies provide coverage 11 am to 11 pm, 7 days a week. The Town of Rural Hall would like to increase the number of deputies by 1 to increase law enforcement coverage earlier in the morning and increase coverage during the weekday, especially for handling morning business and school's traffic.

Manager's Recommendation:

Title of ASL: One Cyber Crimes Investigator (1 Deputy)

Net County Dollars	\$116,693
Revenue	\$-
Expenditure	\$116,693

Description of Request:

The Sheriff's Office is requesting the addition of one Full-Time Deputy Position to help identify, investigate, and prevent cybercrime. The Cybercrime investigator will have the specialized skills and knowledge to investigate cybercrime and protect organizations, individuals, and governments from malicious actors. They will be trained to use a variety of tools and techniques to investigate cybercrime and identify possible vulnerabilities before they can be exploited. A cybercrime investigator will also help the Sheriff's Office and Forsyth County government more broadly to understand the risk of cybercrime and develop effective strategies to prevent.

Manager's Recommendation:

ENVIRONMENTAL ASSISTANCE & PROTECTION

Title of ASL: Closing Recycling Sites

Expenditure	(\$372,550)	
Revenue	Ş- 	
Net County Dollars	(\$372,550)	

Description of Request:

This Alternate Service Level request demonstrates the FY24 cost savings realized with closing the three (3) County recycling sites (Hanes Mill Rd.; Kernersville; Pfafftown). The table below shows the increase in costs that have occurred since Waste Management took over operations from the City of Winston-Salem in the fourth quarter of FY22. Additionally, the Town of Kernersville is proposing a \$12,000 annual lease payment effective in FY24.

	FY20	FY21	FY22	FY23	FY24 BGT
Q1	44,929.95	38,371.19	38,619.94	79,419.15	
Q2	52,356.97	57,637.21	26,861.66	85,570.24	
Q3	43,492.90	44,493.20	25,111.16	62,126.81	
Q4	44,376.54	42,507.69	80,706.29	66,902.76	360,000.00
	\$185,156.36	\$183,009.29	\$171,299.05	\$294,018.96	\$360,000.00
		-1.2%	-6.4%	71.6%	22.4%

City of W-S Waste Mgmt 4Q Estimate

Cost Savings:

Other Contractual Services: (\$360,000)
Payments to Other Agencies: (\$12,000)
Purchased Services: (\$550)

The FY24 Recommended Budget includes funding the recycling sites.

Manager's Recommendation:

Title of ASL: FOCUS Replacement

Net County Dollars	\$270,000
Revenue	\$270,000
Expenditure	\$540,000

Description of Request:

FOCUS is 20 years old and is tied to our current HRIS system which is slated to be retired this year. It can not be programmed / upgraded to interface directly with any 3rd party systems due to severe technological limitations and age. Multiple modules within FOCUS have already been retired and have been replaced with newer 3rd party cloud systems. The backend database hardware that supports this application will be decommissioned due to it's age, cost and relevance making this software impossible to continue as an on-premises solution. The FOCUS architecture does not align with the County's current strategic IT direction by allowing access to data anywhere at any time. FOCUS lacks the ability to integrate with new technologies.

This request is for a line item to begin an RFP process to seek an enterprise software solution specific to Health and Human Services Agencies to replace the current FOCUS/FCI database system. DSS hopes to find a solutions that offers software that is right out of the box, a family of low code/no code, commercial off-the-shelf solutions adaptable to DSS business processes and terminology. Additional benefits would include end-user access to multiple existing data systems through the main Central Index to obtain data and perform real time casework activity tracking including the creation and completion of forms required by policy in each of the social work program areas.

Title of ASL: Intercom Paging System

Expenditure	\$150,000
Revenue	\$67,500
Net County Dollars	\$82,500

Description of Request:

Currently, there is no existing system for building-wide paging that is consistent and reliable. Since the removal of the Cisco Phone system, Yealink desk phones have been used for this purpose, but frequently phones are offline from the paging and staff cannot hear pages. This brings a higher level of risk in the event of an emergency (fire, active shooter, etc.) to staff and clientele in the building. Estimate is from General Services and Projected PH invoicing for similar system.

Manager's Recommendation:

Title of ASL: Aging Symposium

Expenditure	\$10,000	
Revenue	\$-	
Net County Dollars	\$10,000	

Description of Request:

The NCDHHS' 2021 Aging Profile indicates a projected growth in population for Forsyth County between 2021 and 2041 of 16%. However, it also projects a 23% increase for adults aged 60+ and an 86% increase in those aged 85+. Our county's current resources will be insufficient to meet the needs of this rapidly expanding segment of our residents. Key to preparing for this growth are three strategies - (1) raising awareness of needs/resources, (2) informing elders and their families about resources, and (3) advocating for increased funding and support for aging/disabled adults. FCDSS is planning an aging symposium to address these first two strategies. The format will be a one-day conference for aged adults and their support systems (families/providers). This budget request will meet a portion of the budgetary needs for this event including venue rental, event promotion, food (snacks/lunch), conference materials (print/web), audio/visual/MIS support, and logistical costs (e.g. - setup/cleaning/security, etc.).

Manager's Recommendation:

Title of ASL: Playground

Expenditure	\$108,000
Revenue	\$48,600
Net County Dollars	\$59,400

Description of Request:

To uplift current area on the DHHS campus, fencing, equipment, etc. New Equipment: \$86,200 (Traditional commercial playset, young child playset, and small play fixtures), \$15,000 fencing enclosure with gate, \$6,000 benches, and \$800 Commercial trash can.

Manager's Recommendation:

Title of ASL: CPS - Sr. Social Work Program Manager

Net County Dollars	\$69,067
Revenue	\$37,190
Expenditure	\$106,257

Description of Request:

Staffing policy requires that ratios of supervision in child welfare programs be 5:1 (average). There are approximately 135 employees in the Children's Services Division, which includes one Division Director, three Program Managers, 22 Supervisors and 135 staff, 45 of whom are Child Protective Services (CPS) Social Workers. Currently we have one Program Manager who is responsible for supervising the CPS Social Workers. CPS are legally mandated, non-voluntary services for families that encompass specialized services for maltreated children (abused, neglected, and/or dependent) and those who are at imminent risk of harm due to the actions of, or lack of protection by, the child's parent or caregiver. The FCDSS CPS department is responsible for assessing if a child is the victim of abuse, neglect and dependency, and is the gateway for youth entering DSS custody. This unit is also responsible for completing the CPS case for inter-county and interstate cases. CPS provided by county child welfare agency, are designed to protect children from further harm and to support and improve parental/caregiver abilities in order to assure a safe and nurturing home for each child. The removal of a child from their home should only occur when the risk of harm to the child is so great that safety cannot be assured in the home. Agencies must provide protective services twenty-four hours a day, seven days per week.

Manager's Recommendation:

<u>Title of ASL</u>: Adoptions – Social Worker

Net County Dollars	\$48,355	
Revenue	\$26,037	
Expenditure	\$74,392	

Description of Request:

In FY23, an audit of adoptions cases resulted in findings as well as payback totaling approximately \$45,000. Having a centralized person allocated to address financial matters will also eliminate multiple variants of the processes and provide expertise and knowledge based solely on the financial tasks and responsibilities to prevent potential errors and paybacks. This position will additionally be responsible for auditing records established prior to the position and ongoing. This position will allow the Sr. Social Worker the opportunity to finalize permanency through adoption sooner. Removing this task from the Adoptions Sr. Social Workers will also allow the additional time and availability for quicker turnarounds with finalizing other adoptions and, in turn, transferring children that are legally free over to the Adoption's unit without further delay.

Manager's Recommendation:

Title of ASL: CPS – Sr. Social Worker

Expenditure	\$84,911
Revenue	\$29,719
Net County Dollars	\$55,192

Description of Request:

The AHU SW will be able to provide assistance to day staff when they are unable to initiate cases during the day due to failure to locate the youth and or family, take after hour CPS calls, assist in coverage after hours, assist with supervising youth when the agency is unable to locate a placement, assist with initiating cases afterhours from out of state or other local DSS agencies, and provide leave coverage for AHU SW's.

Manager's Recommendation:

<u>Title of ASL</u>: Medicaid Expansion

Net County Dollars	\$726,969
Revenue	\$1,820,953
Expenditure	\$2,547,922

Description of Request:

This request includes four Office Assistants, six Income Maintenance Case Worker I positions, sixteen Income Maintenance Case Worker II positions, three Income Maintenance Case Worker III positions, two Income Maintenance Supervisors, two Income Maintenance Program Managers, and one Interpreter for a total of 34 new positions.

In addition to the personal services costs,	funds are included for	technology and off	ice equipment needs
for the positions.			

Manager's Recommendation:

Board Action:

AGING SERVICES

Title of ASL: Senior Services

Net County Dollars	\$25,000	
Revenue	\$ -	
Expenditure	\$25,000	

Description of Request:

Senior Services Inc. is requesting \$400,000 from the County for FY24. This represents a \$25,000 Alternate Service Level increase over the FY23 Adopted Budget.

Senior Services provides a variety of services that assists the county's most vulnerable seniors to remain at home by providing home-delivered meals rather than being placed in skilled or nursing care facilities. Based on information obtained from the agency, over the last 20 years, 90% of the organization's expenses have gone to direct services with only 10% to combined fundraising and administrative expenses. To minimize costs, Senior Services currently relies on 1,700 community volunteers to help seniors in a variety of ways.

If approved, the total grant to Senior Services would be \$400,000 and it would be recommended that \$50,000 of this request be for general operating support and the remaining \$350,000 would be for Meals-on-Wheels.

In FY16, the Board of Commissioners increased the allocation for Senior Services by \$175,000 which was designated totally for the Meals-on-Wheels program. This increased the total County appropriation to Senior Services to \$325,000 in continuing funds: \$50,000 for general operating support and \$275,000 for the Meals-On-Wheels program. Funding increased by \$45,000 in FY17 to \$370,000 and increased to \$375,000 in FY22. In FY22, an additional \$200,000 was approved for their Creative Connections Campaign. Again, the FY23 Adopted Budget includes \$380,000 for Senior Services and the recommended budget for FY24 includes \$375,000.

Manager's R	ecommendation:
-------------	----------------

Title of ASL: The Shepherd's Center – Increase Funding

Net County Dollars	\$15,000	
Revenue	\$ -	
Expenditure	\$15,000	

Description of Request:

To continue to provide services to older adults in Forsyth County, the Shepherd's Center requests additional funding support of \$15,000, for a total of \$70,000, for FY24. Of the total funding request, \$45,000 would be for the Shepherd's Center of Greater Winston-Salem and \$25,000 for the Shepherd's Center of Kernersville. Both centers receive limited funding from the State through the Home and Community Care Block Grant (HCCBG) program and State General Purpose Funding, which accounts for less than 10% of their total operating budgets.

The Shepherd's Center is an interfaith ministry that promotes and supports successful aging by providing direct services with a focus on healthy aging, volunteer opportunities, and enrichment programs for older adults.

In FY16, Forsyth County provided the Shepherd's Center funding of \$25,000 (\$15,000 for the Shepherd's Center of Greater Winston-Salem and \$10,000 for the Shepherd's Center of Kernersville). In FY17, the County increased funding to \$50,000 (\$30,000 for the Shepherd's Center of Greater Winston-Salem and \$20,000 for the Shepherd's Center of Kernersville). In FY18 and FY19, the funding remained at \$50,000 but increased to \$55,000 in FY20. The FY21 Adopted Budget included \$48,500 (\$29,100 for the Shepherd's Center of Greater Winston-Salem and \$19,400 for the Shepherd's Center of Kernersville) but this amount was increased to \$55,000 as part of the midyear budget restorations in December 2020. The FY22 budget included \$65,000 and the FY23 Adopted Budget includes \$55,000 – the same amount as the recommended budget for FY24 (\$33,000 for Winston-Salem and \$22,000 for Kernersville).

Manager's Recommendation:

PUBLIC HEALTH

<u>Title of ASL</u>: Three Environmental Health Specialists

Expenditure	\$227,288
Revenue	\$ -
Net County Dollars	\$227,288

Description of Request:

The Public Health Department is requesting three additional Environmental Health Specialists to meet mandated requirements for frequency of routine inspections, respond to complaints more expeditiously, conduct foodborne illness complaint investigations timelier, provide better customer service to restaurant and lodging operators, and allow for quality improvement initiatives that aim to reduce the risk of foodborne illnesses of both residents and visitors of Forsyth County.

Manager's Recommendation:

NC COOPERATIVE EXTENSION

Title of ASL: Soil & Water Position Part-Time to Full-Time

Net County Dollars	\$32,449
Revenue	\$-
Expenditure	\$ 32,449

Description of Request:

North Carolina Cooperative Extension - Conservation and Natural Resources is requesting to increase the halftime (.5 FTE) Soil and Water Conservationist position to a full-time (1FTE) county employee. Currently, the Forsyth County Soil and Water Conservation office consists of one full-time (1FTE) and one half-time (.5FTE) Conservationist. They are an extremely busy duo making their best efforts to address urban homeowners, businesses, and farmers who are concerned about various conservation practices and potentially damaging issues. As the 1FTE Conservationist readies for retirement, it is imperative that a well-trained, educated full-time employee is ready to continue the work to insure a smooth transition with no interruption to service. The proposed increase from .5FTE to 1FTE will support the ability of Forsyth Soil and Water Conservation District to apply for sizable grants as needed from State and Federal grant-funding opportunities without inhibiting the success of ancillary programs.

This request is supported by the Soil and Water Conservation District Board.

Manager's Recommendation:

Title of ASL: Tanglewood Park Accessible Yadkin River Nature Trail Wetland Overlook

	\$175,000
Revenue	\$ -
Expenditure	\$175,000

Description of Request:

Access to the beauty of nature, including the benefits that go along with a connection with the natural world is something that drives organizations and communities around the world to make access to nature more equitable for different populations.

The Yadkin River Trail system at Tanglewood Park is a beautiful area rich in natural landscape, with an abundance of wildlife. With wetlands, meadows, and the river, it is a popular location for birdwatching. Unfortunately, it is not currently accessible to those with physical disabilities.

This plan proposes to make this area ADA accessible and inclusive.

Features of the plan include:

- (1) Paved handicap parking area for three vehicles (+/-) along with an associated walkway overlooking the wetland \$100,000.
- (2) Automatic code-activated gate at Park entrance (River Birch Cir.) that can be opened from a disabled vehicle (code obtained upon entering Park) \$40,000.
- (3) Removal of view-obstructing brush and small trees along 120' of the bank of the wetland \$10,000.
- (4) Design & Permits \$15,000 (8.5%)
- (5) Contingency \$10,000 (6.0%)

This improvement is intended to increase the overall attractiveness of Tanglewood Park, enrich the experience of its visitors and be true to the Park's mission to serve all the residents of Forsyth County.

Manager's	s Recommend	ation:
-----------	-------------	--------

COMMUNITY AND ECONOMIC DEVELOPMENT

<u>Title of ASL</u>: Greater Winston-Salem, Inc.

Expenditure	\$115,000
Revenue	\$ -
Net County Dollars	\$115,000

Description of Request:

This Alternate Service Level (ASL) for Greater Winston-Salem, Inc. (GWSI) is for \$115,000, which combined with the continuation level funding of \$235,000, meets their FY24 request of \$350,000.

The County contracts with Greater Winston-Salem, Inc. for marketing efforts related to business retention and entrepreneurial support. The increased request is due to a larger project portfolio which as resulted in the increased cost of site visits and client hosting. Greater Winston-Salem, Inc. has also proposed an increase in outbound recruitment trips and conferences to more proactively build relationships and recruit companies in targeted industries. Finally, there has been an increase in Salaries and Benefits due to filling one vacant position at a higher rate due to market competitiveness and the addition of a Director of Economic Retention. The cost of the Director of Economic Retention will be partially offset for the next two years with revenues available from the County's American Rescue Plan Act allocation.

Manager's Recommendation:

HUMAN RESOURCES

Title of ASL: Strategies for Forsyth County Retention/Recruitment

Expenditure	\$2,852,375
Revenue	\$-
Net County Dollars	\$2,852,375

Description of Request:

Human Resources is requesting the following strategies to improve the retention and recruitment of Forsyth County employees. The County continues to experience vacancies and high turnover rates in some areas. To address this problem and to improve employee morale, the following strategies are proposed for county-wide implementation. The cost for the reduced YMCA membership strategy is \$60,000 annually but is offset by \$50,000 in revenue from our health insurance provider.

The following strategies can be applied individually or combined as needed.

HR Strategies for Retention/Recruitment	
5% 401K contribution for all eligible employees	\$ 2,536,678
Increase Tuition Reimbursement for full time employees from \$400 per	
FY to \$1,000	\$ 5,000
Discounted YMCA Membership	\$ 10,000
Wellness Days (2)	\$ 200,465
529 College Savings Plan	\$ -
Voluntary Accident, Critical Illness, Hospital Indemnity Coverage (AFLAC)	\$ -
Voluntary Pet Insurance	\$ -
Juneteenth Holiday	\$ 100,232
Free Entry to all County Parks (Tanglewood) for active full time	
employees with a valid employee ID	\$ -
6 weeks Paid Parental Leave	
Service Credit for Leave Accruals	\$ -
	\$ 2,852,375

Manager's Recommendation:

TAX ADMINISTRATION

Title of ASL: Spatialest Subscription

Expenditure	\$36,000
Revenue	\$ -
Net County Dollars	\$36,000

Description of Request:

The Forsyth County Tax Assessor and Collector is requesting \$36,000 for a subscription to Spatialest. Spatialest specializes in bringing real estate data into a platform that aids appraiser decisions and provides transparency and data visualization to the public. Spatialest offers many targeted applications, of which "Community" is the specific component we seek. Community allows consumers search and summarize data by Area, Type or Time. Deed, Permit and Tax Bill data can also be made available. Sales trends can be observed.

This product will assist the public in understanding and considering the new reappraisal values that will be issued 1/1/2025. These values are anticipated to be historic in their amount of increase. This product will help the public understand the basis for the increase in values. Spatialest also offers other applications that could quickly replace our PWA information provided to the public, should the PWA be deemed insufficient or unreliable.

Manager's Recommendation:

Title of ASL: 1 LOVE FESTIVAL

Expenditure	\$50,000
Revenue	\$ -
Net County Dollars	\$50,000

Description of Request:

1 LOVE FESTIVAL is requesting a total of \$50,000 in County funding for FY24 for operating costs. The 1 LOVE FESTIVAL is a two-day event held in Winston-Salem and this will be the third annual offering.

The mission of 1 LOVE FESTIVAL is to create art influenced spaces of inclusivity, authentic expression and collective wellness that yield sustainable city and county-wide relationships by forging meaningful connections.

The primary goal of the organization is to educate and inspire, increase tourism in the area, grow economic development, and create a workforce pipeline of talented people while highlighting underrepresented artisans.

Manager's Recommendation:

<u>Title of ASL</u>: Arts Council - Enhanced County Support of the Arts Council of Winston-Salem & Forsyth County

Revenue	\$ -
Net County Dollars	\$170,000

Description of Request:

The Arts Council of Winston-Salem and Forsyth County is requesting a total of \$170,000 in County funding for FY24. Funding will be used for Arts Council's campus operations that includes three facilities. They include the Milton Rhodes Center for the Arts located at 251 N. Spruce Street, Hanesbrands Theatre located at 209 N. Spruce Street, and Arts Council Extension (ACE) Building located at 419 N. Spruce Street.

Funding will also be used to present the Parks Concert Series in Triad and Tanglewood Parks with six concerts offered during 2024. To date, the series has drawn over 30,000 attendees to our county's parks and has become an anticipated series for enjoying good music and food with family and friends. The additional \$50,000 request for funding in this proposal will support the organizations utilizing our campus and assisting the parks series to attract larger acts.

Arts Council's goals/objectives are to increase participation in the arts in Forsyth County, grow Forsyth County's economy using the arts, and strengthen Forsyth County's education through the arts. In FY23, the Arts Council received \$100,000 in County funding, which included \$75,000 to support programming at County Parks and \$25,000 for operating support.

Board Action:		
Manager's Recommendation:		

Title of ASL: Children's Law Center

Net County Dollars	\$75,000
Revenue	\$ -
Expenditure	\$75,000

Description of Request:

The Children's Law Center of Central North Carolina (CLC) is requesting \$75,000 for operating support to work as advocates for children suffering the consequences of their parents' domestic violence.

CLC is a 501(c)(3) non-profit dedicated to addressing the legal needs of children in Chapter 50 high-conflict custody cases and Chapter 50B civil domestic violence cases. District Court judges appoint CLC Guardians Ad Litem to protect the best interests of children in court proceedings and to prepare comprehensive reports which provide an objective overview of family situations. The reports include specific recommendations tailored to ensure impacted children are placed in the safest home environments possible. CLC is the only organization in central North Carolina that advocates in court on behalf of vulnerable children exposed to domestic violence.

The ultimate goal is to enable children to grow up in safe environments and to become emotionally healthy adults. CLC has been instrumental in developing the procedures for Chapter 50B civil domestic violence cases in Forsyth County and is a longstanding partner agency of Safe on Seven. CLC has provided a voice for more than 1,300 children since 2005.

In FY23, the Children's Law Center of Central North Carolina received \$157,872 from the County, but \$107,872 of this amount was a one-time award to assist with an unanticipated loss of revenue from another grant.

Manager's Recommendation:	
Board Action:	

Title of ASL: Crosby Scholars

Expenditure	\$100,000
Revenue	\$ -
Net County Dollars	\$100,000

Description of Request:

Crosby Scholars Community Partnership requests \$100,000 to be used for Last Dollar Grants (LDGs) for Pell-Eligible Crosby Scholars in seven Title 1 schools. Funds will also support Financial Literacy programming that assists families with planning to afford college and students with completing the Free Application for Federal Student Aid (FAFSA) and applying for scholarships.

Crosby Scholars seeks to ensure students have equitable opportunities for post-secondary enrollment and degree completion. Last Dollar Grants (LDGs) of up to \$1,200 per year are offered for up to four years to individuals with unmet financial need to enroll in college. As of 6/30/22, Crosby Scholars had awarded \$734,970 in LDGs to 651 scholars.

Crosby Scholars awards LDGs every year. Seniors and current Crosby college enrollees begin applying for these funds in late April. After reviewing their FAFSA, college acceptance and financial aid award letter, if they meet Crosby Scholars' need-based eligibility requirements, funds are sent directly to the college where they will enroll.

As part of its effort to support students enrolling in college, Crosby Scholars assists them in completing the Free Application for Federal Student Aid (FAFSA). Completing FAFSA determines if a student is eligible for federal financial aid, and many schools use the FAFSA to determine state- and school-based aid. Ensuring that students apply for financial aid for which they are eligible makes college more affordable and possible for more students and reduces debt.

Board Action:		
Manager's Recommendation:		

Title of ASL: Crossnore Communities for Children

Revenue	\$ -
Net County Dollars	\$126,000

Description of Request:

Crossnore Communities for Children (Crossnore) is requesting \$126,000 to support the continued expansion of its Youth Independent Living (YIL) program. YIL supports foster youth in their critical transition to adulthood and independent living.

YIL services are designed for older adolescents who have been separated from their homes, may have been disconnected from long-term family relationships, and may have assumed parenting responsibilities. These youth need skills and support to lead self-sufficient, healthy, productive, and stable adult lives. Youth receiving these services at Crossnore are in state custody, living in foster care and have faced numerous challenges due to multiple, changing living arrangements. These challenges include a lack of: connection to effective support for educational achievement and school continuity; access to employment preparation and jobs; personal financial education, competency and security; and sources of encouragement to save and start to accumulate assets.

Crossnore provides a continuum of independent living opportunities for youth. The program provides subsidized housing (in supervised cottages, on-site apartments and or community-based rental properties), case management, clinical services and independent living skill building to youth ages 16 to 26 who are currently in and/or have aged out of foster care. The program is built on the framework of growth, change, hope and healing. The program guides and develops character, educational and vocational identity, cognitive skills, responsibility, respect, managing emotions, and planning for the future of older youth and young adults who have been a part of the child welfare system.

Manager's Recommendation:	
Board Action:	

<u>Title of ASL</u>: Eliza's Helping Hands, Inc.

Expenditure	\$15,000
Revenue	-
Net County Dollars	\$15,000

Description of Request:

Eliza's Helping Hands, Inc. is requesting \$15,000 in funding for FY24. They are a local non-profit whose mission is to provide quality services to victims and survivors of all types of domestic abuse. Their focus is to serve men, women, and children affected by domestic violence, sexual assault, human trafficking and other violent crimes that affect the community.

Services include crisis intervention, safety planning, needs assessments, case management, and referrals. Support groups are also offered for victims of domestic abuse, for those grieving the loss of a domestic violence homicide victim, and families and friends of victims. Additional services include assisting with securing childcare in the community to reduce barriers to employment, providing counseling services, job readiness programs, court advocacy services, mediation, and supervised visitation.

Funding would be used to offset the cost of their District Court Mediation Program, which would include funding for staff, office supplies, court copies, parking, and technical transition set up.

This organization received \$15,000 through the Special Appropriations process from Forsyth County in FY23.

Manager's Recommendation:		
Board Action:		
	275	

Title of ASL: Experiment in Self-Reliance (ESR) – IDA Program

Net County Dollars	\$70,000
Revenue	\$ -
Expenditure	\$70,000

Description of Request:

Experiment in Self-Reliance is requesting \$70,000 for support for its IDA Program. This program leads to first-time homeownership, adds value to the community by stabilizing neighborhoods, improving public safety, increasing stability in the workforce, assisting low-income households in staying off public assistance permanently, and adds to the tax base.

The purpose of the New Century IDA program is to assist low-wealth households to become economically self-sufficient and build assets in preparation for becoming a first-time homeowner, microenterprise owner, or to work on a post-secondary education. The homeownership component is always available; the business and education options vary in availability based on match funding. The IDA program is a collaborative effort with ESR being the lead agency. The Forsyth County Housing Department, Financial Pathways of the Piedmont, the Center for Home Ownership, Habitat for Humanity, and the Forsyth County DSS are the major collaborative partners.

Forsyth County's New Century IDA Program currently has more than 650 graduates. These graduates have purchased homes averaging \$118,000 in value that produces an appreciating asset accumulation total of more than \$50 million. Since its inception, the program has turned one million dollars in original Assets for Independence Act (AFIA) funding into more than \$60,000,000 in accumulated assets for our clients.

Title of ASL: Experiment in Self-Reliance (ESR) - Operating

Net County Dollars	\$82,500	
Revenue	\$ -	
Expenditure	\$82,500	

Description of Request:

Experiment in Self-Reliance is requesting \$82,500 for operating support for FY24. The FY23 Adopted Budget includes \$66,695, \$40,000 of which is operating support and \$26,695 of which is for the New Century IDA Program.

For FY24, this funding will be used for	general support for the	whole agency, which	may include personnel
facilities, and operating expenses.			

Manager's Recommendation:

<u>Title of ASL</u>: FaithHealth Chaplaincy Program Increase

Expenditure	\$45,000
Revenue	\$-
Net County Dollars	\$45,000

Description of Request:

Wake Forest University Baptist Health is requesting an increase for the FaithHealth program from \$75,000 to \$120,000. The Faith Health program provides chaplaincy services to all county employees, day or night, during stressful or traumatic events, but the majority of calls are from law enforcement and EMS. Because these departments experience high stress events frequently, this service may work to sustain or improve retention in those departments. The cost of the program has been significantly higher than \$75,000 for the past three years, and most of that cost was absorbed by the hospital foundation. This increase would cover actual costs for four dedicated full-time staff members to be available 24/7/365 on site, at the incident location. Currently the Sheriff's Office provides the Chaplain with a vehicle, office space, and equipment.

Manager's Recommendation:

Title of ASL: Forever a Dancer

Expenditure	\$35,000
Revenue	-
Net County Dollars	\$35,000

Description of Request:

Forever a Dancer is a 501c3 non profit organization that equips each dancer with essential techniques to develop their gift in order to enhance dance fluency and movement vocabulary while displaying excellence. Their vision is to develop a strong connection between the believers and the performing arts, from their community to the next and expand beyond.

Forever a Dancer is requesting \$35,000 for their "Free 2 Move" camp, a six-week summer enrichment program that will enhance artistic expression through arts, entrepreneurship, and fitness for up to twenty-five students in Forsyth County, ages 8-14. These students will engage in dance and fitness exercise that support healthy movement and expression. Funds would allow optimization of the program with a 10:1 student-to-staff ratio in addition to covering the cost of materials for garments and the recital venue for the final showcase at the end of the summer.

This organization has not received funding from the County through Special Appropriations in the past.

Manager's Recommendation:		
Board Action:		
	279	

Title of ASL: Good Stuff

Net County Dollars	\$2,000,000	
Revenue	\$ -	
Expenditure	\$2,000,000	

Description of Request:

As part of the \$50 million multi-phase historic tax credit redevelopment of 1007 & 1001 South Marshall Street, Good Stuff is requesting \$2,000,000 to be used for infrastructure that will enhance pedestrian access, placemaking efforts and economic opportunity on this highly visible neighborhood corner (to be activated 7 days/week by a variety of tenants) connecting the downtown strollway and 1007/1001 to the burgeoning Southside.

1007, the Phase 1 \$17 million investment in the renovation, tenant upfit and site infrastructure of a 14K square foot building on 1.5 acres of land, will be a mixed use space featuring food production and F&B / lifestyle retail. The project has committed roughly 30% of its space to the first phase of WSSK, a shared use commercial kitchen and agricultural storage facility projected to support 40-72 business concepts and catalyze over 150 new jobs, immediately facilitating onsite retail opportunities for more culturally diverse food concepts to test the market and building upon the demand for expanded space for food access, production, distribution and education that the Cobblestone Farmers Market has proven since relocating onsite in 2021. Additional retail such as a robust plant resource center will also bridge the gap between rural resources and urban sales and employment opportunities.

1001, the Phase 2 \$33 million adaptive reuse development of the 120K square foot former Bahnson Building on a 3-acre site, will house the balance of WSSK as well as other entrepreneurial focused production facilities with shared space and equipment such as a Textile Proof-to-Concept Lab, Scale-Up Production Space and specialized Arts, Film/Animation Studios in demand by partner organizations.

The target date for launch of construction for 1007 is late summer of 2023 with completion of planning, fundraising and final construction/tenancy slated for Q2 2024; completion of the full 1007/1001 redevelopment is Q2 2025.

The goals/objectives of the project are to build a robust innovation and entrepreneurial ecosystem that drives the rebuilding of the local economy and generate hundreds of new quality jobs and new businesses with a focus on women, BIPOC and veterans. Based on past successes, this expansion can be accomplished once the building opens. A paramount priority is providing accessible opportunities to underserved neighborhoods.

Manager's Recommendation:		
Board Action:		

Title of ASL: H.A.R.R.Y. Veterans Community Outreach Services

Net County Dollars	\$75,000	
Revenue	\$ -	
Expenditure	\$75,000	

Description of Request:

H.A.R.R.Y. Veterans Community Outreach Services is requesting \$75,000 for Fiscal Year 2024, an increase of \$45,000 over the Fiscal Year 2023 Adopted Budget.

The mission of H.A.R.R.Y. Veterans Community Outreach Services is to address the health, social, economic and institutional issues that impact a health and wholesome quality of life for the men/women who have and continue to serve in our Armed Services. Goals and objectives include being a network of veterans, their eligible family members, family members of active duty service members and patriotic members of the community that support and assure "the promise to make whole" our veterans; engaging the veterans in wholesome activities to assist in their transition back into their communities to include participation in community events through Outreach and engagement; providing emergency financial assistance (not to exceed \$500) for delinquent utilities, rental and housing deposits, vehicle insurance/minor repairs, and replacement of household items; providing support for out-of-pocket expenses and co-pays for services rendered to veterans from non-VA medical facilities; and creating Veteran Network partnerships to address the untimely delivery of compensable benefits, access to quality health care within and/or by way of non-VA medical facilities; veteran Caregiver fiduciary rights/laws, and equality in female veterans receiving/requiring benefits and/or services.

Supportive services bridge the gap for veterans and their eligible family member/s that find themselves faced with financial challenges. The emergency needs include services and benefits that include minimal financial assistance for housing, food, utilities, transportation, license/fuel for employment, co-pays for medical specialist. A needs assessment is outlined to determine individualized assistance for obtaining services and benefits. Grant funds will be used to offset staffing salaries, operation expenses and program implementation.

Manager's	Recommend	dation:

<u>Title of ASL</u>: iCan House Services, Inc.

Revenue	\$-	
Net County Dollars	\$28,300	

Description of Request:

iCan house, a local 501(c)3 located in Winston-Salem, NC is requesting \$28,300 to assist with the Workforce Development Training Program currently in development by iCan House. This program works with adolescents and young adults, ages high school through adulthood, with social delays and neurodiverse challenges to gain meaningful employment, by teaching valuable social skills needed for employment, college, and independent living. The program exists to help people develop the skills needed to enter the workforce. Current and past members reside in Census tracts not limited to the following: 3.01/16.02/9/6/26.01/31.05/28.01

Funding will support the creation of business partnerships for potential employment of individuals (on-site training programs and preparation), and training materials/staff to support acceptance of additional individuals into our programs. Continued Program Development, implementation, and strategic planning for funding purposes to continue July 1, 2023-June 30, 2024.

Manager's Recommendation:

Title of ASL: Kaleideum

Net County Dollars	\$275,000	
Revenue	\$ -	
Expenditure	\$275,000	

Description of Request:

Kaleideum is requesting \$275,000 to support the annual operating expenses of the Museum. These funds support the areas of greatest need including sponsoring free admission for all WSFCS students, programming for Title I school visits, enhancing pedagogically-sound programming, and designing or updating engaging, new exhibit spaces.

The goal of the operating fund is to support and grow the Museum to best fulfill its mission. This can be seen through an increase in attendance, private donations, marketing exposure, membership numbers, school participation, etc. County funding is leveraged extensively.

The \$275,000 Kaleideum has received annually from the County helps the museum raise an additional \$950,000+ from the community at large in annual support.

Manager's Recommendation:

<u>Title of ASL</u>: Kernersville Auto Museum

Expenditure	\$15,000
Revenue	\$ -
Net County Dollars	\$15,000

Description of Request:

The Kernersville Auto Museum is requesting \$15,000 in FY24 for operating capital for utilities, maintenance
insurance, and property tax as the museum does not charge admission fees, resulting in minimal income
Kernersville Auto Museum received \$20,000 in the FY23 Adopted Budget.

Manager's Recommendation:

<u>Title of ASL</u>: Living is Finally Enjoyable W-S, Inc.

Expenditure	\$250,100
Revenue	\$ -
Net County Dollars	\$250,100

Description of Request:

Living is Finally Enjoyable W-S, Inc. (LIFE W-S, Inc.) is requesting \$250,100 from the County in FY24. LIFE W-S, Inc.'s primary goal is to assist homeless families with children in moving from homelessness to having their own home. Funds would be used to help purchase and maintain a house large enough to accommodate a family unit of up to six individuals. This is intended to be transitional housing.

Manager's Recommendation:

Title of ASL: Memorial Industrial Community Development Corporation

Net County Dollars	\$75,000
Revenue	\$ -
Expenditure	\$75,000

Description of Request:

The Memorial Industrial Community Development Corporation is requesting \$75,000 to establish and engage an architectural design/build proposal to develop a Business and Development Plan to develop a regional food hub at the former Memorial Industrial School located at Horizons Park.

Summarily, a food hub as defined by the USDA, is "a centrally located facility with a business management structure facilitating the aggregation, storage, processing, distributions, and/or marketing of locally/regionally produced food products." Food hubs are a part of the agricultural value chain model and often share common values relating to, sustainability, healthy food access, and supporting local farmers.

The mission of Memorial Industrial Community Development Corporation is to improve the quality of life for Forsyth County residents by addressing social determinants of health and the impact on poverty including food and nutrition, agricultural, economic, educational, social and community needs while preserving the historical and rural character of the area. Goals and objectives include supporting programs that promote the reclamation and preservation of local African American history and the legacy of social justice and equality of the Memorial Industrial School; supporting agricultural and ecological education and the promotion of community reclamation of farmland and access to other natural resources in Forsyth County and environs; encouraging access to natural resources for community-defined purposes which include programs to establish sustainable food and farm programs for residents impacted by the food desert in Forsyth County and rural communities; and serving all who live and/or work in Forsyth County, emphasizing support for low- to moderate-income residents and businesses.

<u>Title of ASL</u>: Neighborhood's Hands

Expenditure	\$150,000
Revenue	\$ -
Net County Dollars	\$150,000

Description of Request:

Neighborhood's Hands is requesting \$150,000 in FY24 to assist with its Workforce Development Program.

Funding would be used to assist residents with computer training, allow residents to attend job skills & job interviewing seminars, help residents to establish resumes for potential employers, thereby, assisting them to obtain gainful employment, along with their transportation if needed. Funding would also be used to hire additional employment coordinators to assist the residents through the program.

Manager's Recommendation:

Title of ASL: **Neighbors for Better Neighborhoods**

Net County Dollars	\$135,000
Revenue	\$ -
Expenditure	\$135,000

Description of Request:

Neighbors for Better Neighborhoods (NBN) is requesting a total of \$135,000 in Special Appropriation funding in FY24.

Funding will be used to directly engage with residents in neighborhoods impacted by gun violence, trauma and toxic stress. NBN will conduct listening conversations, develop working groups, and strengthen the capacity of resident leaders throughout Forsyth County. The objective is to use trauma-informed-care awareness, assist residents who are affected with developing protocols for community-wide engagement and how organizations are interacting with the parents of young children, to ensure that they take traumasensitive approaches.

Similar to its asset-based community development Initiative coordinated by its Training and Technical Assistance Coordinator, NBN will connect with residents, local leaders, neighborhood associations, organizations & institutions to develop a cross-sector of learning, information gathering community and implementation of the approach.

NBN is a partner of the Center for Trauma Resilient Communities - Crossnore, a local stakeholder, to help facilitate well-informed and impactful workshops focused on developing a foundation of knowledge about the root causes of trauma and toxic stress. NBN will provide "train the trainer" workshops, assist with conducting neighborhood workshops and work with groups by providing technical assistance.

This trauma resilience capacity building will link with boots on the ground Resident-led Health Connector Listening sessions. As NBN facilitates neighborhood association listening sessions, residents who are impacted by trauma, toxic stress and gun violence will voice concerns and provide solutions to issues. Neighborhood residents will eliminate barriers to norm change and work with advocates for system change/interruption.

NBN will assign a Community Outreach Coordinator and Community Impact Coordinator to work with NBN's staff, resident-leaders, and community partnerships for communications or outreach campaigns, or advocacy efforts.

NBN will utilize the "NBN Engaged" platform to evaluate its place-based and broad-based, inclusionfocused efforts with pre and post-evaluations of residents, associations, and institutions taking part in its capacity and relationship-building efforts. These evaluations will track: the number of residents,

neignbornood associations,	institutions, and org	ganizations in	ivoivea, the	ievei of awa	areness before	ana ۽
after the engagement, the	types of traumatic	experience,	adaptation	in trauma,	and motivation	on to
advocate for system change	•					
Manager's Recommendation	n:					

Title of ASL: North Carolina Black Repertory Company

Expenditure	\$75,000
Revenue	\$ -
Net County Dollars	\$75,000

Description of Request:

The North Carolina Black Repertory Company is requesting a total of \$75,000 in County funding for FY23. Funds would support the mainstage productions and audience engagement programming for NC Black Rep's 2023-2024 season. The season invests in new voices and audience development through new play production, robust educational programming, and community engagement activities.

NC Black Rep will produce two plays for its mainstage season this year - Nativity According to the Gospels by Mabel P. Robinson (December 2023) and Coconut Cake by Melda Beatty (March 2024). Audience engagement activities for the 2023-2024 season begin July 2023 and conclude June 2024. Activities include new play development workshops, staged readings, digital campaigns, post-performance discussions, and panels in partnership with community organizations. Programming to increase audience engagement includes mainstage productions, Finding Holy Ground, and The Living Room Theatre Reading Series, both in partnership with Wake Forest University.

The Living Room Theatre Series at Davis Champel on the campus of Wake Forest University invests in new voices by selecting three new plays by up-and-coming, nationally recognized playwrights through a juried submission process. The 2023–2024 Living Room Theatre Reading Series is scheduled to run from March 2024–May 2024.

Manager's Recommendation:			
Board Action:			
	289		

Title of ASL: Old Salem, Inc.

Expenditure	\$120,000	
Revenue	\$ -	
Net County Dollars	\$120,000	

Description of Request:

Old Salem Museums and Gardens is requesting an appropriation of \$120,000 for the upgrading of technology and lighting in the Gray Auditorium of the Old Salem Visitor Center, Sally Gant Classroom in Frank L. Horton Museum Center, and the Single Brothers Workshop and financial assistance to cover a deficit of \$129,000 in 2022.

The estimate for technology upgrades is \$41,000 and \$79,000 would be used to put toward the deficit, as the pandemic and its effect on our revenues has had lingering effects, hindering our efforts to address long-term needs such as improving wages and salaries for our employees.

Manager's Recommendation:

<u>Title of ASL</u>: Piedmont Triad Regional Development Corporation

Net County Dollars	\$3,000,000
Revenue	\$ -
Expenditure	\$3,000,000

Description of Request:

Piedmont Triad Regional Development Corporation is requesting \$3,000,000 from the County for FY24. Funds would be used for capital acquisition for the development of an inclusive community in Forsyth County for adults and children with intellectual and developmental disabilities.

The County awarded Piedmont Triad Regional Council \$150,000 through ARPA to conduct research and planning to inform strategies that would address the crisis in ID housing and wraparound services. A consultant firm has been contracted to identify three to four potential properties and create a 30-year financial proforma.

Manager's Recommendation:

Title of ASL: Reynolda House, Inc.

Expenditure	\$50,000	
Revenue	\$ -	
Net County Dollars	\$50,000	

Description of Request:

Reynolda House, Inc. is requesting \$50,000 in FY24 to support general operating expenses associated with strategic marketing and paid advertising in Fiscal Year 2024. With an investment from the County, the Museum will be empowered to advance its long-term strategic directions, namely to: 1) Evolve with our visitors; 2) Uphold excellence in practice and place; 3) Create an environment where people thrive; and 4) Align finances with aspirations. Funds will be used to bolster strategic marketing and paid advertising efforts that both inform local residents and encourage visitors from out-of-market to spend time and money in the community.

The mission of Reynolda House is to preserve and interpret an American country home and a premier collection of American art. Goals and objectives include evolving with its visitors, upholding excellence in practice and place, creating an environment where people thrive, and aligning finances with aspirations.

Reynolda House, Inc. received \$25,000 in the FY23 Adopted Budget.

Manager's Recommendation:		
Board Action:		
	292	

Title of ASL: RiverRun Film Festival

Net County Dollars	\$15,000
Revenue	\$ -
Expenditure	\$15,000

Description of Request:

The RiverRun Film Festival is requesting \$15,000 from the County for FY24. Funds will be used to continue presenting its festival and year-round programing.

RiverRun's vision is to unite communities through film. In the past six years, programming has expanded to connect fully with the community through the annual festival, the Indie Lens Pop-Up Series, Films with Class, and year-round screenings.

Goals include:

- Increase number of participants served annually via our festival & year-round screenings
- Further increase virtual screenings offered to the community
- Further increase the number of free screenings offered to the community
- Increase community partnerships to ensure we reach all segments of the Winston-Salem/Forsyth County population

Manager's Recommendation:		
Board Action:		

Title of ASL: Southeastern Center for Contemporary Art (SECCA)

Expenditure	\$25,000
Revenue	\$ -
Net County Dollars	\$25,000

Description of Request:

Southeastern Center for Contemporary Art (SECCA) is requesting \$25,000 in FY24. These funds would be used to help match a planning grant request to NC Land and Water to develop and transform SECCA's 22-acre site into a more useful and public outdoor space.

The mission of SECCA is to engage our communities by creating inclusive, revelatory, and educational experienes with outstanding contemporary art. Goals and objectives include presenting several high-quality exhibitions a year with the best contemporary artists in the southeast; programming those exhibitions with tours, gallery talks, concerts, films, and performing art to engage the community with new ideas and experiences; serving students from pre-school through higher education with outstanding, affordable, representative, and accessible museum education; and developing SECCA's campus to be a vibrant art-scape for celebrating human expression.

Manager's Recommendation:

<u>Title of ASL</u>: The Conservation Fund – Paynes Branch

Net County Dollars	\$45,000
Revenue	\$ -
Expenditure	\$45,000

Description of Request:

The Conservation Fund is requesting \$45,000 in County funding for FY24 to assist with the conservation of 209.92 acres on Paynes Branch -- 178.47 acres in Forsyth County & 31.45 acres in Stokes County. The project protects water quality, wildlife and natural heritage. About a mile of Paynes Branch flows through the property with stepped down ledges. The property is scenic with numerous rock outcroppings with rolling to steep topography similar to the NC mountains. The project provides public access for hiking and outdoor recreation. Funds from Forsyth County would help cover direct acquisition expenses, including survey, appraisal, phase one environmental assessment, legal & closing costs and administrative expenses. The Fund is under contract to acquire the property in April, 2023 and plans to convey it to the State later in 2023

Manager's Recommendation:

Title of ASL: The Eye Bank of North Carolina

Revenue -	\$ -
Revenue -	\$ -
Expenditure	\$500,000

Description of Request:

To meet the immediate and future needs of our organization, Miracles In Sight (MIS-formerly the NC Eye Bank) is seeking \$500,000 to assist with the purchase of a building, located in Forsyth County, and to up-fit it with offices and a specialized lab to meet industry and regulatory requirements. The new space will provide the following: 32,400 sq. ft. of space on two levels, with generous space for future expansion; a 2.27 acre site; 62 parking spaces; a location with convenient access to I-40; and better security.

The successful completion of this project will enable Miracles In Sight to achieve the following objectives:

- Continue to be the largest provider of eye tissue in NC to restore, preserve, and enhance eyesight and to support research to treat blinding eye diseases.
- Provide a dedicated space to train physicians and ophthalmic technicians on surgical procedures and handling human tissue.
- Build a dedicated space for innovation and product development.
- Raise awareness of Miracles In Sight and its mission as well as educating the public about the need for eye donations;
- Build on our history of being fiscally responsible by owning our own space and having control over that space, which will include a specialized lab.
- Retain 109 skilled jobs with the desire to add jobs after the space is completed; and
- Increase safety protocols to help protect employees who work in the lab, which is staffed 24/7.

Funding from the County will be used for the purchase of the site and the up-fit of the existing shell building located in Clemmons, NC.

Miracles In Sight has made an offer on the property and is in a 60-day due diligence phase. A target start date for construction is summer 2023, and up-fit is anticipated to take approximately 12 months. The campaign to raise the necessary funds began on March 1, 2023, and will continue for 15 months.

Manager's Recommendation:			
Board Action:			
	296		

<u>Title of ASL</u>: The Twenty, Inc.

Net County Dollars	\$150,000
Revenue	\$ -
Expenditure	\$150,000

Description of Request:

The Twenty, Inc. is requesting \$150,000 for its Youth Leadership & Economic Wealth Program.

This is an experiential problem-based learning program designed to inspire, inform and involve participants in the fundamental aspects of an entrepreneurial mindset and the unlimited opportunities it can provide. Designed for rigor and relevance, the program provides a comprehensive framework for understanding and implementing an entrepreneurial mindset, regardless of one's chosen path. School age children can be taught Entrepreneurism in Home Room or during specialized design classes in the Hospitality, Information Technology/Data Security, and Aviation/Emergency Services academies. Goals include developing the necessary traits and skills for Entrepreneurship, developing business acumen and financial literacy, and developing the entrepreneurial mindset.

Manager's Recommendation:

Title of ASL: Triad Minority and Women's Business Expo

Expenditure	\$15,000
Revenue	\$ -
Net County Dollars	\$15,000

Description of Request:

Triad Minority and Women's Business Expo is requesting \$15,000 to assist with costs to expand the Triad Minority and Women's Business Expo, including to secure venue space, support vendors and staff, and other program expenses.

The mission of Triad Minority and Women's Business Expo is to facilitate the sharing of knowledge and building of professional relationships within the Triad Minority and Women's Business Community with events specifically designed to maximize opportunities for meeting contacts, obtaining new business leads and ultimately increasing revenue. Goals and objectives include each vendor and attendee to walk away empowered with a plan for their success; helping businesses increase revenue; and raising awareness on the importance of community building and outreach throughout the Triad.

Manager's Recommendation:

Title of ASL: United Health Centers

Net County Dollars	\$150,000	
Expenditure	\$150,000	
Revenue	\$ -	

Description of Request:

United Health Centers' (UHC) is requesting \$150,000 from the County in FY24. Funds would be used to relocate the Southside Clinic to a new, updated space/building that will benefit patients, the community, and staff.

The UHC Southside Clinic is currently located at 3009 Waughtown Street in Winston-Salem. Since 2009, the clinic has operated inside an outdated building not equipped with infrastructure necessary for high-speed internet, which is critical for daily operations of a medical facility.

UHC has identified a prospective relocation space inside SouthEast Plaza Shopping Center, met with the shopping center owner, a contractor regarding upfitting, construction, and rental costs, and hired a local architectural firm to create drawings for the proposed clinic that is interchangeable with various spaces.

UHC will use County funds for the upfitting and upstart operation costs to relocate the Southside Clinic into an updated, state-of-the-art facility. The relocation project costs include \$500,000 for upfitting and construction, \$225,000 to purchase office furniture and supplies, \$200,000 for medical/technology equipment and supplies, and \$75,000 for rent, and telephone services, and security/alarm system.

Manager's Recommendation:		
Board Action:		

<u>Title of ASL</u>: United Way Housing Matters

(formerly known as the Ten Year Plan to End Chronic Homelessness)

Expenditure	\$30,000
Revenue	\$ -
Net County Dollars	\$30,000

Description of Request:

The United Way of Forsyth County is requesting a total of \$30,000 of general operating support for Housing Matters in FY24.

United Way of Forsyth County has been a partner with the County in improving housing opportunities since 2005. The Housing Matters team provides support to the Winston-Salem/Forsyth County Continuum of Care (CoC) implementing programs and strategic improvements to eliminate homelessness.

The goals for FY24 are to improve access to mental health care for vulnerable homeless people, to achieve progress towards functional zero for chronic and veteran homelessness, decrease the number of people entering shelter from a housed situation to less than 25% by 2021 and decrease the average length of stay in homelessness by 30% by 2025.

Funds provided by Forsyth County in FY24 will be used to support key staff.

Manager's Recommendation:			
Board Action:			
	300		

Title of ASL: United Way - Partnership for Prosperity

Description of Request:

Partnership for Prosperity (P4P), an initiative of United Way of Forsyth County (UWFC), is requesting \$75,000 from the County for FY24 to address social justice/equity issues that will help in the reduction of poverty through a collaborative place-based, resident-led approach called "Moving Families Forward." This approach will permit collaborators - P4P, Action 4 Equity, ICARE, Neighbors for Better Neighborhoods (NBN), and others - to work with Salem Garden residents and service providers to specifically address the difficulties this impoverished neighborhood has in meeting the needs of its residents.

Salem Gardens, a multi-family neighborhood located in the southeast section of WSFC, is comprised of approximately 150 households, a majority of which are Black, female-headed, receiving almost 100% housing subsidies, and have, seemingly, insurmountable barriers to employment that could lead to self-sufficiency (child care, transportation, educational attainment, criminal records, etc.). For those who are Black or Hispanic - especially women - status as formerly incarcerated reduces their chances of employment even more.

The Moving Families Forward initiative's goals and objectives are:

- 1) Promote collaboration among the institutions and service providers currently involved in Salem Gardens
- 2) Survey residents to collect base-line data (demographics, assets, interests, needs, etc.)
- 3) Use Study Circles that allow residents to make decisions and solve problems, culminating in a neighborhood action plan
- 4) Equips resident leaders with skills to sustain their efforts (Advocacy Skills Training)

In conjunction with Moving Families Forward, which conducts study circles in the 5 social determinants of health, P4P will add an additional study circle which will focus on removing those barriers that prevent them from becoming self-sufficient. County funding will be used specifically for removing those barriers for Salem Gardens residents. Individuals with records or who were formerly incarcerated are unemployed at a rate of over 27% - higher than the total US employment rate. 20% of Americans cite childcare as a barrier to well-being. The timeline for implementation is 2 years.

Manager	's Re	comn	nena	lation:
---------	-------	------	------	---------

Title of ASL: Whole Man Ministries of North Carolina

Expenditure	\$179,000
Revenue	\$ -
Net County Dollars	\$179,000

Description of Request:

Whole Man Ministries is requesting \$179,000 from the County for Fiscal Year 2024. These funds would support the Housing for Our Heroes Project which has positioned Whole Man Ministries with an initiative that provides affordable permanent housing to homeless veterans with supportive services and the opportunity to provide transitional housing with wraparound services to even more homeless veterans in Forsyth County.

Since its founding in 2013, the Housing for Our Heroes Project has provided 23 homeless veterans and their families with permanent housing and supportive services like, but not exclusive to, job readiness coaching, home-buyer and home maintenance counseling, credit counseling, and financial planning with case management. It has a mission of ending veteran homelessness and creating first-time homeowners. And now, with the recent construction of an 8 BR/7 BA home, we are looking to expand this project to be able to provide supportive housing for homeless veterans to become self-sufficient, employed, and prepare them to move into a permanent residence. The proposed project will initially provide transitional housing for 5 homeless veterans and after 30-45 days to ensure a smooth transition the project will be able to provide transitional housing for 10-14 homeless veterans at one time. This supportive housing model will provide, but not limited to, transitional housing for veterans, 3 meals a day 7 days a week, electricity and water, cable and internet access, and transportation. The requested \$222,570 will be leveraged in the following ways: \$45,000 to employ a fulltime case manager, \$20,000 for full-time house management, \$10,000 for a part-time custodian, \$5,000 for a part-time chef, \$109,200 to provide housing and services like water, food, cable, computers, laundry rooms, and furniture for 5 veterans for 1 year (\$60 per day per veteran), and \$20,000 for all other associated expenses such as, but not limited to, transportation costs, clothing, household supplies, and job readiness training. \$13,370 is also being requested to build a backyard fence for privacy. The requested funds will be used over the course of one fiscal year. The requested funds for paid positions are for a year's pay and the requested funds for housing and services will be dispersed over the course of one fiscal year when needed. The goal of this program is to help initially 5 homeless veterans and eventually 10-14 veterans work toward stability and independence, providing them with a supportive and productive environment to assist them in achieving selfsufficiency

Manager's Recommendation:

Title of ASL: IFB Solutions

Expenditure	\$65,000
Revenue	\$ -
Net County Dollars	\$65,000

Description of Request:

IFB Solutions is requesting \$65,000 in FY23 to partially cover the transportation expenses for individuals who are blind or visually impaired in Forsyth County. IFB Solutions provides subsidized transportation service assistance for at least 75 individuals who are blind or visually impaired every year. If not for IFB's transportation assistance options, at least 75 individuals who are blind or visually impaired would not have the means to travel to work every day.

The mission of IFB Solutions is to provide opportunities for persons who are blind or visually impaired in need of training, employment and services. IFB Solutions believes all persons who are blind or visually impaired have the right to succeed in every area of life.

Manager's Recommendation:

Effective July 1, 2023 through June 30, 2024

ANIMAL SERVICES

Fee Schedule - Item FY 2023/2024 Fee	
Adoption - Adult Dog (1 yr - 7 yr)	\$125.00
Adoption - Puppies (>1 yr)	\$175.00
Adoption - Senior (> 7 yrs)	\$75.00
Adoption - Adult Cat (1 yr - 7 yr)	\$85.00
Adoption - Kittens (>1 yr)	\$135.00
Adoption - Senior Cats (>7 yr)	\$5.00
Adoption - Seniors adopting Seniors (Age 65+)	NO FEE
Adoption - Veterans/First Responders	15% off fees
Adoption - Livestock/Barn Animals	NO FEE
Adoption - small furried, feathered, reptiles	\$10.00
Transfers to Rescues/Other Shelters	NO FEE
Owner Requested Euthanasia	\$15.00
Rabies Vaccination	\$5.00
Microchip	\$10.00
Redemption Fees: (within a 1 year period)	
1st Time - within 5 days of intake - requires Microchip and Rabies	\$0.00
2nd Time - within 5 days of intake - requires Microchip and Rabies	\$10.00
3rd Time - within 5 days of intake - requires Microchip and Rabies	\$25.00
Bite Quarentine Hold - requires Microchip and Rabies	\$10.00

^{*}Shelter Director/Asst Director to offer "promos" which will reduce or waive fees depending on shelter

**An additional \$100 is levied per dog for those declared a dangerous dog by the FCSO Animal Services

Division

SHERIFF'S OFFICE

Fee Schedule - Item	FY 2023/2024 Fees	
Concealed-Carry Weapons Permit - New Application	\$90.00 + Notary Fee	
Concealed-Carry Weapons Permit - Renewal	\$75.00 + Notary Fee	
Concealed-Carry Weapons Permit - Duplicate Permit	\$	15.00
Notary Fee	\$	5.00
Precious Metal Permit - Dealers	\$	180.00
Precious Metal Permit - Certificate of Compliance (Employee)	\$	10.00
Fingerprinting Fee - 2 Cards	\$	10.00
Fingerprinting Fee - Additional (Per Card)	\$	5.00
Process Service/Serving Papers - (Per Person Served) In-State	\$	30.00
Process Service/Serving Papers - (Per Person Served) Out-of-State	\$	55.00
Returned Check Fee/Charges	\$	25.00
Pretrial Release Service Fee	\$	15.00
Jail Fees - State/SMCP Inmates (Per Inmate/Day)	\$	40.00
Jail Fees - Federal Inmates (Per Inmate/Day)	\$	70.00
Jail Fees - Other NC County Inmates (Per Inmate/Day)	\$	70.00
Vehicle Storage (Per Day)	\$	10.00
Routine visit to Detention Center on-site Medical Clinic		\$20/incident*
Writs of Execution/Civil Process Fees - First \$500		min.)
Writs of Execution/Civil Process Fees - Additional over \$500		2.50%
Pay Phone Charges at Detention Center	% on Billa	ble Inmate Calls
Detention Center Commissary Store	.5% of Sal	es (Commission)

^{*}Or maximum amount in inmate's commissary account; no fee for indigent inmates

Emergency Services

Emergency Services			
Fee Schedule - Item		FY 2023/2024 Fees	
Ambulance Services - Basic Life Support (Non-Emergency)	\$	325.00	
Ambulance Services - Basic Life Support (Emergency)	\$	532.00	
Ambulance Services - Advanced Life Support (with no Transport)	\$	266.00	
Ambulance Services - Advanced Life Support (Non-Emergency)	\$	363.00	
Ambulance Services - Advanced Life Support (Emergency)	\$	577.00	
Ambulance Services - Advanced Life Support (Comprehensive Transportation)	\$	743.00	
Ambulance Services - Specialty Care Transport	\$	878.00	
Ambulance Services - Medic Unit Transport	\$	266.00	
Ambulance Services - Mileage (rate per loaded mile) inside/outside County	\$	8.92	
Fire Inspections - Permit Application Fee	\$	50.00	
Fire Inspection - Annual Inspection	\$	-	
Fire Inspection - First Reinspection for Non-Compliance (if corrections are made)	\$	-	
Fire Inspections - First Reinspection for Non-Compliance (if no corrections made) Fire Inspections - Second and Subsequent Reinspections for Non-Compliance (no	\$	50.00	
corrections made)	\$	100.00	
Fire Inspections - Fireworks Permit	\$	50.00	
Fire Inspections - Tents and Canopies Permit	\$	50.00	
Fire Inspections - Tank Removal	\$	50.00	
Fire Inspections - ABC Inspection	\$	50.00	
Civil Penalties - Fire Protection Systems	\$	100.00	
Civil Penalties - Overcrowding	\$	200.00	
Civil Penalties - Blocked Egress/Locked or Blocked Exits	\$	200.00	
Civil Penalties - Chapter 10 Code Violations	\$	100.00	
Civil Penalties - N.C. Fire Code Violations	\$	50.00	
Plan Review - Sprinkler Plans	\$	120.00	
Plan Review - Fire Alarm Plans	\$	120.00	
Plan Review - Fire Extinguishing System Plans	\$	120.00	
Plan Review - Storage Tank Plans	\$	120.00	
Performance Test Only - No Plans	\$	60.00	
Commercial Building Plan Review - 4,000 - 15,000 Sq. Ft.	\$	125.00	
Commercial Building Plan Review - 15,001 - 45,000 Sq. Ft.	\$	325.00	
Commercial Building Plan Review - 45,001 Sq. Ft. and Up	\$	800.00	
Commercial Building Plan Review - Condo/Multi-Family Complex (Per Phase)	\$	500.00	
Commercial Building Plan Review - Cell Towers and Co-Locations (Per Unit)	\$	65.00	
Commercial Building Plan Review - Fire Review Consults (Per Inspection Item)	\$	50.00	
Public Safety System Fees (Per Year/Per Subscriber Unit)	\$	905.00	

Fee Schedule - Item	FY 2023/2024 Fees	S
Permit Application Fees - Title V - New	\$	9,987.00
Permit Application Fees - Title V - 2Q-0300, Minor	\$	970.00
Permit Application Fees - Title V - Ownership	\$	60.00
Permit Application Fees - Title V - (PSD or NSR/NAA) - New or Modification	\$	15,119.00
Permit Application Fees - Title V - (PSD or NSR/NAA) - Ownership	\$	60.00
Permit Application Fees - Title V - (PSD and NSR/NAA) - New or Modification	ı \$	29,407.00
Permit Application Fees - Title V - (PSD and NSR/NAA) - Ownership	\$	60.00
Permit Application Fees - Synthetic Minor - New or Modification	\$	400.00
Permit Application Fees - Synthetic Minor - Ownership	\$	50.00
Permit Application Fees - Exclusionary Small - New or Modification	\$	50.00
Permit Application Fees - Exclusionary Small - Ownership	\$	25.00
Permit Application Fees - Small - New or Modification	\$	50.00
Permit Application Fees - Small - Ownership	\$	25.00
Permit Application Fees - General	50% of the otherw	ise applicable fee
Annual Permit Fees - Title V - Tonnage	\$	33.61
Annual Permit Fees - Title V - Basic	\$	7,285.00
Annual Permit Fees - Title V - Nonattainment	\$	3,924.00
Annual Permit Fees - Synthetic Minor - Basic	\$	1,500.00
Annual Permit Fees - Exclusionary Small - Basic	\$	250.00
Annual Permit Fees - Small - Basic	\$	250.00
Annual Permit Fees - General	50% of the otherw	ise applicable fee
	exceed \$1,500: 19	% of the
	contract price, or	the total of
	\$0.10 times the SF	
	ACM that has or w	
	friable, plus \$0.20	times the SF of
Asbestos Demolition/Rennovation Fees	friable ACM	
Radon Test Kits - Short Term	\$	7.00
Radon Test Kits - Long Term	\$	14.00

Social Services

Fee Schedule - Item	FY 2023,	/2024 Fees
NCHC Fee - Based on Income	of \$10	0 per household)
HCWD Fee	\$	50.00
Child Support Application Fee		\$10 - \$25
DNA Paternity Testing Fees	\$	26.00
Adoption Fees - Application Fee for Preplacement Assessments/Reports to the Court	\$	100.00
Adoption Fees - Preplacement Assessment	\$	1,500.00
Adoption Fees - Preplacement Assessment Update	\$	350.00
Adoption Fees - Services to Adult Adoptees (Hourly)	\$	50.00
Adoption Fees - Post Adoption Services (Hourly)	\$	50.00

Public Health		
Fee Schedule - Item	FY 2023/	′2024 Fees
Vital Records - Annual Workshop for Funeral Homes	\$	10.00
Medical Records - Copies 101+ pages (Per Page)	\$	0.25
Childbirth Classes (Per Class)	\$	17.38
Clinics & Labs - Nexplanon Insertion	\$	148.00
Clinics & Labs - Nexplanon Removal	\$	170.00
Clinics & Labs - Nexplanon Removal-Re-Insertion	\$	183.00
Clinics & Labs - Venipuncture	\$	7.00
Clinics & Labs - Capillary - Finger/Heel	\$	10.00
Clinics & Labs - TCA Tx - Wart 1-2 Lesions (M)	\$	143.00
Clinics & Labs - TCA Tx - Wart 1-2 Lesions (Fe)	\$	146.00
Clinics & Labs - IUD Dev - Insertion	\$	88.00
Clinics & Labs - IUD Removal	\$	109.00
Clinics & Labs - Lipid Panel	\$	25.00
Clinics & Labs - Hepatic Panel (Picolo)	\$	16.00
Clinics & Labs - Urine Chemstrip	\$	7.00
Clinics & Labs - Preg. Test Urine	\$	8.00
Clinics & Labs - Albumin	\$	8.00
Clinics & Labs - Amylase	\$	10.00
Clinics & Labs - Total Bilirubin	\$	9.00
Clinics & Labs - Hemoccult	\$	6.00
Clinics & Labs - Calcium	\$	9.00
Clinics & Labs - Total Cholestorol	\$	8.00
Clinics & Labs - Creatinine	\$	6.00
Clinics & Labs - Glucose	\$	11.00
Clinics & Labs - HgbA1C	\$	12.00
Clinics & Labs - Alkaline Phosphate	\$	8.00
Clinics & Labs - Total Protein	\$	6.00
Clinics & Labs - Thyroid Panel	\$	26.00
Clinics & Labs - Aspartate Aminotransferase	\$	8.00
Clinics & Labs - Alanine Aminotransferase	\$	8.00
Clinics & Labs - Uric Acid	\$	8.00
Clinics & Labs - Basic Matabolic Panel	\$	13.00
Clinics & Labs - Comprehensive Metabolic Panel	\$	13.00
Clinics & Labs - Hematocrit	\$	4.00
Clinics & Labs - Hempglobin	\$	4.00
Clinics & Labs - CBC with Differential	\$	12.00
Clinics & Labs - CBC w/o Differential	\$	10.00
Clinics & Labs - PPD Administration	\$	25.00
Clinics & Labs - TRUST - RPR	\$	8.00
Clinics & Labs - TRUST - RPR (Quantitative)	\$	14.00
Clinics & Labs - Gram Stain	\$	8.00
Clinics & Labs - Wet Mount	\$	7.00
Clinics & Labs - Chlamydia-Gen-Probe-NAAT-Urogenital and/or Rectal	\$	45.00
2 3. 2 S	7	.5.00

Public Health - cont.		
Fee Schedule - Item	FY 2023/	2024 Fees
Clinics & Labs - GC-Gen-Probe-NAAT-Urogenital	\$	45.00
Clinics & Labs - 1 Vaccine - IM/SQ	\$	19.00
Clinics & Labs - Each Subsequent Vaccine - IM/SQ	\$	20.00
Clinics & Labs - Trichomoniasis-Gen-Probe-NAAT-Urogenital	\$	45.00
Clinics & Labs - Trichomoniasis-Gen-Probe-NAAT-Urine	\$	45.00
Clinics & Labs - Rotateq w/ Inj.	\$	20.00
Clinics & Labs - Rotateq Only	\$	20.00
Clinics & Labs - Meningococcal B (Adult or Child) - Bexsero	\$	220.00
Clinics & Labs - Hep A - Adult	\$	47.00
Clinics & Labs - Hep A - Ped	\$	33.00
Clinics & Labs - Hep AB (Twinrix)	\$	113.00
Clinics & Labs - ActHib (PRP-T)	\$	15.00
Clinics & Labs - Gardasil 9	\$	326.00
Clinics & Labs - Pneumococcal Conjugate (PCV13)	\$	270.00
Clinics & Labs - DTaP	\$	33.00
Clinics & Labs - MMR	\$	120.00
Clinics & Labs - IPV	\$	39.00
Clinics & Labs - Td Adult	\$	41.00
Clinics & Labs - Tdap	\$	45.00
Clinics & Labs - Varicella	\$	210.00
Clinics & Labs - Pneumonia (PPV23)	\$	127.00
Clinics & Labs - Menomune	\$	154.00
Clinics & Labs - Menactra	\$	158.00
Clinics & Labs - Zostavax	\$	394.00
Clinics & Labs - Hepatitis B (Heplisav-B) 2-dose series (Adult)	\$	394.00
Clinics & Labs - Hep B Ped	\$	55.00
Clinics & Labs - Hep B Adult		
Clinics & Labs - Shingrix (Shingles) - Adult	\$	176.00
Clinics & Labs - Audiometer Hearing Screening	\$	12.00
Clinics & Labs - OAE Hearing Screening	\$	12.00
Clinics & Labs - Developmental Screening	\$	13.00
Clinics & Labs - Depression Screening	\$	5.00
Clinics & Labs - Vision Screening	\$	12.00
Clinics & Labs - Office/Outpatient Visit - (New) Brief	\$	116.00
Clinics & Labs - Office/Outpatient Visit - (New) Expanded	\$	192.00
Clinics & Labs - Office/Outpatient Visit - (New) Detailed	\$	282.00
Clinics & Labs - Office/Outpatient Visit - (New) Comprehensive	\$	354.00
Clinics & Labs - Office/Outpatient Visit- (Est) Brief	\$	50.00
Clinics & Labs - Office/Outpatient Visit- (Est) Problem	\$	83.00
Clinics & Labs - Office/Outpatient Visit- (Est) Expanded	\$	114.00
Clinics & Labs - Office/Outpatient Visit- (Est) Detailed	\$	177.00
Clinics & Labs - Office/Outpatient Visit- (Est) Comprehensive	\$ \$	264.00
Clinics & Labs - INIT PM E/M (New) Pat (Inf) Age 0-1	\$ \$	131.00 131.00
Clinics & Labs - INIT PM E/M (New) Pat Age 1-4	Ş	131.00

Public Health - cont.		
Fee Schedule - Item	FY 2023/	2024 Fees
Clinics & Labs - INIT PM E/M (New) Pat Age 5-11 (FP)	\$	223.00
Clinics & Labs - INIT PM E/M (New) Pat Age 5-11 (EP)	\$	131.00
Clinics & Labs - INIT PM E/M (New) Pat Age 12-17 (FP)	\$	245.00
Clinics & Labs - INIT PM E/M (New) Pat Age 12-17 (EP)	\$	131.00
Clinics & Labs - INIT PM E/M (New) Pat Age 18-39 (FP)	\$	242.00
Clinics & Labs - INIT PM E/M (New) Pat Age 18-39 (EP)	\$	131.00
Clinics & Labs - INIT PM E/M (New) Pat Age 40-64	\$	289.00
Clinics & Labs - PER PM REEVAL (Est) Pat (Inf) Age 0-1	\$	131.00
Clinics & Labs - PREV VISIT Est Age 1-4	\$	131.00
Clinics & Labs - PREV VISIT Est Age 5-11 (FP)	\$	212.00
Clinics & Labs - PREV VISIT Est Age 5-11 (EP)	\$	131.00
Clinics & Labs - PREV VISIT Est Age 12-17 (FP)	\$	212.00
Clinics & Labs - PREV VISIT Est Age 12-17 (EP)	\$	131.00
Clinics & Labs - PREV VISIT Est Age 18-39 (FP)	\$	206.00
Clinics & Labs - PREV VISIT Est Age 18-39 (EP)	\$	131.00
Clinics & Labs - PREV VISIT Est Age 40-64 (FP)	\$	229.00
Clinics & Labs - Substance Abuse Scrn. 15 Min. Intervention	\$	45.00
Clinics & Labs - M-Chat	\$	-
Clinics & Labs - Rapid HIV - Oraquick	\$	28.00
Clinics & Labs - Rapid HIV - Alere	\$	18.00
Clinics & Labs - Depo-Provera (150mg)	\$	26.00
Clinics & Labs - IUD Device - Paragard	\$	248.00
Clinics & Labs - IUD Device - Kyleena	\$	250.00
Clinics & Labs - IUD Device - Mirena	\$	250.00
Clinics & Labs - IUD Device - Liletta	\$	50.00
Clinics & Labs - Nexplanon Device	\$	364.00
Clinics & Labs - Nuva-Ring (3 Mth)	\$	15.00
Clinics & Labs - Contraceptive Patch (1 Mth)	\$	43.00
Clinics & Labs - Birth Control Pills (per Pack)	\$	4.00
Clinics & Labs - Male Condoms	\$	0.09
Clinics & Labs - PPD Reading Placed Elsewhere	\$	10.00
Clinics & Labs - Pill Replacement (Per Pack)	\$	5.00
Clinics & Labs - ERRN STD Screening (Per 15 Min.)	\$	27.00
Clinics & Labs - TB Nurse Visit (Per 15 Min.)	\$	27.00

Environmental Health		
Fee Schedule - Item	FY 2023,	/2024 Fees
Soil Site Application - 3-6 BR Home (Per Lot)	\$	232.00
SS1 480-1500 GPD (Business or Church)	\$	489.00
SS2 1500-3000 GPD	\$	739.00
SS3 >3000 GPD	\$	2,604.00
REV Revisit	\$	64.00
RED Redraw IP/CA	\$	43.00
LLP LLP System	\$	362.00
TPN T & J Panel New	\$	349.00
CGN Conventional or Alter., Gravity, new	\$	365.00
CGR Conv. or Alter., Grav., T&J Panel Rpr	\$	232.00
PMP Any Pump installation (new only)	\$	71.00
MHP Mobile Home Conn. In Existing Park	\$	133.00
HDR Health Dept. Release	\$	64.00
WCP Water Supply Well Const. NFHC Permit	\$	398.00
DCP Drinking Water Well Const. Permit	\$	489.00
WAB Well Abandonment	\$	176.00
WSB Water Sample, Bacteria	\$	52.00
WSF Water Sample Fluoride	\$	54.00
WSI Water Sample Inorganic	\$	102.00
WSN Water Sample Nitrate/Nitrite	\$	54.00
WSP Water Sample Pesticide	\$	121.00
WSL Water Sample Petroleum	\$	121.00
WSO Water Sample Organic (VOA)	\$	121.00
WSU Water Sample Uranium (plus three metals)	\$	103.00
WIB Water Sample Iron Reducing Bacteria	\$	86.00
WSR Water Sample Sulfate Reducing Bacteria	\$	96.00
WIN Water Supply Inorganic and Nitrate	\$	108.00
SAF Swimming Pool Annual Fee	\$	148.00
SSP Secondary Pool at Same Site	\$	37.00
SPR Swimming Pool Plan Review	\$	269.00
SPRF Swimming Pool Revisit Fee	\$	64.00
FSR Food Service Plan Review		
FRP Foodservice Remodel, Plan Review	\$	140.00
TAP Tattoo Artist Annual Permit Fee	\$	140.00
*TEW Tattoo/Permanent Makeup Artist Educational Workshop Fee Up to 4		
Students	\$	140.00
*TES Tattoo/Permanent Makeup Artist Educational Workshop Fee For Each		_
Enrolled Artist beyond 4	\$	36.00
SAP Seafood Mkt Annual Permit Fee		

TFE Temporary Food Establishment Fee

Environmental Health - cont.

Fee Schedule - Item	EV 2022 /2024 E
Tree Schedule - Item	FY 2023/2024 Fees

* A Tattoo/Permanent Makeup Artist Educational Workshop is a course of instruction for tattoo/permanent makeup artists which will last no longer than 5 days at one location and for which no fee is charged to apply a tattoo or permanent makeup to a patron, model or customer. The base fee shall be \$100 for the instructor and up to 4 students. The permit fee for each additional student and/or instructor beyond the first 4 artists will be \$26.00 each. 136 LDS Dust Sample (Each) 24 Hour Turn Around LSS Soil Sample (Each) 24 Hour Turn Around 12.00 \$ LPS Paint Chip Sample (Each) 24 Hour Turn Around 10.00 \$ LWS Lead in Drinking Water (Each) 96 Hour Turn Around 36.00 LWS Lead in Drinking Water (Each) 48 Hour Turn Around 49.00 LWS Lead in Drinking Water (Each) 24 Hour Turn Around 83.00

NC Cooperative Extension

Fee Schedule - Item	FY 2023/2024 Fees
4-H Projects (Varies)	Free - \$25
4-H Curriculum Guides/Kits (Varies)	Free - \$100

Cleveland Avenue Dental Clinic

Fee Schedule - Item	FY 2023/2024 Fees	
Periodic oral evaluation - established patient	\$	47.00
Limited oral evaluation - problem focused	\$	68.00
Comp oral evaluation for a patient under three years of age	\$	63.00
Comprehensive oral eval new/established patient	\$	78.00
FMX	\$	125.00
First PA	\$	26.00
Additional PA	\$	21.00
Occlusal Film	\$	32.00
Single Bitewing	\$	21.00
Bitewing - 2 films	\$	32.00
Bitewing - 3 films	\$	47.00
Bitewing - 4 films	\$	57.00
Film/Panoramic	\$	104.00
Prophylaxis - Adult	\$	68.00
Prophylaxis - Child	\$	52.00
Fluoride Topical - Adult	\$	26.00
Fluoride Topical - Child	\$	26.00
Sealant per Tooth	\$	52.00

Cleveland Avenue Dental Clinic - cont.	
Fee Schedule - Item	/2024 Fees
Space Maintainer - Fixed - Unilateral	\$ 332.00
Space Maintainer - Fixed - Bilateral	\$ 466.00
Space Maintainer - Replacement	\$ 57.00
Amalgam - 1 surface	\$ 114.00
Amalgam - 2 surfaces	\$ 145.00
Amalgam - 3 surfaces	\$ 1,166.00
Amalgam - 4 surfaces	\$ 187.00
Resin-based Composite - Anterior - 1 surface	\$ 114.00
Resin-based Composite - Anterior - 2 surfaces	\$ 145.00
Resin-based Composite - Anterior - 3 surfaces	\$ 171.00
Resin-based Composite - Anterior - 4 surfaces	\$ 213.00
Resin-based Composite - Posterior - 1 surface	\$ 140.00
Resin-based Composite - Posterior - 2 surfaces	\$ 207.00
Resin-based Composite - Posterior - 3 surfaces	\$ 254.00
Resin-based Composite - Posterior - 4 surfaces	\$ 301.00
PFM Crown	\$ 900.00
Gold Crown (Cast)	\$ 900.00
Recement Crown	\$ 78.00
SSC - Primary - under 21	\$ 259.00
SSC - Permanent - under 21	\$ 270.00
Sedative Filling	\$ 52.00
Core Buildup with pin	\$ 176.00
Pin Retention per Tooth	\$ 47.00
Pulp Cap - direct	\$ 52.00
Pulpotomy	\$ 140.00
Pulpal Therapy-Anterior	\$ 249.00
Pulpal Therapy-Posterior	\$ 311.00
RCT-Anterior	\$ 539.00
RTC-Bicuspid	\$ 642.00
RCT-Molar	\$ 828.00
Periodontal scaling & root planing - 4+ teeth per quadrant	\$ 176.00
Periodontal scaling & root planing - 1-3 teeth per quadrant	\$ 114.00
Full Mouth Debridement	\$ 120.00
Denture-Upper	\$ 1,015.00
Denture-Lower	\$ 1,015.00
Upper Resin Partial	\$ 751.00
Upper Resin Partial	\$ 751.00
Upper Metal Partial	\$ 1,044.00
Lower Metal Partial	\$ 1,044.00
Upper Flexible Valplast Partial	\$ 669.00
Lower Flexible Valplast Partial	\$ 669.00
Replace tooth (denture	\$ 99.00
Repair Resin Denture	\$ 125.00
Repair Cast Framework	\$ 137.00
Repair/Replace broken clasp	\$ 192.00

\boldsymbol{c}	مبرما	land	Avenue	Dental	Clinic -	cont
u	ICVC	ıaııu	Avenue	Delitai		COIIL.

Add tooth to partial Add clasp to partial Upper Reline-Office Lower Reline-Office Upper Denture Reline-Lab Lower Denture Reline-Lab Lower Partial Reline-lab Lower Partial Reline-lab Lower Partial Reline-Lab Upper Flipper Lower Flipper Shadian	Fee Schedule - Item	FY 2023/2	FY 2023/2024 Fees		
Add clasp to partial Upper Reline-Office Lower Reline-Office S 18 Upper Denture Reline-Lab Upper Denture Reline-Lab S 18 Upper Partial Reline-Lab S 18 Upper Partial Reline-Lab S 18 Upper Partial Reline-Lab S 18 Upper Pilipper S 18 Upper Flipper S 18 Upper Flip	Replace Broken Tooth	\$	105.00		
Upper Reline-Office \$ 18 Lower Reline-Office \$ 18 Upper Denture Reline-Lab \$ 33 Lower Denture Reline-Lab \$ 33 Upper Partial Reline-lab \$ 28 Lower Partial Reline-Lab \$ 28 Upper Flipper \$ 43 Upper Flipper \$ 44 Upper Flipper	Add tooth to partial	\$	156.00		
Lower Reline-Office \$ 18 Upper Denture Reline-Lab \$ 31 Lower Denture Reline-Lab \$ 32 Upper Partial Reline-lab \$ 28 Lower Partial Reline-Lab \$ 28 Upper Flipper \$ 42 Upper Flipper \$ 43 U	Add clasp to partial	\$	161.00		
Upper Denture Reline-Lab Lower Denture Reline-Lab S Upper Partial Reline-lab S Lower Partial Reline-Lab S Upper Flipper S Upper Flipper S Lower Flipper S Tissue Conditioning-Max Tissue Conditioning-mand S Extraction coronal remnant S Extraction-simple S Extraction-Surgical S Extraction-Impacted S Emergency Palliative Tx Nitrous Occlusal Guard S S S S S S S S S S S S S S S S S S S	Upper Reline-Office	\$	182.00		
Lower Denture Reline-Lab Upper Partial Reline-lab Lower Partial Reline-Lab Upper Flipper Upper Flipper Lower Flipper State Conditioning-Max Tissue Conditioning-mand Statraction coronal remnant Extraction-simple Extraction-Surgical Extraction-Impacted Emergency Palliative Tx Nitrous Occlusal Guard State St	Lower Reline-Office	\$	182.00		
Upper Partial Reline-lab Lower Partial Reline-Lab Upper Flipper Lower Flipper Lower Flipper Tissue Conditioning-Max Tissue Conditioning-mand Extraction coronal remnant Extraction-simple Extraction-Surgical Extraction-Impacted Emergency Palliative Tx Nitrous Occlusal Guard \$ 28 28 28 28 28 28 28 29 20 20 20 20 20 20 20 20 20	Upper Denture Reline-Lab	\$	311.00		
Lower Partial Reline-Lab Upper Flipper Lower Flipper S Lower Flipper S Tissue Conditioning-Max Tissue Conditioning-mand S Extraction coronal remnant Extraction-simple Extraction-Surgical Extraction-Impacted Extraction-Impacted Emergency Palliative Tx Nitrous Occlusal Guard S 28 28 28 28 28 28 28 28 28 28 28 28 28	Lower Denture Reline-Lab	\$	311.00		
Upper Flipper \$ 425 Lower Flipper \$ 425 Tissue Conditioning-Max \$ 105 Tissue Conditioning-mand \$ 105 Extraction coronal remnant \$ 125 Extraction-simple \$ 125 Extraction-Surgical \$ 225 Extraction-Impacted \$ 225 Emergency Palliative Tx \$ 75 Nitrous \$ 75 Occlusal Guard \$ 37	Upper Partial Reline-lab	\$	285.00		
Lower Flipper \$ 425 Tissue Conditioning-Max \$ 105 Tissue Conditioning-mand \$ 105 Extraction coronal remnant \$ 125 Extraction-simple \$ 125 Extraction-Surgical \$ 205 Extraction-Impacted \$ 225 Emergency Palliative Tx \$ 75 Nitrous \$ 75 Occlusal Guard \$ 37	Lower Partial Reline-Lab	\$	285.00		
Tissue Conditioning-Max \$ 10 Tissue Conditioning-mand \$ 10 Extraction coronal remnant \$ 12 Extraction-simple \$ 13 Extraction-Surgical \$ 20 Extraction-Impacted \$ 24 Emergency Palliative Tx \$ 7 Nitrous \$ 7 Occlusal Guard \$ 37	Upper Flipper	\$	414.00		
Tissue Conditioning-mand \$ 100 Extraction coronal remnant \$ 120 Extraction-simple \$ 130 Extraction-Surgical \$ 200 Extraction-Impacted \$ 220 Emergency Palliative Tx \$ 7 Nitrous \$ 7 Occlusal Guard \$ 37	Lower Flipper	\$	414.00		
Extraction coronal remnant \$ 12 Extraction-simple \$ 13 Extraction-Surgical \$ 20 Extraction-Impacted \$ 24 Emergency Palliative Tx \$ 7 Nitrous \$ 7 Occlusal Guard \$ 37	Tissue Conditioning-Max	\$	104.00		
Extraction-simple \$ 13 Extraction-Surgical \$ 20 Extraction-Impacted \$ 22 Emergency Palliative Tx \$ 7 Nitrous \$ 7 Occlusal Guard \$ 37	Tissue Conditioning-mand	\$	104.00		
Extraction-Surgical \$ 20 Extraction-Impacted \$ 24 Emergency Palliative Tx \$ 7 Nitrous \$ 7 Occlusal Guard \$ 37	Extraction coronal remnant	\$	125.00		
Extraction-Impacted \$ 224 Emergency Palliative Tx \$ 7 Nitrous \$ 7 Occlusal Guard \$ 37	Extraction-simple	\$	135.00		
Emergency Palliative Tx \$ 77 Nitrous \$ 77 Occlusal Guard \$ 37	Extraction-Surgical	\$	207.00		
Nitrous \$ 7000 \$ 3700 \$	Extraction-Impacted	\$	249.00		
Occlusal Guard \$ 37	Emergency Palliative Tx	\$	78.00		
	Nitrous	\$	78.00		
Night Guard	Occlusal Guard	\$	373.00		
Night Gualu \$ 20	Night Guard	\$	207.00		

COMMUNITY PARKS

Fee Schedule - Item	FY 2023/	'2024 Fees
C.G. Hill Park - Gazebo Courtyard (Daily) Monday - Thursday	\$	85.00
C.G. Hill Park - Gazebo Courtyard (Daily) Friday - Sunday	\$	100.00
Horizons Park - Softball Field (Hourly)	\$	20.00
Horizons Park - Picnic Shelter (Daily) Monday - Thursday	\$	85.00
Horizons Park - Picnic Shelter (Daily) Friday - Sunday	\$	100.00
Joanie Moser Park - Picnic Shelter (Daily) Monday - Thursday	\$	85.00
Joanie Moser Park - Picnic Shelter (Daily) Friday - Sunday	\$	100.00
Joanie Moser Park - Softball Field (Hourly)	\$	20.00
Joanie Moser Park - Tennis Courts (Hourly)	\$	2.00
Joanie Moser Park - Tennis Courts Lessons/Teams (Hourly)	\$	5.00
Kernersville Lake Park - Picnic Shelter (Daily) Monday - Thursday	\$	85.00
Kernersville Lake Park - Picnic Shelter (Daily) Friday - Sunday	\$	100.00
Kernersville Lake Park - Paddle Boats (30 Minutes)	\$	5.00
Kernersville Lake Park - Row Boats (3 Hours)	\$	5.00
Triad Park - Walks/5k's {750 or less}	\$	800.00
Triad Park - Walks/5k's {750 or less} + amphitheatre	\$	1,600.00
Triad Park - Walks/5k's {750 - 1,500} amphitheatre included	\$	2,000.00
Triad Park - Concerts {1,500 or less}	\$	2,000.00
Triad Park - Concerts {1,500 or more}	\$	4,000.00

COMMUNITY PARKS -cont.

Fee Schedule - Item	FY 2023	FY 2023/2024 Fees	
Triad Park - Cross Country (Per Participant)	\$	3.00	
Triad Park - Shelter #1 (Daily) Monday- Thursday	\$	135.00	
Triad Park - Shelter #1 (Daily) Friday - Sunday	\$	180.00	
Triad Park - Shelter #2 - Gazebo - Park Hours		No Charge	
Triad Park - Shelter #3 - Gazebo - Park Hours		No Charge	
Triad Park - Shelter #4 (Daily) Monday - Thursday	\$	105.00	
Triad Park - Shelter #4 (Daily) Friday - Sunday	\$	120.00	
Triad Park - Shelter #5 - Gazebo - Park Hours		No Charge	
Triad Park - Shelter #6 (Daily) Monday - Thursday	\$	135.00	
Triad Park - Shelter #6 (Daily) Friday - Sunday	\$	180.00	
Triad Park - Shelter #7 (Daily) Monday - Thursday	\$	135.00	
Triad Park - Shelter #7 (Daily) Friday - Sunday	\$	180.00	
Triad Park - Shelter #8 - Gazebo - Park Hours		No Charge	
Triad Park - Soccer Field (Hourly)	\$	20.00	
Triad Park - Softball Field (Hourly)	\$	20.00	
Triad Park - Vendor Area 1 (Daily)	\$	100.00	
Triad Park - Vendor Area 7 (Daily)	\$	100.00	
Triad Park - Volley Ball Courts (Hourly)	\$	4.00	
Triad Park - Woodland Hall (10 Hours) Monday -Thursday	\$	900.00	
Triad Park - Woodland Hall (10 Hours) Friday - Sunday	\$	1,200.00	
Triad Park - Woodland Hall (Extra Hour)	\$	100.00	
Triad Park - Gazebo	\$	45.00	
Union Cross Park - Picnic Shelter (Daily) Monday - Thursday	\$	85.00	
Union Cross Park - Picnic Shelter (Daily) Friday - Sunday	\$	100.00	
Union Cross Park - Tennis Courts (Hourly)	\$	2.00	
Union Cross Park - Tennis Courts (Hourly) Lessons or Teams	\$	5.00	
Union Cross Park - Softball Field (Hourly)	\$	20.00	
Union Cross Park - Softball Field (Hourly) w/ Lights and Bases	\$	25.00	
Union Cross Park - Scoreboard (Daily/per Field)	\$	5.00	
Union Cross Park - Concession Building (Hourly)	\$	10.00	
Walkertown Community Park - Picnic Shelter (Daily) Monday - Thursday	\$	85.00	
Walkertown Community Park - Picnic Shelter (Daily) Friday - Sunday	\$	100.00	
Walkertown Community Park - Tennis Courts (Hourly)	\$	2.00	
Walkertown Community Park - Tennis Courts (Hourly) Lessons or Teams	\$	5.00	
Walkertown Community Park - Softball Field (Hourly)	\$	20.00	
Walkertown Community Park - Soccer Field (Hourly)	\$	20.00	

TANGLEWOOD PARK		
Fee Schedule - Item	FY 202	3/2024 Fees
Vehicle Entrance Fees - Per Vehicle	\$	2.00
Vehicle Entrance Fees - Per Bus	\$	8.00
Vehicle Entrance Fees - Annual Vehicle Pass	\$	25.00
Vehicle Entrance Fees - Annual Bus Pass	\$	50.00
Facility Rentals - Shelter #1 - Weekday	\$	200.00
Facility Rentals - Shelter #1 - Weekend	\$	250.00
Facility Rentals - Shelter #2 - Weekday	\$	200.00
Facility Rentals - Shelter #2 - Weekend	\$	250.00
Facility Rentals - Shelter #3 - Weekday	\$	200.00
Facility Rentals - Shelter #3 - Weekend	\$	250.00
Facility Rentals - Shelter #4 - Weekday	\$	225.00
Facility Rentals - Shelter #4 - Weekend	\$	300.00
Facility Rentals - Family Shelter	\$	150.00
Facility Rentals - Chapel - Weekday	\$	200.00
Facility Rentals - Chapel - Weekend	\$	275.00
Facility Rentals - Arbor	\$	450.00
Facility Rentals - Barn - Weekday	\$	1,000.00
Facility Rentals - Barn - Weekend	\$	1,400.00
Facility Rentals - Walnut Hall - Weekday	\$	350.00
Facility Rentals - Walnut Hall - Weekend	\$	500.00
Facility Rentals - Clubhouse Ballroom	\$	600.00
Facility Rentals - Full Manor House*	\$	650.00
Facility Rentals - Manor House Trophy Room with Library and Front Veranda	\$	350.00
Facility Rentals - Manor House Rock Fireplace Room and 20's Room	\$	300.00
Facility Rental - Full Manor House {Public Spaces}	\$	600.00
Facility Rentals - Grill Room	\$	125.00
Facility Rentals - Concert Shell Area	Fo	Special Events
Facility Rentals - The Arbor	\$	450.00
Wedding Packages - Barn, Manor House, Arbor*	\$	6,000.00
Wedding Packages - Manor House and Arbor*	\$	4,500.00
Accomodations - Manor House Double Room (Nightly)	\$	95.00
Accomodations - Manor House Standard Room (Nightly)	\$	125.00
Accomodations - Manor House Master Room (Nightly)	\$	150.00
Accomodations - Cottage # 1, 3, and 4 (Weekly)	\$	600.00
Accomodations - Cottage # 1, 3, and 4 (Nightly) Two-night minimum	\$	150.00
Accomodations - Cottage # 2 (Weekly)	\$	900.00
Accomodations - Cottage # 2 (Nightly) Two-night minimum	\$	200.00
Accomodations - Lodge Apartment (Weekly)	\$	800.00
Accomodations - Lodge Apartment (Nightly) Two night minimum	\$	175.00
Accomodations - Guest House (Weekly)	\$	1,200.00
Accomodations - Guest House (Nightly) Two night minimum	\$	275.00
RV Campground - Nightly Rate (6 maximum people per site/per night)	\$	40.00
RV Campground - Dumping Fee (Per occurance)	\$	25.00

TA	NGI	FW	don'	PARK	- cont.

Fee Schedule - Item	FY 202	3/2024 Fees
RV Campground - Shelter	\$	75.00
Tennis - Hard Courts (Hourly)	\$	5.00
Tennis - Clay Courts (Hourly)	\$	10.00
Stables - Guided Trail Rides - Horse (Hourly)	\$	35.00
Stables - Ponyrides (Hourly)	\$	50.00
Stables - Hayrides without Entertainment	\$	135.00
Stables - Hayrides with Entertainment	\$	210.00
Stables - Pumpkin Pick Hayrides	\$	200.00
Stables - Carriage Rides (90 Minutes)	\$	350.00
Stables - Carriage Rides (Each Additional Hour)	\$	100.00
Mallard Lake - Paddle Boats (Half-Hour)	\$	5.00
Mallard Lake - Fishing Pass (Daily)	\$	1.50
Mallard Lake - Fishing Pass (Annual)	\$	30.00
Aquatic Center - Senior Citizens (55 +) - Daily Pass	\$	7.00
Aquatic Center - Children (3-5 yrs.) - Daily Pass	\$	7.00
Aquatic Center - Children (2 and under) - Daily Pass		Free
Aquatic Center - Camground & Manor House Guests	\$	6.00
Aquatic Center - Group Rate	\$	6.00
Aquatic Center - All Others - Daily Pass	\$	8.00
Aquatic Center - Family Season Pass (Up to 5 family members & Gate Pass)	\$	400.00
Aquatic Center - Family Season Pass (Up to 2 family members & Gate Pass)	\$	225.00
Aquatic Center - Individual Season Pass	\$	150.00
Aquatic Center - Seniors (55+) - Season Pass	\$	100.00
Aquatic Center - Children (3-5 yrs.) - Season Pass	\$	100.00
Golf - Green Fees & Cart Fees - Championship Course - Weekdays	\$	54.00
Golf - Green Fees & Cart Fees - Championship Course - Weekends	\$	64.00
Golf - Green Fees & Cart Fees - Championship Course - Juniors (17 & Under) - Weekdays/V	\$	37.00
Golf - Cart Fee Members - Championship Course - (regular) - Weekdays	\$	17.00
Golf - Cart Fee Members - Championship Course - (juniors/seniors) - Weekdays	\$	13.00
Golf - Green Fees - Championship Course - Weekdays	\$	37.00
Golf - Green Fees - Championship Course - Weekends	\$	47.00
Golf - Walking Fee - Championship Course - Weekdays	\$	37.00
Golf - Walking Fee - Championship Course - Weekends	\$	47.00
Golf - Walking Fee - Championship Course - Seniors (55+) - Weekdays	\$	24.00
Golf - Walking Fee - Championship Course - Juniors (17 & Under) - Weekdays/Weekends	\$	24.00
Golf - Twilight Rates - Championship Course - After 4:00pm beginning April 1	\$	34.00
Golf - Club Rental - Championship Course	\$	25.00
Golf - Green Fees & Cart Fees - Reynolds Course - Weekdays	\$	34.00
Golf - Green Fees & Cart Fees - Reynolds Course - Weekends	\$	40.00
Golf - Cart Fee Members - Reynolds Course - (regular) - Weekdays	\$	17.00
Golf - Cart Fee Members - Reynolds Course - (juniors/seniors) - Weekdays	\$	13.00

TANGLEWOOD PARK - cont.

Fee Schedule - Item	FY 20	23/2024 Fees
Golf - Green Fees - Reynolds Course - Weekdays	\$	25.00
Golf - Green Fees - Reynolds Course - Weekends	\$	29.00
Golf - Walking Fee - Reynolds Course - Weekdays	\$	25.00
Golf - Walking Fee - Reynolds Course - Weekends	\$	29.00
Golf - Walking Fee - Reynolds Course - Seniors (55+) - Weekdays	\$	16.00
Golf - Walking Fee - Reynolds Course - Juniors (17 & Under) - Weekdays/Weekends	\$	16.00
Golf - Twilight Rates - Reynolds Course - After 4:00pm beginning April 1	\$	24.00
Golf - Annual Membership - Senior (55+) - Both Courses - Weekdays	\$	1,525.00
Golf - Annual Membership - Senior (55+) - Reynolds Course - Weekdays	\$	750.00
Golf - Annual Membership - Individual - Both Courses - Weekdays/Weekends	\$	2,300.00
Golf - Annual Membership - Senior Family - Both Courses - Weekdays	\$	2,000.00
Golf - Annual Membership - Family (up to 4 members) - Both Courses - Weekdays/Weeke	r \$	3,270.00
Golf - Annual Membership - Two-Family Members - Both Courses - Weekdays/Weekends	\$	3,000.00
Golf - Annual Membership - Junior (17 & Under) - Both Courses - Weekdays/Weekends	\$	1,525.00
Golf - Annual Membership - Junior (17 & Under) - Reynolds Course - Weekdays/Weekends	\$	750.00
Golf - Annual Membership - Driving Range	\$	450.00
Golf - Par 3 - Individual (Monday-Friday)	\$	11.00
Golf - Par 3 - Individual Senior (Monday-Friday)	\$	8.00
Golf - Par 3 - Individual Children - 12 & under (Monday-Friday)	\$	8.00
Golf - Par 3 - Weekend (Per Player)	\$	12.00
Golf - Par 3/Driving Range - Club Rental	\$	1.00
Golf - Driving Range - Basket of Range Balls (Small)	\$	4.00
Golf - Driving Range - Basket of Range Balls (Medium)	\$	7.00
Golf - Driving Range - Basket of Range Balls (Large)	\$	12.00
* Required Security Deposit of \$250.00		

^{*} Required Security Deposit of \$250.00

Library

Fee Schedule - Item	FY 2023/2024 Fees	
Library Cards - Non-Residents (Annual Fee)	\$	25.00
Late Charges - Videos/DVDs (Per Day)	\$	2.00
Late Charges - Videos/DVDs (Maximum fine per item)	\$	20.00
Late Charges - eBook Readers (Per Day)	\$	5.00
Late Charges - eBook Readers (Maximum fine per item)	\$	250.00
Late Charges - Interlibrary Loans	Assessed by l	ending institution
Library Card Replacement* - First Replacement	\$	1.00
Library Card Replacement* - Each Subsequent Replacement	\$	5.00

^{*}Library cards are replaced for free in certain qualifying circumstances

Smith Reynolds Airport		
Fee Schedule - Item	FY 2023/20)24 Fees
Fuel Flowage Fees		<u>.</u>
Fuel Flowage Fee - Per Gallon	\$	0.10
Aircraft Landing Fees		
Aircraft Landing Fees - Commercial Landing Fee per 1,000 pounds	\$	1.25
Aircraft Landing Fees - Non-Commercial Landing Fee per 1,000 pounds	\$	1.25
Aircraft Landing Fees - Acting on behalf of the military under the jurisdictional control of		
the armed forces of the United States or the National Guard	Exempt	
Tiedown Rates and Transient Aircraft Parking Apron		
South Ramp - All Classes of Aircraft (per space) Day	\$	10.00
South Ramp - All Classes of Aircraft (per space) Month	\$	50.00
Main Terminal Ramp - Class 1 (Per Day) - Wingspan less than 40 feet	\$	15.00
Main Terminal Ramp - Class 2 (Per Day) - Wingspan between 40 and 90 feet	\$	35.00
Main Terminal Ramp - Class 3 (Per Day) - Wingspan between 90 and 130 feet	\$	65.00
Main Terminal Ramp - Class 4 (Per Day) - Wingspan over 130 feet	\$	150.00
Blimp Storage and Operations (Per Day)	\$	150.00
Hangar Rates		
Airport Owned Small T-Hangars (Per Month)	\$	265.00
Airport Owned Large T-Hangars (Per Month)	\$	370.00
Corporate Hangar 2 Transiant Day Rates	Rates 80% of FBO's fee	
Land Rents		
	10%-12% c	of Fair Market
	Value and/	or appraised
		nd per annum
Non-Aviation Landside Rent	or as other	wise
Airside Unimproved (Raw Ground) - per SF/year	\$	0.32
Airside Improved - (Ramp) - per SF/year		
Office Rent		
Terminal Building	\$20/SF/Ye	ar
General Services	5,40000	/20245
Fee Schedule - Item		/2024 Fees
Hall of Justice ID Badges - First Issue	\$	10.00
Hall of Justice ID Badges - Bi-Annual Renewal	\$	10.00
Hall of Justice ID Badges - Replacement	\$	10.00
Tax		
Fee Schedule - Item	FY 2023	/2024 Fees
1/2 Map	\$	2.00
Full Map	\$	3.00
Property Cards	\$	0.50
Beverage License Application Fee - New Business - On-Premises Beer	\$	25.00
Beverage License Application Fee - New Business - Off-Premises Beer	\$	5.00
Beverage License Application Fee - New Business - On-Premises Wine	\$	25.00
Beverage License Application Fee - New Business - Off-Premises Beer	\$	25.00

FY 20	23/2024 Fees
\$	0.10
\$	0.25
\$	10.00
\$	20.00
\$	30.00
\$	-
\$	-
\$	-
\$	-
\$	-
\$	1.00
\$	1.00
\$	1.00
	Free Download
	Free Download
	Varies by Project
	Varies by Project
	Varies by Project
\$	25.00
	Actual Charges
	\$ \$ \$ \$ \$ \$ \$ \$ \$

Board of Elections

Fee Schedule - Item	FY 2023/202	24 Fees
Printed Maps (color or b/w) - 8.5" x 11"	\$	0.10
Printed Maps (color or b/w) - 11" x 17"	\$	0.25
Printed Maps (color or b/w) - 18" x 24"	\$	10.00
Printed Maps (color or b/w) - 24" x 36"	\$	20.00
Printed Maps (color or b/w) - 34" x 44"	\$	30.00
Digital Maps (Pdf) - all sizes	\$	-
Statistics & Data - Printed Lists (100 Pages +)	\$	25.00
CD - Media Format	\$25 +\$1.50 for Cost of CD	
Statistics & Data - CD (In-Person Pick Up)	\$	25.00
Statistics & Data - CD (Mailed)	\$	30.00
Statistics & Data - E-mail	\$	-
Statistics & Data - Copies (One-sided Sheet)*	\$	0.10
* First 10 pages are free; not for recurring visits		

Fee Schedule - Item FY 2023/2024 Fees Real Estate Instruments Fees Schedule - Item Fees Schedule - Item Deeds of Trust & Mortgages - First 35 Pages \$ 64.00 Deeds of Trust & Mortgages - Each Subsequent Page \$ 4.00 Standard Document - First 15 Pages \$ 26.00 Standard Document - Each Subsequent Page \$ 4.00 Plats - Per Sheet \$ 21.00 Non-Standard Document \$ 25.00 Satisfaction Instruments \$ - Multiple Instruments as One (Each) \$10 + Recording Fee Certified Copy - First Page \$ 5.00 Certified Copy - Each Subsequent Page \$ 0.25 UCC Filings \$ 0.25 UCC Filings \$ 38.00 1-2 Pages in Writing \$ 38.00 3-10 Pages in Writing \$ 38.00 3-10 Pages in Writing \$ 38.00 Each Subsequent Page over 10 \$ 2.00 Writtal Records \$ 10.00 Birth or Death Certificate (Certified Copy) \$ 10.00 Birth or Death Certificate (Uncertified Copy) \$ 10.00 Birth or Death Certificate (Wallet Sized) \$ 11.00
Deeds of Trust & Mortgages - First 35 Pages \$ 4.00 Deeds of Trust & Mortgages - Each Subsequent Page \$ 26.00 Standard Document - First 15 Pages \$ 26.00 Standard Document - Each Subsequent Page \$ 4.00 Plats - Per Sheet \$ 21.00 Non-Standard Document \$ 25.00 Satisfaction Instruments \$ 10 - Mortgages Multiple Instruments as One (Each) \$ 10 + Recording Fee Certified Copy - First Page \$ 5.00 Certified Copy - First Page \$ 2.00 Certified Copy (Per Page) \$ 2.00 Uncertified Copy (Per Page) \$ 38.00 1-2 Pages in Writing \$ 38.00 3-10 Pages in Writing \$ 38.00 4-10 Pages in Writing \$ 38.00 4-10 Pages in Writing \$ 38.00 Each Subsequent Page over 10 \$ 2.00 Written Response for Information \$ 38.00 Copy of Statement (Per Page) \$ 2.00 Wital Records \$ 10.00 Birth or Death Certificate (Certified Copy) \$ 10.00 Birth or Death Certificate (Wallet Sized) \$ 10.00 Out-of-C
Deeds of Trust & Mortgages - Each Subsequent Page \$ 26.00 Standard Document - First 15 Pages \$ 26.00 Standard Document - Each Subsequent Page \$ 4.00 Plats - Per Sheet \$ 21.00 Non-Standard Document \$ 25.00 Satisfaction Instruments \$ 10 + Recording Fee Multiple Instruments as One (Each) \$ 10 + Recording Fee Certified Copy - First Page \$ 5.00 Certified Copy (Fer Page) \$ 2.00 Uncertified Copy (Per Page) \$ 38.00 1-2 Pages in Writing \$ 38.00 3-10 Pages in Writing \$ 38.00 Each Subsequent Page over 10 \$ 2.00 Written Response for Information \$ 38.00 Copy of Statement (Per Page) \$ 2.00 Vital Records \$ 10.00 Birth or Death Certificate (Certified Copy) \$ 10.00 Birth or Death Certificate (Uncertified Copy) \$ 10.00 Birth or Death Certificate (Wallet Sized) \$ 24.00 Out-of-County Birth Certificate \$ 24.00 State Search Fee \$ 14.00 Delayed Birth Certificate \$ 20.00 <
Standard Document - First 15 Pages \$ 4.00 Standard Document - Each Subsequent Page \$ 4.00 Plats - Per Sheet \$ 21.00 Non-Standard Document \$ 25.00 Satisfaction Instruments \$ 10 + Recording Fee Multiple Instruments as One (Each) \$ 10 + Recording Fee Certified Copy - First Page \$ 5.00 Certified Copy - Each Subsequent Page \$ 2.00 Uncertified Copy (Per Page) \$ 2.00 Uncertified Spages in Writing \$ 38.00 3-10 Pages in Writing \$ 38.00 3-10 Pages in Writing \$ 38.00 Each Subsequent Page over 10 \$ 2.00 Written Response for Information \$ 38.00 Opy of Statement (Per Page) \$ 2.00 Vital Records \$ 10.00 Birth or Death Certificate (Certified Copy) \$ 10.00 Birth or Death Certificate (Uncertified Copy) \$ 0.50 Laminate Birth Certificate (Wallet Sized) \$ 11.00 Out-of-County Birth Certificate \$ 24.00 State Search Fee \$ 14.00 Delayed Birth Certificate \$ 35.00 Amendmen
Standard Document - Each Subsequent Page \$ 4.00 Plats - Per Sheet \$ 21.00 Non-Standard Document \$ 25.00 Satisfaction Instruments \$ - Multiple Instruments as One (Each) \$10 + Recording Fee Certified Copy - First Page \$ 5.00 Certified Copy - Each Subsequent Page \$ 2.00 Uncertified Copy (Per Page) \$ 2.02 Uncertified Subsequent Page \$ 3.02 UCC Filings \$ 3.80 1-2 Pages in Writing \$ 3.80 3-10 Pages in Writing \$ 3.80 3-10 Pages in Writing \$ 3.80 Each Subsequent Page over 10 \$ 3.80 Written Response for Information \$ 3.80 Copy of Statement (Per Page) \$ 10.00 Wital Records \$ 10.00 Birth or Death Certificate (Certified Copy) \$ 0.50 Birth or Death Certificate (Wallet Sized) \$ 0.50 Laminate Birth Certificate (Wallet Sized) \$ 11.00 Out-of-County Birth Ce
Plats - Per Sheet \$ 21.00 Non-Standard Document \$ 25.00 Satisfaction Instruments \$ - Multiple Instruments as One (Each) \$ 10 + Recording Fee Certified Copy - First Page \$ 5.00 Certified Copy (Per Page) \$ 2.00 Uncertified Copy (Per Page) \$ 0.25 UCC Filings \$ 38.00 3-10 Pages in Writing \$ 38.00 3-10 Pages in Writing \$ 38.00 6-20 Pages in Writing \$ 2.00 Written Response for Information \$ 38.00 Copy of Statement (Per Page) \$ 2.00 Vital Records \$ 10.00 Birth or Death Certificate (Certified Copy) \$ 10.00 Birth or Death Certificate (Uncertified Copy) \$ 0.50 Laminate Birth Certificate (Wallet Sized) \$ 11.00 Out-of-County Birth Certificate \$ 24.00 State Search Fee \$ 14.00 Delayed Birth Certificate \$ 20.00 Amendment \$ 35.00 Legitimation \$ 35.00
Non-Standard Document\$ 25.00Satisfaction Instruments\$ 10 + Recording FeeMultiple Instruments as One (Each)\$10 + Recording FeeCertified Copy - First Page\$ 5.00Certified Copy - Each Subsequent Page\$ 0.25Uncertified Copy (Per Page)\$ 0.25UCC Filings\$ 38.001-2 Pages in Writing\$ 38.003-10 Pages in Writing\$ 45.00Each Subsequent Page over 10\$ 2.00Written Response for Information\$ 38.00Copy of Statement (Per Page)\$ 2.00Vital Records\$ 10.00Birth or Death Certificate (Certified Copy)\$ 10.00Birth or Death Certificate (Uncertified Copy)\$ 0.50Laminate Birth Certificate (Wallet Sized)\$ 11.00Out-of-County Birth Certificate\$ 24.00State Search Fee\$ 14.00Delayed Birth Certificate\$ 20.00Amendment\$ 35.00Legitimation\$ 35.00
Satisfaction Instruments\$ 1.0 + Recording FeeMultiple Instruments as One (Each)\$10 + Recording FeeCertified Copy - First Page\$ 5.00Certified Copy - Each Subsequent Page\$ 2.00Uncertified Copy (Per Page)\$ 0.25UCC Filings****1-2 Pages in Writing\$ 38.003-10 Pages in Writing\$ 45.00Each Subsequent Page over 10\$ 2.00Written Response for Information\$ 38.00Copy of Statement (Per Page)\$ 2.00Vital Records***Birth or Death Certificate (Certified Copy)\$ 10.00Birth or Death Certificate (Uncertified Copy)\$ 0.50Laminate Birth Certificate (Wallet Sized)\$ 11.00Out-of-County Birth Certificate\$ 24.00State Search Fee\$ 14.00Delayed Birth Certificate\$ 20.00Amendment\$ 35.00Legitimation\$ 35.00
Multiple Instruments as One (Each)\$10 + Recording FeeCertified Copy - First Page\$ 5.00Certified Copy - Each Subsequent Page\$ 2.00Uncertified Copy (Per Page)\$ 0.25UCC Filings\$ 38.001-2 Pages in Writing\$ 38.003-10 Pages in Writing\$ 45.00Each Subsequent Page over 10\$ 2.00Written Response for Information\$ 38.00Copy of Statement (Per Page)\$ 2.00Vital Records\$ 10.00Birth or Death Certificate (Certified Copy)\$ 10.00Birth or Death Certificate (Uncertified Copy)\$ 11.00Cut-of-County Birth Certificate (Wallet Sized)\$ 24.00Out-of-County Birth Certificate\$ 24.00State Search Fee\$ 14.00Delayed Birth Certificate\$ 20.00Amendment\$ 35.00Legitimation\$ 35.00
Certified Copy - First Page\$ 5.00Certified Copy - Each Subsequent Page\$ 2.00Uncertified Copy (Per Page)\$ 0.25UCC Filings1-2 Pages in Writing\$ 38.003-10 Pages in Writing\$ 45.00Each Subsequent Page over 10\$ 2.00Written Response for Information\$ 38.00Copy of Statement (Per Page)\$ 2.00Vital Records\$ 10.00Birth or Death Certificate (Certified Copy)\$ 10.00Birth or Death Certificate (Wallet Sized)\$ 11.00Out-of-County Birth Certificate\$ 24.00State Search Fee\$ 14.00Delayed Birth Certificate\$ 20.00Amendment\$ 35.00Legitimation\$ 35.00
Certified Copy - Each Subsequent Page\$2.00Uncertified Copy (Per Page)\$0.25UCC Filings1-2 Pages in Writing\$38.003-10 Pages in Writing\$45.00Each Subsequent Page over 10\$2.00Written Response for Information\$38.00Copy of Statement (Per Page)\$2.00Vital Records*10.00Birth or Death Certificate (Certified Copy)\$10.00Birth or Death Certificate (Wallet Sized)\$11.00Out-of-County Birth Certificate\$24.00State Search Fee\$14.00Delayed Birth Certificate\$20.00Amendment\$35.00Legitimation\$35.00
Uncertified Copy (Per Page) \$ 0.25 UCC Filings 38.00 1-2 Pages in Writing \$ 38.00 3-10 Pages in Writing \$ 45.00 Each Subsequent Page over 10 \$ 2.00 Written Response for Information \$ 38.00 Copy of Statement (Per Page) \$ 2.00 Vital Records \$ 10.00 Birth or Death Certificate (Certified Copy) \$ 10.00 Birth or Death Certificate (Uncertified Copy) \$ 11.00 Cout-of-County Birth Certificate \$ 24.00 State Search Fee \$ 14.00 Delayed Birth Certificate \$ 20.00 Amendment \$ 35.00 Legitimation \$ 35.00
UCC Filings1-2 Pages in Writing\$ 38.003-10 Pages in Writing\$ 45.00Each Subsequent Page over 10\$ 2.00Written Response for Information\$ 38.00Copy of Statement (Per Page)\$ 2.00Vital Records\$ 10.00Birth or Death Certificate (Certified Copy)\$ 10.00Birth or Death Certificate (Uncertified Copy)\$ 0.50Laminate Birth Certificate (Wallet Sized)\$ 11.00Out-of-County Birth Certificate\$ 24.00State Search Fee\$ 14.00Delayed Birth Certificate\$ 20.00Amendment\$ 35.00Legitimation\$ 35.00
1-2 Pages in Writing\$38.003-10 Pages in Writing\$45.00Each Subsequent Page over 10\$2.00Written Response for Information\$38.00Copy of Statement (Per Page)\$2.00Vital RecordsBirth or Death Certificate (Certified Copy)\$10.00Birth or Death Certificate (Uncertified Copy)\$0.50Laminate Birth Certificate (Wallet Sized)\$11.00Out-of-County Birth Certificate\$24.00State Search Fee\$14.00Delayed Birth Certificate\$20.00Amendment\$35.00Legitimation\$35.00
3-10 Pages in Writing\$45.00Each Subsequent Page over 10\$2.00Written Response for Information\$38.00Copy of Statement (Per Page)\$2.00Vital RecordsBirth or Death Certificate (Certified Copy)\$10.00Birth or Death Certificate (Uncertified Copy)\$0.50Laminate Birth Certificate (Wallet Sized)\$11.00Out-of-County Birth Certificate\$24.00State Search Fee\$14.00Delayed Birth Certificate\$20.00Amendment\$35.00Legitimation\$35.00
Each Subsequent Page over 10\$2.00Written Response for Information\$38.00Copy of Statement (Per Page)\$2.00Vital Records**** Birth or Death Certificate (Certified Copy)\$10.00Birth or Death Certificate (Uncertified Copy)\$0.50Laminate Birth Certificate (Wallet Sized)\$11.00Out-of-County Birth Certificate\$24.00State Search Fee\$14.00Delayed Birth Certificate\$20.00Amendment\$35.00Legitimation\$35.00
Written Response for Information\$ 38.00Copy of Statement (Per Page)\$ 2.00Vital RecordsBirth or Death Certificate (Certified Copy)\$ 10.00Birth or Death Certificate (Uncertified Copy)\$ 0.50Laminate Birth Certificate (Wallet Sized)\$ 11.00Out-of-County Birth Certificate\$ 24.00State Search Fee\$ 14.00Delayed Birth Certificate\$ 20.00Amendment\$ 35.00Legitimation\$ 35.00
Copy of Statement (Per Page)\$2.00Vital RecordsBirth or Death Certificate (Certified Copy)\$10.00Birth or Death Certificate (Uncertified Copy)\$0.50Laminate Birth Certificate (Wallet Sized)\$11.00Out-of-County Birth Certificate\$24.00State Search Fee\$14.00Delayed Birth Certificate\$20.00Amendment\$35.00Legitimation\$35.00
Vital RecordsBirth or Death Certificate (Certified Copy)\$ 10.00Birth or Death Certificate (Uncertified Copy)\$ 0.50Laminate Birth Certificate (Wallet Sized)\$ 11.00Out-of-County Birth Certificate\$ 24.00State Search Fee\$ 14.00Delayed Birth Certificate\$ 20.00Amendment\$ 35.00Legitimation\$ 35.00
Birth or Death Certificate (Certified Copy) \$ 10.00 Birth or Death Certificate (Uncertified Copy) \$ 0.50 Laminate Birth Certificate (Wallet Sized) \$ 11.00 Out-of-County Birth Certificate \$ 24.00 State Search Fee \$ 14.00 Delayed Birth Certificate \$ 20.00 Amendment \$ 35.00 Legitimation \$ 35.00
Birth or Death Certificate (Uncertified Copy) \$ 0.50 Laminate Birth Certificate (Wallet Sized) \$ 11.00 Out-of-County Birth Certificate \$ 24.00 State Search Fee \$ 14.00 Delayed Birth Certificate \$ 20.00 Amendment \$ 35.00 Legitimation \$ 35.00
Laminate Birth Certificate (Wallet Sized)\$ 11.00Out-of-County Birth Certificate\$ 24.00State Search Fee\$ 14.00Delayed Birth Certificate\$ 20.00Amendment\$ 35.00Legitimation\$ 35.00
Out-of-County Birth Certificate\$ 24.00State Search Fee\$ 14.00Delayed Birth Certificate\$ 20.00Amendment\$ 35.00Legitimation\$ 35.00
State Search Fee\$14.00Delayed Birth Certificate\$20.00Amendment\$35.00Legitimation\$35.00
Delayed Birth Certificate\$20.00Amendment\$35.00Legitimation\$35.00
Amendment \$ 35.00 Legitimation \$ 35.00
Legitimation \$ 35.00
Marriage Licenses
-
Marriage License \$ 60.00
Marriage License Copy (Certified) \$ 10.00
Marriage License Copy (Uncertified) \$ 0.50
Delayed Marriage License \$ 20.00
Marriage License Correction \$ 10.00
Other Services
Notary Public \$ 10.00
Notarial Acts (Each - Signature) \$ 5.00
Comparing Copy for Certification \$ 5.00
Thank a Veteran Photo ID \$ -
Recording Military Discharge \$ -
Military Discharge Copy \$ -

